

Yashoda Shikshan Prasarak Mandal's

YASHODA TECHNICAL CAMPUS, SATARA

NH-4, Wadhe Phata, Satara. Tele Fax- 02162-271238/39/40

Website- www.yes.edu.in, Email-registrar_ytc@yes.edu.in

Approved by AICTE / PCI New Delhi, Govt. of Maharashtra (DTE, Mumbai)

Affiliated to DBATU Lonere & Shivaji University, Kolhapur/ MSBTE, Mumbai.

Institute Code – 6757

Prof. Dasharath Sagare Founder, President

Prof. Ajinkya Sagare Vice-President

Dr. Vivekkumar Redasani Director

1.1.1 - The Institution ensures effective curriculum delivery through a well-planned and documented process



Yashoda Shikshan Prasarak Mandal's YASHODA TECHNICAL CAMPUS, SATARA Faculty of MCA AY 2022-23

COURSE FILE

Name of Faculty: Dr. Sunita Jadhav

Academic Year: 2022-23

Class: MCA-I

Department: MCA

Semesters:

Subject Name: IP

Index

Sr. No.	Title
1	Institute Vision and Mission
2	Departmental Vision and Mission
3	Programme Objectives (PO) and Program Specific Objectives (PSO)
4	Academic calendar: Institute
5	Academic Calendar: Department
6	Class time table
7	Individual Time Table
8	Syllabus
9	Course Outcome (CO) and Program Outcomes (PO)
10	Teaching Plan
11	Practical Plan / Tutorial Plan
12	Assignments (if any)
13	Student List
14	Theory Attendance
15	Practical Attendance
16	Record of Submission (Practical/Assignments/Tutorial)
17	Mid-term Question Papers, Model Answer Sheets, Sample Answer Sheets
18	Mid-term Attendance and Result Analysis
19	Lecture notes
20	Question bank
21	Record of Term Work
22	University Question Paper
23	Lecture PPT (Soft copy)
24	Content Beyond syllabus (If applicable)
25	Result Analysis

Teaching Workload

S. No.	Class	Subject	T-	P	Total
1	MCAI	Introduction to Programming	4	4	08
2	MCAI	Bridge Course	01	•	01
3	MCA I	GFM		2	2
4	MCA II	Mega Project		2	2
5	MCA II	Aptitude Test		2	2
		Total Load	05	10	15 Hrs

Additional Responsibilities Given

No.	Head of the Committee	Designation	Responsibilities
1	Head of Department	HOD	Managing all Administrative work of the department including teaching load and all other departmental activities
2	Admission Co-ordinator		All responsibility of admission co-ordination, Campaigning planning and execution
3	Statutory committees		Design statutory committees, agenda, Minutes of meetings of statutory committees(10 registers)
4	NBA Co-ordinator		Preparation and Submission of Pre-Qualifier, Self- Assessment Report (SAR), Keeping or maintaining all record/Files ready for NAAC/ NBA Process.
5	FC Co-ordinator		Confirmation and verification of uploaded documents as per requirement and handling throughout FC as well as overall doubts and queries in FC.







YASHODA TECHNICAL CAMPUS, SATARA, NAAC- B+

NH-4, Wadhe Phata, Satara. Tele Fax- 02162-271238/39/40 Website- www.yes.edu.in,mcahod_ytc@yes.edu.in

Approved by AICTE, DTE, Mumbai, Affiliated to DBATU Lonere, SUK/ MSBTE,

Faculty of MCA

Program Educational Objectives (PEO's)

PEO I	Technical Expertise	Implement fundamental domain knowledge of core courses for developing effective computing solutions by incorporating creativity and logicalreasoning.
PEO II	Successful Career	Deliver professional services with updated technologies in Computer application based Career.
PEO III	Interdisciplinary and Life Long Learning	Develop leadership skills and incorporate ethics, team work with effective communication & timemanagement in the profession. Undergo higher studies, certifications and technology research as per market needs.

Program Outcomes: PO's

PO's.

- **PO1. Computational Knowledge:** Understand and apply mathematical foundation, computing and domain knowledge for the conceptualization of computing models from defined problems.
- PO2. Problem Analysis: Ability to identify, critically analyze and formulate complex computing problems using fundamentals of computer science and application domains.
- PO3. Design / Development of Solutions: Ability to transform complex business scenarios and contemporary issues into problems, investigate, understand and propose integrated solutions using emerging technologies
- PO4. Conduct Investigations of Complex Computing Problems: Ability to devise and conduct experiments, interpret data and provide well informed conclusions.
- PO5. Modern Tool Usage: Ability to select modern computing tools, skills and techniques necessary for innovative software solutions
- PO6. Professional Ethics: Ability to apply and commit professional ethics and cyber regulations in a global economic environment.
- PO7. Life-long Learning: Recognize the need for and develop the ability to engage in continuous learning as a Computing professional.

POS. Project Management and Finance. About to order tand, management and computing principles with computing knowledge to addrage projects on multidisciplinary environments.

PO9. Communication Efficacy: Communicate effectively with the computing community as presentations.

YASHODA TECHNICAL CAMPUS, SATARA, NAAC- B+



NH-4, Wadhe Phata, Satara. Tele Fax- 02162-271238/39/40 Website- www.yes.edu.in,mcahod_vtc@yes.edu.in

Approved by AICTE, DTE, Murnbai, Affiliated to DBATU Lonere, SUK/ MSBTE,

Faculty of MCA

PO10. Societal & Environmental Concern: Ability to recognize economical, environmental, social, health, legal, ethical issues involved in the use of computer technology and other consequential responsibilities relevant to professional practice.

PO11. Individual & Team Work: Ability to work as a member or leader in diverse teams in multidisciplinary environment.

PO12. Innovation and Entrepreneurship: Identify opportunities, entrepreneurship vision and use of innovative ideas to create value and wealth for the betterment of the individual and society.

Program Specific Outcomes: PSOs

PSO 1. Ability to pursue careers in IT industry/ consultancy/ research and development, teaching and allied areas related to computer applications.

PSO 2. Comprehend, explore and build up computer programs in the areas allied to Algorithms, System Software, Multimedia, Web Design and Big Data Analytics for efficient design of computer-based systems of varying complexity.

Course Outcomes (COs): On completion of the course, student will be able to:-

CO1	Explain and Apply the Object Oriented Concepts for Solving Real Problem.
CO2	Create Debug and Run Simple Java Programs using the Java SDK Environment.
CO3	Develop the Small Applications using networking and Multithreading.
CO4	Apply Events Management and Layout Managers Using AWT, Swing for
	Developing the Software for Various Problems.







A++ Accredited by NAAC (2021) with CGPA 3.52

SHIVAJI UNIVERSITY, KOLHAPUR 416 004. MAHARASHTRA Affiliation T-1 Section (0231) 2609089, 2609136 & 2609146 शिवाजी विद्यापीठ, कोल्हापूर - ४१६ ००४, महाराष्ट्र

(संलग्नता टी-१ विभाग -२६०९०८९,२६०९१३६ व २६०९१४६)

Website: www.unishivaji.ac.in E-mail. affiliationtl@unishivaji.ac.in

शिवाजी विद्यापीठ/संलग्नता टी.१/ प्रशांत/ ५८.६५

दिनांक :

17 JUN 2022

परिपत्रक

शैक्षणिक वर्ष २०२२- २०२३ या करिता खालील विद्याशाखांच्या पदवी तसेच पदव्युत्तर वर्षाच्या सन्नारंभ व

सत्रसमाप्ती तारखा पुढील प्रमाणे राहतील.	CINE.	सत्र	हितीय सत्र		
विद्याशास्त्र	सत्रारंभ	सत्रसमाध्वी	शत्रारंभ	सत्रसमाप्ती	
	01/00/2022	15/12/2022	02/01/2023	17/06/2023	
कला, वाणिज्य, विद्यान, सामाजिकशास्त्रे, (पदवी अभ्यासकम) पर्वत्यसर अभ्यासकम (विद्यापीत व महाविद्यालवीन)	01/08/2022	15/12/2022	02/01/2023	03/07/2023	
कला व समितकसा (बीआय डी. व बी डेस. पदवी अभ्यासक्रम)	01/08/2022	15/12/2022	02/01/2023	17/06/2023	
गणिज्यः व व्यवस्थापन (बी.वी.ए., बी.सी.ए., घदवी अभ्यासकन)	01/08/2022	15/12/2022	02/01/2023	17/06/2023	
समाजकार्य (पदवी अञ्चासक्रम)	01/08/2022	15/12/2022	02/01/2023	17/06/2023	
समाजकार्य (पदव्यूत्तर अभ्यासळम)	01/08/2022	15/12/2022	02/01/2023	03/07/202	
शिक्षणशास्त्र (पदवी अभ्यासक्रम)विदतीय, तृतीय च चतुर्थ वर्षासाठी)	01/08/2022	15/12/2022	02/01/2023	17/06/2023	
शिक्षणशास्त्र (पदव्युत्तर विदतीय वर्ष अभ्यासक्रम)	01/08/2022	15/12/2022	02/01/2023	03/07/2023	
विधी (पदवी अन्यासक्रम) तृतीय व चतुर्थ व पाचव्या वर्षासाठी	01/08/2022	15/12/2022	02/01/2023	17/06/202	
विधी (पदय्युत्तर अभ्यासक्रम)	01/08/2022	15/12/2022	02/01/2023	03/07/2023	
अभिवांत्रिकी, टेक्सटाईल, बारतुशास्त्र, (पदवी अभ्यासक्रम) चतुर्च वर्षासाठी	01/08/2022	15/12/2022	02/01/2023	17/06/2023	
कार्मसी (पदवी अभ्यासक्रम) तृतीय व चतुर्य वर्षासाठी)	01/08/2022	15/12/2022	02/01/2023	17/06/2023	
आंतरविद्याशासीय आणि अभ्वास केंद्रातंगीत अभ्यासकम	01/08/2022	15/12/2022	02/01/2023	03/07/2022	

शैक्षणिक वर्ष २०२२-२०२३ या मधील विधी, वाणिज्य व व्यवस्थापन, अभियांत्रिकी व फार्मसी या विद्याशाखाच्या सत्रारंभ व सत्रसमाप्तीच्या तारखा खालील प्रमाणे राहतील.

विद्याशासा	प्रथम	सत्र	द्वितीय सत्र		
	समारंग	रात्रसमापी	सत्रारंभ	सञ्जसमाप्ती	
विधि विद्यासासा (व्यितीय वर्ष पदवी ३ व ५ वर्ष जम्यासकमः)	12/09/2022	14/1/2023	01/02/2023	25/07/2023	
वाणिक्यं व व्यवन्थापनं विद्याशास्त्रः (पदव्युत्तरं विदतीय वर्षे अभ्यासक्रमः एम.बी.ए , एम.सी.ए.)	17/08/2022	20/12/2022	02/01/2023	12/07/2023	
अभियोत्रिकी विद्याशास्त्र (पदवी विद्याश व तृतीय वर्ष)	17/08/2022	20/12/2022	02/01/2023	27/06/2023	
अभिवांत्रिकी विद्याशास्त्रा पदय्युतर दिस्तीय वर्ष अभ्यासक्रम)	10/10/2022	31/01/2023	06/02/2023	28/08/2023	
कार्मेली विद्याशाखा व्यितीय वर्ष पदवी)	17/08/2022	20/12/2022	02/01/2023	27/06/2023	
फार्मेरी विद्याशास्त्रा (पदव्युत्तर विदर्तीय वर्ष अभ्यासकम्)	10/10/2022	31/01/2023	05/02/2023	28/08/2023	

टिप- शैक्षणिक वर्ष २०२२-२०२३ या करिता विधी, वाणिज्य व व्यवस्थापन, अभियांत्रिकी व फार्मसी या अभ्याक्रमांच्या प्रथम वर्ष सन्नारंभ व सन्नसमाप्ती तारखा शासनाने जाहिर केल्यानंतर प्रवेश प्रक्रियेन्तार कळविण्यात येतील.

प्रभारी कुलसचिव

प्राचार्य/संचालक, सर्व संलग्न महाविद्यालये/ मान्यताप्राप्त शिक्षण संस्था.

२.विभागप्रमुख, सर्व अधिविभाग, शिवाजी विद्यापीठ, कोल्हापुर.

 विभागप्रमुख, सर्व प्रशासकीय विभाग, शिवाजी विद्यापीठ, कोल्हापूर, सवरचे परिपत्रक विद्यापीठाच्या संकेतस्थळावर www.unishiwaji.ac.in - Affiliation-Affiliation T-१ Circulars मध्ये उपलब्ध आहे.



Yashoda Technical Campus Satara

1

YSPM's YASHODA TECHNICAL CAMPUS, SATARA

Academic Calender for MCA- Sem 1,III (2022-23)

Wee	SPM	_	10	Acade	mie Ci	ilender	for N	ICA- Sem 1,111 (2022-20)
k	Month		1	T	days	,	1	Event
No.		Mon	Tue	Wed		Fri	Sat	Academic Calender,time table workload finalisation
<u> </u>		XX	XX	XX	XX	XX	XX	Statutory committies meetings, cultural committee meeting
2	-	XX	XX	XX	XX	XX	XX	20-HOD interaction with student, Purchase committeee
3	Aug	XX	XX	17	18	19	20	meeting, GFM meeting, Cultural meeting,
4	_	22	23	24	25	26	27	18 MCA II Commencement of class, 22 Staff welfare committee meeting, 27. Disaster mangement
5	1	29	30.	31				30 Attadance Display, Student Absent Calls Absent Student Report to Parents 31-Ganesh Chaturthi
6			20 20 MC	ALM STATE	1	2	3	2 Libraray committee meeting. Assignments, Statutory committee work, 5 Guest lecture
7	,	5	6	7	8	9	10	3 Training & placement comm. Meeting
8	Sept	12	13	14	15	16	17	10 Publicity committee, 12 staff meeting, 13Wall magazine committee meeting, Student Absent Calls
9		19	20	21	22	23	24	24-Alumini Association meeting
10		26	27	28	29	30		29 Advisory committee meeting,30 display of attendance, Student Absent Calls, Absent Student Report to Parents
14							1	1-MCA-I commencement, 1-Hostel & health care committee, Antiragging committee meeting
12		3	4	5	6	7	8	5-Dasara 6 programming workshop, Statutory committee work
13		10	11	12	13	14	15	15-Student Absent Calls
14	Oct	17	18	19	20	21	22	22-Hostel Health care committee meeting
15		24	25	26	27	28	29	24,25,26-Diwali
16		31						31 Display of attendace, Student Absent Calls, Absent Student Report to Parents
17			10	2	3	4	.5	1 to 7 MID TERM, 4 Antiragging committee meeting
18		7	8	9	10	11	12	8-Gurunanak Jayanti 9-guest Lecture, Statutory committee work
19	Nov	14	15	16	17	18	19	10 Student Absent Calls, 18 Anti sextual harrashment committee meeting, , Industrial visit meeting, 19 purent meeting
20	Z	21	22	23	24	25	26	26 Gymkhana Meeting,21-26 Result Display of MID TERM
21		28	29	30				30-Display of attendace, Student Absent Calls, Absent Student Report to Parents
22				ed coulphanes	1	2	3	1-IQAC meeting, staturory committees meeting
23		5	6	7	8	9	10	10 Student Absent Calls, 20 Grivence redressal cell
24	oe Oe	12	13	14	15	16	ACCURAGE SUBJUSTICAL PROPERTY.	12 to 17 TERM END EXAM
25		19	20					20 Term End & Attadance Display, Student Absent Calls, Absent Student Report to Parents, Result Display of TERM END, Take Student Feedback
st Mark	s & Attenda	ance displ		lic Holid	-	N STATE	Act	ivities
NE STORY	PAT TOTAL	THE REAL PROPERTY.	STREET, STREET	WANTED BY	明新	为此等国的	EN STEPLEMENT	游戏剧的种种地形的种类

^{1.} Monthly 2 GFM meeting will be conducted .

Term commencement Last Work for Day

16-Aug-22 20-De 22

Date:- 07/07/2022

As per shivaji University Notification

Yashoda Technical Campus
H. Usatara
YSPM s YASHOOA TENODAL CAMPUS SATARA

6

^{2.} Soft skill, Aptitude training will be arranged according to proper encountries.

^{3.} University Paper Solutic will be taken at the time

^{4.} Tentative Oral Exam will be in month of November

^{5.} Tentative Theory Exam will be in month of December 6 7 5 7



YSPM's Yashoda Technical Campus, Faculty of MCA, Satara.

Master Time Table Odd Semester (MCA I, MCA II) 2022-2023

Time Day	Class	10:00 AM To 11:00 AM	11:00 AM To 12:00 AM	12:00 AM To 01:00 PM	01:00 PM To 01:40 PM	01:40 PM To 02:40 PM	02:40 PM To 02:50 PM	02:50 PM To 03:50 PM	03:50 PM To 04:50 PM
Mon	MCAI	PM&OB SSJ	BC VVK	CAROS SVT		KM VVK	il sub	RDBM VVK IP(L	(F1) ab)
いた。	МСАП	CC SVI	DA PSG	JP SSJ	*	CS SSJ	7 * 1 X	ED PSG	MEGA Pr All Facult
A. a.	MCAI	RDBMS VVK	IP SPJ	CA&OS SVT		PM&OB SSJ	*	KM VVK	STAT
- d	MCA II	CC SVT	ED PSG	CS SSJ	L O	MEGA Pro All Faculty	* S	JP(L SSJ(S DA(L	ab)
121	MCAI	RDBMS VVK	<u>IP</u> SPJ	PM&OB SSJ	N	KM VVK	O	STAT XYZ	Library All Facult
Wed	MCA II	CS SSJ	ED PSG	CC SVT	G * *	MEGA Pro All Faculty	R T *	JP(La SSJ(S DA(La	b) 2) b)
Thu	MCAI	RDBMS VVK(IP(La SPJ(F	F2)	CA&OS SVT	R E- C	PM&OB SSJ	* *	PSG(S STAT XYZ	
Johnson	MCA II	SVI	JP SSJ	DA PSU	E S	MEGA Pro All Faculty	R E	Library All Faculty	CS SSJ
•	MCA 1	RDBMS VVK	IP SPJ	KM VVK	S *	Bridge Course All	C E S	Bridge Co All Facu	urse
	MCA II	DA P\$G	JP SSJ	ED PSG		MEGA Pro All Faculty	S	SPORT RTG	
	MCAI	RDBMS VVK	IP SPJ	CA&OS SVT	*	BC VVK	*		
ial	MCA II	DA PSG	JP SSJ	MOOC PSG Aptitude Test Ul Faculty		MOOC PSG Aptitude Test All Faculty		GFM All Facul	ty

Time Table In-Charge



HOD MCA
H. Q D.
YSOM YASHODA TECHNIS JOANNESS SATARA
FACULDITREMCA OR
Yashoda Technical Campus
Satara



YSPM's

Yashoda Technical Campus, Faculty of MCA, Satara.

Individual Time Table MCA I and MCA II Odd Semester

Faculty Name: Dr. Sunita Jadhav.

Time Day		10:00 AM To 11:00 AM	11:00 AM To 12:00 AM	Po	01:00 PM To_ 01:40 PM	To	02:40 PM To 02:50 PM	02:50 PM To 03:50 PM	03:50 PM To 04:50 PM
Mon	MCA 1				SEL LANGE			<u> </u>	
	MCA II							317(MEGA Pr
Tues	MCA1		IP SPJ						All Facult
	MCAII		313		L	MEGA Pro	* S		
Wed	MCAI		IP SPJ		O N	All Faculty	H		Library All Facult
	МСАП				G	MEGA Pro All Faculty	R T	1	
Thu	MCAI	IP(La SP)(F			* = -				
	MCA II				R+ E	MEGA Pro All Faculty		Library All Faculty	
Fri	MCA I		IP SPJ		C E S	Bridge Course All Faculty	R E C	Bridge Co All Facu	
	MCAII		IP		*	MEGA Pro All Faculty	E S	Anracu	ny
	MCAI		SPJ		44	5	S		
Sat	мса п		,	Aptitude Test All Faculty	*	Aptitude Lest All Faculty		GFM All Facu	lty

Time Table In-Charge



HOD MCA
HOD MC

MCA Part H Semester IV

Sr. No.	Course Course				Practica 1 hours	Credit	Universi	Internal continuo us	Tota
		Const		per week	per week	5 .	ty exam	assessme nt	
1	Core	CC401	Artificial Intelligence and Soft Computing	4		4	70	30	100
2	Core	CC402	Advance Java Programming	4 4		4	70	30	100
3	Core	CC403	Internet of Things	4		4	70	30	100
4	DSE	DSE404	1 Block Chain Technology 2. Mobile Applications 3. Web Application - Security 4. Web Mining	4	ē	4	70	30	100
5	AEC	AEC 405	Research Methodology	4		4	70	30	100
6	AEC	AEC 406	Personality Development	2		2		50	50
7	DSE	DSE407	Seminar	2		2		50	50
8	Core	CC408	Lab based on CC401		2	2	50	00	50
9	Core	CC49	Lab based on CC402		2	2	50		50
10	Core	CC410	Mini Project		4	4	80	20	100
			-	24	8	32	530	270	800

Credit Distribution Chart for MCA Program

Sr. No	To the latest of	Credits	Percentage of Credits
1	CC- Compulsory Courses	88	68
2	GE- General Electives	8	7
3	DSE- Domain Specific Electives	10	9
4 .	AEC- Ability Enhancement	22	17
	Total	128	100







11.Advance Accountancy:- M.C. Shukla & T.S. Grewal 12.Advance Accountancy:- S.C. Jain & K.L. Narang

20. Syllabus:

	M.C.A. Part-I Semester I	
	Paper CC101: Introduction to Programming	
Course	(Choice Based Credit System)	
Outcomes	Students of this course will be able to:	
o ottomics	Understand Basic Syntax of Python Programming	
	2. Demonstrate and implement concepts of object oriented met	hodology usir
	- Junite	
	Develop problem solving skills and their implementation through P Design Graphical year by a first problem.	ython
Marks:100	Total II. Committee in Python.	
Syllabus Co	Total Hours of Teaching: 60 University Exam: 70	Internal: 3
2 madus Co		
	Introduction to Programming :	
	Role of programming languages, Need to study programming	
	languages, Characteristics of Programming Languages, Programming	
	language paradigms: Imperative, Object Oriented, Functional, Logic,	
	Event Driven and Concurrent Programming. OVERVIEW Listens For Concurrent Programming.	
	OVERVIEW - History, Features and Applications, Installing and	
1	Running Python Program, Modes: interpreter, editor and IDE,-	
	Python Identifiers, Keywords, Indentation, Multi-Line Statements,	
Unit 1:	Quotation, Comments, Waiting for the User Input, Multiple Statements on a Single Line	15Periods
	VARIABLE TYPES - Assigning Values to Variables, Multiple	151 eriogs
	Assignment, Standard Data Types (Numbers, Strings, Lists, Tuples,	
	OPERATORS - Types of Operators Operators	
	- Accessing values in Strings I Industry Co.	
	Communication of the string Communication of	
1	Tiple Quotes, Unicode String, Built-in String Mathods by	
	empression and rattern Matching	
	DECISION MAKING - If, it-else, elif Statement, Nesting of If	
	statement, Using II-else as switch-case	
	LOOPS - While Loop, The Infinite Loop, For Loop, Iterating by	
	sequence index, Using else Statement with Loops Nested Loops	
	Break, Continue & Pass Statement.	
	LISTS - Python Lists, Accessing Values in Lists, Updating Lists,	
	Deleting List Elements, Basic List Operations, Indexing, Slicing, and Matrixes, Built-in List Functions and Methods.	
Unit 2:	TUPLES - Accessing Values in Tuples, Updating Tuples, Deleting	15 Periods
7	Tuple Elements, Basic Tuples Operations, Indexing, Slicing, and	13 reriogs
1	Matrixes , No Enclosing Delimiters : Built-in Tuple Functions,	
1.	Combining Lists and Tubles.	
S	Sets -Concept of Sets , creating, initializing and accessing the elements	
1.0	1 ,3cts Operation.	
I	DICTIONARY - Accessing Values in Dictionary, Updating Dictionary,	
_ I	Delete Dictionary Elements Alogardes of Dictionary Keys, Built-in	

Yashoda Technical Campus Satara

	Dictionary Functions and Mathods		
	FUNCTIONS - Defining and Calling a Function, Function		
3 4 34 14	Arguments, Keyword Arguments, Default Arguments, Variable Length		
	Arguments, Passing by Reference Versus Passing by Value, The		
1500 1100	Anonymous Functions, The return Statement, Returning multiple		
	values, Scope of Variables, Global vs Local variables	1 2 2 1	1
	MODULES - The import Statement, The from import and import *		
Unit 3:	Statement, Locating Module, Creating and importing user defined	15 Periods	
1	modules, dir() Function, The globals() and locals() Functions, The	15 Periods	١.
	reload() Function, Packages in Python, Creating and using packages.		
1	EXCEPTIONS- Introduction &, need of Exception, Handling an		
	Exception with try-except, The except Clause with No Exceptions &		
	with Multiple Exceptions, try-finally, try-except-else clause. User-		
-	Defined Exceptions		
	FILES I/O - Opening and Closing Files, The open Function, The file		1
	Object Attributes, The close() Method, Reading and Writing Files		
	the write() and writelines() Methods. The read(), readline() and		
	readines() Methods, Opening file in appending mode. File Positions		
	seek() function, Renaming and Deleting Files, rename()& remove()		
	Method, Directories in Python, mkdir(), chdir(), getcwd()&rmdir()		
	Methods, File and Directory Related Methods		
Unit 4:	CLASSES AND OBJECTS - Overview of OOP Terminology,		
Omt 4:	Creating Classes, Creating Instance Objects Accessing Attributes	15 Periods	
	Static member attributes & Built-In Class Attributes, Destroying		
	Objects (Garbage Collection, Class Inheritance, Multiple, Hierarchical		-
	and Multi-level inheritance, Overriding Methods, Overloading Operators, Data Hiding,		
	Multithreading, Database Access using python		
	GUI Programming using Tkinter' - using Label, Message Widget,		
	Buttons, Radiobuttons, Checkboxes, Entry Widgets, Canvas Widgets,		
	Sliders, Text Widget, Dialogs, Layout Management.		
	Reference Books:		
***************************************	R. NageswaraRao, "Core Python Programming", Dreamtech		
	2. Programming with python, A users Book, Michael Dawson, Capanage		
Art In	LAMINIE		
1941	3. Python Essential Reference, David Beazley, Third Edition 5. Python Bible		
	4. Practical Programming: An introduction to Computer Science Using		
2	Tython, second edition, Paul Gries, Jennifer Campaball January		
May 1	wiomojo, The Pragmatic Bookshell.		
	Python for Informatics: Exploring Information, Charles Severance		
100	o. John v Guttag, "Infroduction to Computation and Programme	3 3 1	
171.	Cong Python , Prentice Hall of India		
	Learning Python By Mark Lutz, O'Reilly Publication Python Learning Guide (BPB publications)		75
	yard country out (Dr D publications)		-





Teaching Plan

Academic Year: 2022-23

Subject: Introduction to Programming

Class: MCA-I (SEM-I)

Teacher Name: Prof. Dr. Sunita Jadhav

Reference Books

Code	Author/Publication	Title
A	R. NageswaraRao, , Dreamtech	Core Python Programming
В -	A users Book, Michael Dawson, Cengage Learning	Programming with python
С	David Beazley, Third Edition 5. Python Bible	Python Essential Reference
р •	second edition, Paul Gries, Jennifer Campbell, Jason Montojo, The Pragmatic Bookshelf	Practical Programming: An introduction to Computer Science Using Python
Е	Charles Severance	Python for Informatics: Exploring Information
F	John V'Guttag, Prentice Hall of India	Introduction to Computation and Programming Using Python

Lect No.	Unit Name	Subtopie Names	Planned date	Execution date	Ref. Book Code	Academic Co- ordinator Sign
1	_	Introduction to Programming: Role of programming languages, Need to study programming language, Characteristics of Programming Languages	22/11/22	22/11/22	,	
2		Programming language paradigms: Imperative, Object Oriented	23/11/22	23/11/22		
3		Functional, Logic, Event Driven and Concurrent Programming.	24/11/22	2411121		
4		History, Features and Applications	25/11/22	25/11/22		
5	Hade I	Installing and Running Python Program, Modes: interpreter, editor and IDE	26/11/22	26111122	A.D.	
6	Unit I	Python Identifiers, Keywords, Indentation, Multi-Line Statements, Quotation, Comments, Waiting for the User Input, Multiple Statements on a Single Line	29/11/22	29/11/22	A,D	#
7		Assigning Values to Variables, Multiple Assignment, Standard Data Types (Numbers, Strings, Lists, Tuples,	30/11/22	30/11/20		
8		Data Type Conversion and Casting	1/12/22	11122		
9		Precedence	2/12/22	1212121	\ _ (2
10		Accessing Values in Strings Updating Strings, Escape Characters, String Special Operators	6/12 <u>3</u> 2 ₆	50 S	DIREC shoda Tech	TOR nical Camp

11	String Formatting Operator, Triple Quotes, Unicode String, Built-in String Methods, Regular Expression and Pattern Matching	7/12/22	J1151.5T

Lect No.	Unit Name	Sub topic Names	Planned date	Execution date	Ref. Book Code	Academic Co- ordinator Sign
12	-	DECISION MAKING - If, if-else, elif Statement, Nesting of If statement), Using if-else as switch-case	9/12/22	9111222	•	
13		LOOPS - While Loop, The Infinite Loop, For Loop	10/12/22	10112122		
14		Iterating by Sequence Index, Using else Statement with Loops, Nested Loops	13/12/22	13112122		
15_		Break, Continue & Pass Statement	14/12/22	14112122		
16		LISTS - Python Lists, Accessing Values in Lists, Updating Lists, deleting List Elements, Basic List Operations, Indexing, Slicing	15/12/22	1511\$170-		
17	Unit-II	Matrixes, Built-in List Functions and Methods, TUPLES - Accessing Values in Tuples, Updating Tuples, Deleting Tuple Elements	16/12/22	18112121	B, D	
18		Basic Tuples Operations, Indexing, Slicing, and Matrixes	20/12/22	20112122		6
19		No Enclosing Delimiters:, Built-in Tuple Functions, Combining Lists and Tuples	21/12/22	21112122		13
20		Sets -Concept of Sets, creating, initializing and accessing the elements of ,Sets operation	23/12/22	23112/12		
21		DICTIONARY- Accessing Values in Dictionary, Updating Dictionary, Delete Dictionary Elements, Properties of Dictionary Keys, Built-in Dictionary Functions and Methods	24/12/22	20117-122		
22		FUNCTIONS - Defining and Calling a Function, Function Arguments, Keyword Arguments	10/01/23	10101123		
23	Unit III	Default Arguments, Variable Length Arguments, Passing by Reference versus Passing by Value	11/01/23	1101123		
24		The Anonymous Functions, The return Statement, Returning multiple values, Scope of Variables, Global vs Local variables	13/01/23	181-1123	B,F	
25		MODULES - The import Statement, The from import and import * Statement	14/01/23	14101123		
26		Locating Module, Creating tute importing user defined modules, dir(s) Function, The globals() and locals() Functions	01/25	CHNICA 1710 H 23 6757) 8	DIRE	
27		The reload() Function, Packages * Python, Creating and using packages	18/01/23	18012		nni¢al Cam tara

-	100000	Practice	28/02/23	28/2/23		1
		Make up classes	25/02/23	8/2/93		
42	UNIT	Canvas Widgets, Sliders, Text Widget, Dialogs, Layout Management	22/02/23	0212123		
41		GUI Programming using Tkinter— using Label, Message Widget, Buttons, Radio buttons, Checkboxes, Entry Widgets	21/02/23	21/02/2		
40		Multithreading, Database Access using python	17/02/23	17/2/23		
39		Overriding Methods, Overloading Operators, Data Hiding,	15/02/23	15/2/20		
38		Class Inheritance, Multiple, Hierarchical and Multi-level inheritance	14/02/23	14142		
37		static member attributes & Built-In Class_Attributes, Destroying Objects (Garbage Collection,	10/02/23	1012123		
36		CLASSES AND OBJECTS - Overview of OOP Terminology, Creating Classes, Creating Instance Objects, Accessing Attributes	08/02/23	812123	B,D,F	
35		Directories in Python, mkdir(), chdir(), getcwd()&rmdir() Methods, File and Directory Related Methods	07/02/23	7/2/2)		1
34		Renaming and Deleting Files, rename()& remove() Method	03/02/23	03/2/20		
33		The read(), readline() and readlines() Methods, Opening file in appending mode, File Positions, seek() function	1/02/23	110212		
32		The close() Method, Reading and Writing Files, The write() and writelines() Methods	31/01/23	3111/23		
31		FILES I/O – Opening and Closing Files, The open Function, The file Object Attributes	27/01/23	27/11/20		
0		try-finally, try-except-else clause, User- Defined Exceptions	25/01/23	25/11/20		
.9		The except Clause with No Exceptions & with Multiple Exceptions	24/01/23	2411/23		
8		exceptions—Introduction &, need of Exception, Handling an Exception with try-except,	20/01/23	211113		

Subject Incharge





DIRECTOR Yasto Designation of Campus H. O. Desatara



YASHODA TECHNICAL CAMPUS, SATARA, NAAC- B

NH-4, Wadhe Phata, Satara. Tele Fax- 02162-271238/39/40 Website- www.yes.edu.in,mcahod_ytc@yes.edu.in

Approved by AICTE, DTE, Mumbai, Affiliated to DBATU Lonere, SUK/ MSBTE,

Faculty of MCA

Practical Plan

Academic Year: 2022-23

Subject: Introduction to Programming (CC101)

Class: MCA-I (SEM-I)

Teacher Name: Prof. Dr. Sunita Jadhav

S. No	Title of experiment	Planned Date	Date of Execution
1,	Program to demonstrate basic data type & Operators in python	24/11/22	2411/22
2	Compute the GCD of two numbers.	28/11/22	28/11/22
3	Program to demonstrate Input through the keyboard using input () function.	01/12/22	1112/22
4	Write a Program for checking whether the given number is even number or not.	05/12/22	5112122
5	Accept the number from the user a) Find the square root of a number (Newton's method) b) To write a python program to find exponentiation (power of a Number	08/12/22	8/12/26
6	Write a program using a while loop that asks the user for a number, and prints a countdown from that number to zero.	12/12/22	12/12/22
7,	Write a python program to display prime Numbers up to 100.	15/12/22	15/12/22
8	Create a string named 'Satara' a) Find the Occurrences of 'a' in given string b) Check whether 'tara' is substring of given string or not c) Display the last character in the string d) Display first three characters in the	19/12/22	1911212
	e) Concatenate 'YSPM' with given String 'YSPM'		

TECHNICA C. SATARA

	f) Find the Length of the String		
	g) Display all sting in lower case		
	h) Display all sting in upper case		
	i) Display the index of 't'		
	j) Check whether the given string is ends		
	with r or not.		
	Write a program to accept the three		
	numbers from the user		
9	a) Calculate the absolute value of each	22/12/22	221/422
	number and add them		
	b) Display the result with float		
	representation		
	Create a list named 'machine' and assign		
	the list values as		
	400,850,600,210,99,23,56,777,428,657,210		
	Using list methods do the following		
	a) Remove 428 from the list		
	b) Get the index of 600		1011 10000
10	c) Insert 1414 in the list after 777	02/01/23 & 16/01/23	1611/1023
	d) Extend the list by adding [999,888]		
	e) Count the occurrences of 210		
	f) Sort the list		
	g) Reverse the list		
	h) Display the last four values		
	i) Remove the last value of list		
	Write a program to read a text file and		
11	display its contents	19/01/23	1911/23
	Create any tuple with different data types and		
	perform following on Tuple		
	a) add an item in a tuple		
	b) get the 4th element from Tuple		
	get the 4th element from last of a tuple find the occurrences of any repeated		
4.0	items	22.01.22	
12	e) check whether an element exists within	23/01/23 & 30/01/23	2-11/00
	a tuple		3011123
	f) remove an item from a tuple		
	g) get first 3 elements in tuple h) get any item by using Index		
	1) THIS UP SELECTION A TUBE		
	,		
	j) reverse a tuple		
	j) reverse a tuple Program to demonstrate dictionary in		,
13	j) reverse a tuple	2/02/23 & 06/02/23	612/23

GECHNICAL CATARA

SATARA

	new dictionary		
,	c) check if a given key already exists in a dictionary d) remove a key from a dictionary e) print a dictionary line by line		
14	Define two sets S and D with any values you want and do the following a)Add 'g' to the set S b)Display difference of the two sets c)Display the common values in set S and D d)Check whether set S is in set D e)Check whether D is superset of S f)Remove 'a' from set S g)Display the values that are in S and in D but not in both h)Take the union of two sets i)Remove all elements from set S	09/02/23 & 13/02/23	13/12/20
15	Build a basic GUI, take two buttons "up" and "down", write events such that clicking on up button number will increase and clicking on down button number will decrease.	16/02/23 & 20/02/23	20/2/25

Note: Other than list some extra practical's taken for practice purpose

Subject Incharge

TOTAL CAMPAGES .

HOD H. O. D. YSPM's YASHODA TECHNICAL CAMPUS, SATARA FACULTY OF MCA

SATARA SATARA



Yashoda Shikshan Prasarak Mandal's

YASHODA TECHNICAL CAMPUS, SATARA NAAC- B +

NH-4, Wadhe Phata, Satara. Tele Fax- 02162-271238/39/40

Website- www.yes.edu.in,mcahod_ytc@yes.edu.in

Approved by AICTE, DTE, Mumbai, Affiliated to DBATU Lonere, SUK/ MSBTE,

Assignments

Unit: I Introduction to Programming

- 1. Write characteristics of programming Language?
- 2. List out and explain the different data types in Python?
- 3. Describe Operators in Python.
- 4. Explain built in string methods in Python.

Unit: II Introduction to Programming

- 1. What is list? Explain accessing, adding and removing of elements from list with example.
- 2. Enlist any five dictionary methods with short description.
- Demonstrate how to add, delete and update elements, cheeking length in dictionary with illustrate python code.
- 4. List and explain Decision Control Statements and Iterative Statements in Python.
- 5. State flow break statement can be used in loops? Explain with an example.





Unit: III Functions Modules and Exceptions

- Write a python program using function to compute area of triangle, square, circle and rectangle.
- 2. Differentiate global variables and local variables
- 3. What are modules? How do you use them in your program
- What is lambda function? Explain it with proper syntax.
- 5. Describe exception handling with suitable example in Python.

Unit: IV Files I/O, Classes and Objects

- Differentiate between class variable and instance variable or what are the types of variables in class.
- 2. Explain the main features of Object Oriented Programming Language?
- What do you understand by term programming paradigm? Explain any three programming paradigm.
- 4. Explain Multithreading in Python with example.





	YSPM's Vashoda Technical Campus Pg. No. 1
	Name-Badgujar Hemant Mijay dass-man-1 Subject- IP Roll No-01
	Assignment No. 4
9.1	Differentiate between class pariable & instance pariable or what are the types of Variables class.
Ans.	Instance Mariable-
	It is basically a class remable without a static modifier and is usually should by all class instance arross different objects, thuse variable can have different values. They are tied to a particular object instance of the class, therefore, the contents of an instants variable are tolony independent of one object instance to where
A.	an-cole docs Tayes
	example - class Taxes
	int count;
	/ * * 1
	3
	class Variable -
	It is basically a stutic variable that can be
	declare anywhere attended lass level with static
	have only one France State Comples Store not
	tied to any Millium object Yashada Technical Campus Satara Satara

	the class.	
	erample- class T	ayes
	ε	
	Stal	ic intrount:
	/ *	* * /
	3	
	Instance Mariable	closs Morjable
1>	Maluris instance specific	defines a specific alle
	instance,	a class.
2)	should belo classes, Ins.	shored between class & its subclasses.
3)	The usually reverses memory for data that the class needs.	single changed value for all instance of class even if no instance object of the class exists.
4>	When an instance of state the class create 615	DIRECTOR Yashoda Technical Can

	It normally retains war lues as long as the object exists.	It normally retains waters until the program termi-
	every object has its own personnal copy of instance variable.	
7) It can be accessed di- accelly by colling varia- ble names inside the class.	ing with the class name
į	without using the state	Three variables and declar and using the keyword static
	to those variable thro-	changes that are need to these reareables through one object will reflect in another object.
	14	AMPLS **
		DIRECTOR Yashoda Technical Campus Satara

Explain the main features of object oxiented Programming language. Ans. object oxiented programming model that uses classes of object. It utilized to break down a software program into reusable (ode blue-prints called classes. that you may use to build specific instance of things object-oriented programming language include javascrift. Cit., Java & Python to nome a few. Top feathers of oaps- Inheritance- The attributes that you inhered from your farents are a simple illustration of inholt ance classes may inhere characteristics from the classes thanks to inheritance farent deasses in other woods, extend proporties of behaviour to child classes. Fousbillty is aided that inheritance for inheritance in javascrift. (anside the application polygan, which represents several shapes are are expected to make two distinct sorts of folygans.)	
Ans. object aniented programming model that uses classes of object. It ultired to break down a software program into reusable (ode blue prints called classes. that you may use to build specific instance of things object arented programming language include javascift. The feathers of oals. Top feathers of oals. The altributes that you inheelt from your forents are a simple illustration of inhelt ance classes may inhealt characteristics from other classes thanks to inheritance forent classes in other words, extend properties & behaviour to child classes. Peusbilling is another name for inheritance following is another name for inheritance in javascript. Consider the application following which represents several shapes we are expected.	
classes of object. It utilized to break clown a software program into reusable (ode blue-prints called classes. that you may use to build specific instance of things object-oriented programming language include javascist. Cit, java & Python to name a few. Top feathers of oaps. Inheritance. The altributes that you inhered from your forents are a simple illustration of inhered ance classes may inhere characteristics from other classes thanks to inheritance forent classes in other words, extend proporties & behaviour to child classes. Reusbilling is anow that name for inheritance fools tuping is anow that name for inheritance fools tuping is anow that name for inheritance fools tuping is anow that name for inheritance for javascript. Consider the application polygan, which represents several shapes we are expected	
a software program into reusable code blue prints called classes. That you may use to build specific instance of things object-oriented programming language include Javascript. Cit., Java & Python to name a from. Top feathers of oaps- Inheritance- The altributes that you inhered from your farents are a simple illustration of inhoit ance classes may inherit characteristics from other classes thanks to inheritance farent diasses in other words, extend profestics & behaviour to child classes. Peusbillty is aided the inheritance polar typing is anoctive mame for inheritance following, which represents several shapes we are expected.	object oriented programming model that so
Prints called classes. that you may use to build specific instance of throgs object-oriented programming language include javasculet. Cit, java & Python to name a saw. Top feathers of oaps. Inheritance. The altributes that you inherit from your forents are a simple illustration of inherit ance classes may inherit characteriesties from other classes thanks to inheritance forent classes in other words, extend properties & behaviour to child classes. Peusbillty is aided you inheritance from the properties & behaviour to child classes. Peusbillty is aided you inheritance from tuping is another name for inheritance from javascuipt. (anside the application polygon, which represents several shapes we are expected	classes of object. If utilized to break close
build specific instance of things object oriented programming language include Javascrift. Cit., java & Python to nome a few. Top feathers of oaps- Inheritance- The attributes that you inheret from your forents are a simple illustration of inherit ance classes may inherit characteriesties from other classes thanks to inheritance forent classes in other words, extend properties & behaviour to child classes. Reusbillty is aided the inheritance frolocitying is another name for inheritance in javascript. Consider the application folygon, which represents several shapes we are expected	a software program into reusable code blue
Programming language include javascrift, CIT, java & Python to nome a few. Top feathers of oaps- Inheritance- The altributes that you inherit from your forents are a simple illustration of inherit ance classes may inherit characteristics from other classes thanks to inheritance forent classes in other words, extend properties & behaviour to child classes. Reusbillty is aided via inheritance from tuping is anoctive via the name for inheritance from tuping is anoctive name for inheritance in javascript. Consider the application polygon, which represents several shapes we are expected.	
Top feathers of oaps - The attributes that you inhered from your forents are a simple illustration of inheld ance classes may inhered characteristics from other classes thanks to inheritance forent classes in other words, extend properties of behaviour to child classes. Peusbilling is another name for inheritance frolor typing is another name for inheritance in javascript. Consider the application polygon, which represents several shapes we are expected.	
Top feathers of eaps- Inheritance- The attributes that you inhered from your forents are a simple illustration of inherit ance classes may inhere characteriestics from other classes thanks to inheritance forent classes in other words, extend properties & behaviour to child classes. Reusbillty is aided via inheritance frolocityping is another name for inheritance for javascript. Consider the application polygon, which represents several shapes we are expected.	
Inheritance- The attributes that you inheret from your farents are a simple illustration of inherit ance classes may inherit characteristics from other classes thanks to inheritance farent deasses in other words, extend properties a behaviour to child classes. Reusbillty is aided yea inheritance froto tuping is anomitted and for inheritance froto tuping is anomitted the name for inheritance in javascript. Consider the application polygon, which represents several shapes we are expected	cit, java & Python to nom; a 1 mu.
Inheritance- The attributes that you inheret from your farents are a simple illustration of inherit ance classes may inherit characteristics from other classes thanks to inheritance farent deasses in other words, extend properties a behaviour to child classes. Reusbillty is aided yea inheritance froto tuping is anomitted and for inheritance froto tuping is anomitted the name for inheritance in javascript. Consider the application polygon, which represents several shapes we are expected	
The attributes that you inheret from your forents are a simple illustration of inheret ance classes may inheret characteristics from other classes thanks to inheretance forent classes in other words, extend properties a behaviour to child classes. Reusbillty is aided to inheritance from tuping is another name for inheritance from javascript. Consider the application polygon, which represents several shapes we are expected.	
forents are a simple illustration of inhold ance classes may inhalt characteristics from other classes thanks to inhaltence forent de asses in other words, extend proporties & behaviour to child classes. Reusbillty is aided to inhaltence froto-tuping is ano- ther name for inhaltence in javascript. consider the application polygon, which represents several shapes we are expected	
ance classes may inhalt characteristics from other classes thanks to inhaltance farent de asses in other words, extend proporties & behaviour to child classes. Reusbillly is aided via inhaltance frotor typing is anote ther name for inhaltance in javascript. consider the application polygon, which represents several shapes we are expected	,
other classes thanks to inhaltance farent deasses in other words, extend properties & behaviour to child classes. Reusbillly is aided you inhaltance froto typing is another name for inhaltance in javascript. Consider the application polygon, which represents several shapes we are expected	
asses in other words, extend proporties & behaviour to child classes. Reusbillty is dided Mia Inheritance Protoctuping is ano- ther name for inheritance in javascript. consider the application polygon, which represents several shapes we are expected	
behaviour to shild classes. Reushillty is dided Mia Inhaitance Protoc typing is ano- ther name for inhaitance in javascript. consider the application polygon, which represents several shapes we are expected	
ther name for inhartance in javascript. Consider the application polygon, which represents several shapes we are expected	
ther name for inhortance in javascript. consider the application polygon, which represents several shapes we are expected	
represents several shapes we are expected	aided Ma Inheritance trologing is anoth
represents several shapes we are expected	
to make 100 distinct soils of folygone	
Times	,
a Rectangle & a Triangle	a keclangle & a lalangle.
Company to this o	Constantino
Encapsulation-	
Encapsulation is the Process of enclosing all	colling to from all the process of enclosing all
critical informationary	Cilical information and object 4 only
world.	Terreding of the Colored
1 1 1 1 1 1 1 1 1 1 1 1 1 1 1 1 1 1 1 1	1/2/ 1/3/ 6/5/13/
Yashoda Technical Campus Satara	

	fig. code inside the class template defines
	attributes of beheliours.
	The data & methods are then enclosed
	in the object when it is created from the
	class. Inside a class, encopsulation control
	the underlying software code implementation
	and the internal data of the object for
	capsulation nessessilates designing certain
	field as private while others are made
0	Public.
	· methods & attributes only available from
	other methods in the same class make up
	the private intenal interface.
	· methods & attributes that are available
	from outside the class are known as the
	Public / external interface.
	Abstraction-
	Abstraction refers to the users interaction
1	with just a subset of an objects chara-
	dericatics & operations, to access a
	complicated item, Abstraction uses simplex
	high level techniques.
	· simple items are used to show complexity
and the second second	· keep complicated information hielden from
	the user.
	simple classes and usuals to indicate complex
	Ity in abstraction wings fortaling man grin
	sion of abstrations
	Yashoda Technical Campu
	SATARA Satara

	A Real-life Frample of Abstraction-
	Abstraction revicals just the most signi
	freant facts to the user while hiding the
	undulying intricacies.
	fig laben we ride a bike we only know
	how to ride it but not how it works.
	lete also have no idea how on the inside
	Polymorphism-
	Polymorphism refers to the correction of
	items that have similar behaviour.
	Eg object may overide common perent
	behavious with posticular child behaviour
	through inheritance method overiding 4
	method overiding are two ways that
	polymorphism enables the same method
	to perform Marious actions
	There are two lypes of Polymurphism-
	method overriding-
	method overiding is used to in runtime
	polymorphism. Ithen a chail class overides
	a forent classes method, the child class
	might offer an alternative implementation
	method overiding.
	method overlding is used to in compiled
	time polymorphism was though two methods
	or function gray whole them now the
	number of anglishment set gille 19757 & PIRECTOR hard
and the land	SATARA * Satara

h-na-	1 (44 IAI 2 Eddynodie 10 cm
	of parameters entered, you may obtain different result.
1.3)	lahot do you understand by team fragramming foradigm? Explain any three fragramming language.
Ans-	Paradigm (an also be termed as method to solve same problem or some task. Programming paradigm is an approach to Solve problem using same programming lan- guage or also we can say It is a method to solve the problem using table & techni- ques that are available to us following some approach. There are tols, for rugarans
	Ing language that are known but all them need to follow some stretgy when they are implemented of this method do long stretgy is foradigm. A fast from transeties of frogramming language three as lots of frondigms to fulfill each of exercise demand. They are discussed below.
	If is one of the oldest programming foradigm It feathers close relation to machine as- chitecture. It is based on von meumann architexture. It works by changing the program state through a changing the program state through a changing the state of the changing the state of the changing the Satara

	1 Of the Salastodia account to
	the goot. The Paradigm consist of Sarral Statement & after execution of all the result is stored.
	Advientages-
	1) Hery simple to implemented. 2) It contains loops, harriables etc.
	Disaduantage-
) complex pooblem cannot be solved. 2) less efficient & less productions
110	3) Parallel Programming is divided into three broad (atagonies.
	1) Procedural programming paradigma Paradigm emphasizes on Procedure in terms
	imperative approach. It has the ability to
	it was in use because of its reasobility.
	ii) object oriented programming -
	The program it written as a collection of
	unication. The smallest and basic entity is
	object & all Kind of congretation. is forly
	med on the object only more emphosis
	arnost all King of Incate Problem Colombian are lodgy in 3 cny s. 5 6757 DIRECTOR Yashoda Technical Campus
	SATARA Satara

	Advantages -
	· Data Security · Inhaitance · code reusability
	· flexible & abstraction is also fresent
	ii) Parallel Processing uffranch.
	Parallel Processing is the processing of
	Grand introduction by dividing them
	program introduction by dividing them
-	among multiple processors. A Parollel' Process
	ing system passes many mo. of Processor
-	with the objective of running them.
	2) Delloration Programming Paradign-
	It is divided as logic function patobase
	It computer science the declarative Program
-	Ing is a style of baiding Program that
	express logic of computation without talking
	about its control flow. It often consider
	program as theories of some logic. It may
	simplify writing parallel programs the follow
	is an what needs to be done rother
	how it should be done bashally emphasis
	on what code is actually doing. It just
	It has be produced. This is the only differ
	bett imposative à declarative programming
-	Poradigms.
	i) logic Programming oforous gens-
_	It can be turned Easin abstract model of swary
	Jation. It would Falor Fig 1 2 6757 byashoda Technical Campu
	SATARA * Satara

The Real Property lies and the least of the	
	Puzeles, series etc.
	In logic Programming we have a Knowledge
	base which we known before & along
	with the question of knowledge base which
	is given to machine, it Boduce arsult.
	In normal Programing languages such as
	concept of knowledge base not available but
	while using the concept of antificial intelli-
	gance machine learning we have some models
	like prereption model which is using the
	same mechnism.
	Same wicentism.
	Calian Paradian Paradiams
	Function programming forodigms-
	The functional pacquamming paradigms has its
	endent. The Key Principle of this foridigms
	is the execution of smiles of mathematical
	function the central model for the abstract?
	is the function which are meant for some
	specific computation of not the date stry-
	(Furt.
	natabase nata dairen Programming approach-
	The programming methodology is used on data
	& its movement Program statements are
	defined by data rather than hard loding
	heart of business matter system
	Provides the File (20 alish certific entry of 3 ate.
	QUETY & TECO. H. SVA DIRECTOR Yashoda Technical Campus
	SATARA * Satara

1	
4.	Explain mullithroding in Python with cram-
- 11	Plea
5-	Multithreading is defined as the ability
	of a Processod execute majorie
	are currently
-	In a simple, single - lorcally 11 15 9
	achieved using frequent switching between
-	threads. This is term as context switching
•	In context switching, the state of a
-	thread is soved & state of another thread
	is loaded whenever any interrupt lake
	Place Context switching take Place so
	frequently that all the threads afrear
-	to the running parallel.
	* Mulli threading in Pulhan
-	In Python the threading module frestides
	a very simple & intultive API for
•	spauning muttiple threads in a program
	let us consider a simple example using
-	a threading module.
	import threading
-	def Print (ube (num):
	Print ("(ub: 83) format (num * num * num)
	det Print squinupid
	Printe " gy = E 32 refined i no x hand
	if - nome DIRECTOR Yashoda Technical Campus
	Satara Satara

to threading Thread (target = Bint - square

args = (101))

to= threading Therad (target = Print = cube,

11.= stort() 12 = stort() 110 join()

Print (Donal")

t2 = join()

Square : 100 (ube = 1000



SATARA X

DIRECTOR da Technical Campus

Yashoda Technical Campus, Satara Faculty of MCA

MCA-I SEM-I (2022-23) Roll No. List

Roll No.	Student Name	Roll No.	Student Name
1	BADGUJAR HEMANT VIJAY	35	KOTHAMBIRE SHRUTI SANJAY
2	BHANAGE SIDDHARTH MAHESH	36	KSHIRSAGAR OMKAR RAJESH
3	BHINGARDEVE ABHIJEET LALASO	37	KULKARNI RADHA RANJEET
4	BHISE SWATI TATYABA	- 38	LAHUTE SAKSHI VIJAY
5	BHONGALE SANKET DATTATRAYA	39	LAWAND TANUJA VYANKAT
6	BHOSALE AISHWARYA VIKRAM	40	MAHADIK SUMIT SANTOSH
7	BOBADE NIVEDITA SHITALKUMAR	41	MANE GANESH VISHVANATH
8	BODAKE PRANITA SURESH	42	MANE PRADNYA PRADIP
9	BUJAWADEKAR PARTH PANDURANG	43	MANE RAJVARDHINI RAJU
10	CHAVAN KUNAL SADASHIV	44	MANE ROHIT VILAS
11 '	CHAVAN NIRANJAN MARUTI	45	MANE SNEHAL SANJAY
12	CHAVAN RUTUJA ARVIND	46	MORE NAMRATA ARUN
13	CHAVAN SHIVPRASAD ABASO	47	NALAWADE AKSHATA ANNASO
14	CHOUGULE SOURABH UMESH	48	NANAWARE JANHAVI PRASHANT
15	DEOKAR GANESH RAJENDRA	19	NEVASE AKASH DASHARATH
16	DESHMUKH NEHA SANTOSH	50	NIKAM SEJAL VIKAS
17	DHAGE SAYALI VIJAY	51	NIKAM SHUBHANKAR MACHCHHINDRANATH
18	DUDHANE KALYANI BHALCHANDRA	52	PANDIT ABHISHEK RAJESH
19	GAIKWAD ABHISHEK KALYAN	53	PARDESHI PRIYANKA GOPAL
20	GAIKWAD PRATIKSHA DILIP	54	PAWAR ABHUEET NANASO
21	JADHAV AISHWARYA SANJAY	55	PAWAR AKSHAY LAXMAN
22	JADHAV HARSHADA DADASO	56	PAWAR PRATIKSHA ANIL
23 .	JADHAV NISHA UTTAM	57	PAWAR RAJESHWARI HANMANT
24	JADHAV SHIVANI PRAKASH	58	PRAJAPATI DHIRAJ ARVIND
25	JADHAV SHREYA BHALCHANDRA	59	PUJARI AKASH VIDYADHAR
26	JADHAV SOURABH MADHUKAR	_60	SAKUNDE AARTI SANJAY
27	KADAM ANIKET SURYAKANT	61	SAKUNDE SAKSHI SHIVAJI
28	KADAM JAYDIP DADASO	62	SAPKAL ROHAN TRIMBAK
29	KADAM OMKAR PRAKASH	- 63	SHAIKH ALTAMASH ALTAF
30	KADAM PRITI ASHOK	64	SHEKHAR SWAPNIL DILIP
31	KAMBLE POURNIMA NIVAS	65	SHELAR RUTUJA BABASO
32	KAMBLE TEJAS TANAJI	66	SHINDE PRATHMESH KAILAS
33	KHARAT ATHARV BIPIN KHULE SHREYAS NANASO	67	SHINDE SHIVATEJ KIRAN
34	KHULE SHREYAS NANASO	68	WAIDANDE PRAFULL RAJESH

Yashoda Technical Salaya. Faculty of MCA Theory Attendance

	Class: MCA J						,,,,		ten.			S	EM	:	7										
Roll No		No.	- 22/1/22	w28/11/22	3	+25fH12	5	P 25/14/22	-	m 29 / 4 122	030Hh2	E \$442422	5 = 217422	5 56 M2 M2	5 = 717pm2	+ 10/12/22	54012/12.	- 5 13 12122	14117112 C	- 15/12/2L	- 5461 1219L	JC45112426	2 21110122	- 12 R3/12/22	72/11/2 P
1	Badgujar Hemant Vijay		P	P	P		P	-	P	P.	P	·	P	Ľ	P	1		P	P	P		P	1.	-	F
2	Bhanage Siddharth Mahesh		P		P		P		r		1		1	-	1	-		1	1	1		-			П
4	Bhingardeve Abhijeet Lalaso		P	P	-	-	Р	-	P	_	P	-	P	P		1>	P		P		r		P	P	
5	Bhise Swati Tatyaba•		P		P	-	P	-	P		P	P	P	-	r	P		P	P	P	P	r	5		
6	Bhongale Sanket Dattatraya		P	P	0			r		P	P	P	÷	P	r	P	12	P	r	-		P	p		
7	Bhosale Aishwarya Vikram Bobade Nivedita Shitalkumar		P	P	-	e		P		1															
8	Bodake Pranita Suresh		P	P		1		'											_	_					
9	Bujawadekar Parth Pandurang		P		0	F		P	P		P	P	P	P	P	P	P			P	P		1	P	
10	Chavan Kunal Sadashiv		P	_	P			·.	P	P	_	_													
11			P		1	H		po	P	P		,	P	12		P	þ		P	P		P	P	P	P
	Chavan Niranjan Maruti		Ч	P	_	-	-	P	P	P			1	-	P	P	P	P	F	15	P		P	P	f.
-	Chavan Rutuja Arvind	-	-	Ľ,	-		_	\perp	-	-	-	·			P	C	'	P	1	<u> </u>	P	p		6	7
13	Chavan Shivprasad Abaso		•	٠		P		L	P	P	P	_		_	1	Ľ	`	P	P	-	10	P	P	. '	P
14	Chougule Sourabh Umesh		•		_		P	P	P	P	1	P	P	P			`		1	P	P	r	1	-	1
15	Deokar Ganesh Rajendra		P										•	٠	T.			1	<u>'</u>		1			_	\vdash
16	Deshmukh Neha Santosh		P	P	9		P	P	P	P	P	1	P			Ш,		P	P	P	P	٢		r	
17	Dhage Sayali Vijay													٠.	P				Î	1	•	1			
18	Dudhane Kalyani Bhalchandra		P				P	P	P		P		P		P		P	P			P	P	P		
19	Gaikwad Abhishek Kalyan		٢																						
20	Gaikwad Pratiksha Dilip		٠				9	ρ	P		P		1	P	P	6	P	6	P	P	p	P	P	P	
21	Jadhav Aishwarya Sanjay		P											-	-										
22	Jadhay Harshada Dadaso			r	P		P	P		P	P	P	45	10	P										\Box
23	Jadhav Nisha Uttam			<u> </u>	Ė		•			·				'											
24	Jadhav Shiyani Prakash		P				r	0	P	r	0			p	P	+		p	P	P	P	Þ	P		\dashv
25	Jadhav Shreya Bhalchandra		P				,		i i	-	•			-		-		-	-	-	-	-	1		\neg
26	Jadhay Sourabh Madhukar		P	_	-	P	P	P	P	P	P	P	-	P	P	P	93	P	P	P	p	P	f		\dashv
1			P	_		Н	,		1	1	1				,	-	-	-	J	F	P	Г	1	1	_
20	Kadam Aniket Suryakant)	-	۵	100	-		_	0	_	_	15		_	-		_					_	_	-1
28	Kadam Jaydip Dadaso		P	_	1	٢	P	P	1	6	P	9	P	P	1	P	P		٠		P	P	P	P	P
29	Kadam Omkar Prakash		P	_	,		P	ľ	P	P	P	P		•		P	P	P				P	P	-	_
30	Kadam Priti Ashok		1	P	P	P	P				P	P			P	f	P	-	٠	P			P	P	
31	Kamble Pournima Nivas		•	_	_	Н	_			_	_														
32	Kamble Tejas Tanaji			ľ	P		P	P	_	P	P	P	P	•		P	r	Ρ.	6	P	P	P	r	P	P
33	Kharat Athary Bipin		P	P				P	P	P	P	P	P		•		P	P	,	P	P	P	P	P	
34	Khule Shreyas Nanaso		Н	1	-	Н		ſ	-	-	-														_
35	Kothambire Shruti Sanjay		6	-	8	P	P		P	1	1		P	P	P	P				P	P	P	P	P	1
36	Kshirsagar Omkar Rajesh Kulkarni Radha Ranjeet		1		1	Г	1	6	6	-	12	-	P	7	13	P			9	-	P	P	6	L	P
37	Lahute Sakshi Vijay		-	÷	P	P	-	1	1	P	1	1	-	J	I					P			P		-
38	Lawand Tanuja Vyankat		,	-	H	1		R	P	11	P	P		P		12	P	P	P	10	ſ	10	- 5	P	Î
40	Mahadik Sumit Santosh		p	P	P	Ť	0	0	1	1	1	15	-	1	12	1	P	Ľ	P	6			1	7	P
-	Topic Covered 5	Mas	A STACES OF THE THE	paschajstic of fra	op & Porachym -	istory & applu	water of Pathon	Han Identifiers	andord data type	10747 Concession	pet of operators	a pessavene	Calan Action Ser	NIC SES	age to the notine	cot spection	sples Poposations	Jeing I Indexing	_	IR	E History J	アってを	Ged drg unens	langened function	she + love von
	S. S	5	ž	Ū	O	1	È.	12	100	18	13	C	B	TARA	18	1	10	PIT	193	15	elet ata	Eg a	3	4	뱐

Yashoda Technical Campus, Satara Faculty of MCA Theory Attendance Subject: Introduction to programming Year: 20.22 23 5041473 F241473 Jul 10012 142/22 80 H 84 26 Total no of Lec Attend E 2711123 241212 % of Attend 9 P P P . P P P T P r ť PTPPP D 7 7 f P P 9 P P P PPP PPPPP 1 PP PPPPPP PIF 1 r r ř PIT PPT P P r P P T PP f P P P ٢ 1 P P P P PP P r P P 1 P P P P r 1 P 13 P P P P P P P P P 1 ſ P P P ſ P P 9 PP f 15 * P P 99979 P r f 7 7 P 9 PP P 7 P P P P PP 1 P P P P ſ 5 P . P P

P

P

Charles by referred the continual statement in t

PP

P

)

PP

ashoda technical Campus

270/2/4	25	5212 8123	2 14 14 24	E 14/43	\$ 18/3123	20 20 317 E	224 13 123	2271173	2011/203	F217176 34	50 CT 2 P3	70 100 100 36	2 7/62/23	82123	E \$012123	5 11 212	41	42	43	44	45	46	47	48	49	50	51	52	Total No	5		Attended	No of	3
	P	r		ľ		P			P							ŗ																		
-	r			P	_	P		Γ		r	L ₃		P		f	Ŧ																		
	ŕ			r	P	ŗ	_		P							-															_			
	P	•		-	P				t		ſ		+"		t	+												F	F					
1					r	P				0		r	1		f	F										F	F		F		_			
+	•			<u>}</u>	10			P	P	P	1		r		ſ	1											F		F					
	P			P	P			P			7		ſ		F	7												İ	ļ					
		1			P			P	f		ſ		i	1.	-	5	-		H															
		P			P	F		P			ſ			,	5		F								_		\vdash	-	+			_		
	_	r		P		F		P			1	ſ		r	1	î									F	F			F					
	?	P			f						5		i		î	ę									-			t						
	P	†	-	P	P			ſ		î		ſ		ſ	í	*												L						
	f				P	-	-	1		ſ		5	1		r	P	-	\vdash	-	-	-	-	-	-			-		+					
	2		F	P		F	F	î	_	1		5	t	-	r	P		-								-	-		-					
	1			1	f		F	r		r	C	Ľ	5	c	r	1	+	F	ļ	F	F			F	F	F		-	F					
	£	1			r		1	5		Ľ,	1	-4	+	1	,	-													+					
	Adaduction topes	characteristic of 1976	19m	widely of Fig	2ther	dentition	Lendan Patra Min	Puthen death and	Octo take courses	Mes of chereter	Escale Squerus	Secretary melange		& Confine	Popumation	San San Charles	morena																	
	chen.	enthe	Crack	a F		des	1	olen	5	. Pep	- Kg	Some Co				-	-			Di edimona														
	back	3	6CF3	かれた	Dry talling	Pythen	0000	then	7	100	3	11210	600	Brace K	1101	1 0-	00000	000	504	(4)	3													

Subject Incharge





Roll No	Student Name Q	10	~ 02/11/20	JC111170	495111120	w26/11/22	9 25/11/2p	20/11/800	20111100	0 30111/22	01/11/10	autolta =	25/12/12	54112122	7 9112/20	5 40 1/2/2/2	5 13 12 Pe	124cl 151 17	18		26/21/00/20	2012/12/22	22 2
41	Mane Ganesh Vishvanath		+	+																			
42	Mane Pradnya Pradip	1	+	P	\vdash	P	-	-	P	P		P		10	10		P	c ₄		p		5	+
43	Mane Rajvardhini Raju		+	+	\vdash	+	-		1	-4		1		-	-		-	1		1		-	
44	Mane Rohit Vilas	P	P	1	1	P	P			-	P	P		10	P		P		P	P		P	ľ
45	Mane Snehal Sanjay		+	++	1	+	1			\neg	-+	1		1	-		,		1	1		-	+
46	More Namrata Arun	P	P	+	-	P			12	-		P	-	-	p	\dashv		P		P			
47	Nalawade Akshata Annaso	1	+	+		\vdash	-		-	-	-	4	-	\dashv	1	+	\neg	-		1		P	-
48	Nanaware Janhavi Prashant	-	-	-					P	-	\dashv	$\overline{}$	-	-	-	44	-	-			-	/_	+-
49	Nevase Akash Dasharath	-	P			P	_	_	<i>P</i>	\dashv	\dashv	P	_	r	-	1	_	-	P		12	f	1
50			-						_	_		1	_		_	4	_	_					
	Nikam Sejal Vikas Nikam Shubhankar	P	L	P			P		P			P		7			P		P		2		
51	Machichlundranath	10		P		P			6				17	1	F			10		0		P	
52-	Pandit Abhishek Rajesh	P	-	-	þ	,	-	P	4	+	p	+	7	+	-1	+	8	+	-	P	-	\rightarrow	+
53	Pardeshi Priyanka Gopal	+			П		-	1	-	-	1	+	4	+	+	-	-	-	-	7	\rightarrow	P	+
54	Pawar Abhijeet Nanaso	P	-	-		_			_	-	-	-	+	40	+	+	+	-	-	\dashv	+	+	+-
55	Pawar Akshay Laxman	-		P	-	r	5	-	P	-	2	_	4	12	\perp	4	P	_	P	4	1	f	5
56	Pawar Pratiksha Anil	-	-		_	-		1	_	1	\perp		\perp	\perp		1							
57	Pawar Rajeshwari Hanmant	r	r		P	_	P	P		f	2	+	2)	Þ		2		P		P	
58		_			_																		
-	Prajapati Dhiraj Arvind	P		P			P		1	>		F			P		Ħ		Ŧ	5	P		1
59	Pujari Akash Vidyadhar								T					7		\top	1		1	+	1	+	11
60	Sakunde Aarti Sanjay	1			P		P		10	F	0		10	>		5	6	5	1.	p	5 9	>	7
61	Sakunde Sakshi Shivaji								\top	7			+		+	+	+-	+	-	,	41	+	1
62	Sapkal Rohan Trimbak		P				1.			P		P	,		+	P	+	+	+	+	1	+	P
63	Shaikh Altamash Altaf	1		P			P			T		1		P		1		+	F	,	+	+	+
	Shekhar Swapnil Dilip	P	_	_						P		r		1		+	+	1-	+	+	+	+	P
	Shelar Rutuja Babaso Shinde Prathmesh Kailas	1	-	1	-	1	P	f						P		+	>	1 3	>	11	5	+	3
	Shinde Shivatej Kiran	P	-	P	_	\perp		1	1	\perp		r				1		1		+	+	+	4
_	Waidande Prafull Rajesh	P	\rightarrow	-	-		2	+	I.F		1.1	2				P		19		+	9	1	P
	Topic Covered	Los	3 .	who down sha	Tratalling Puter	of the dark Con		the amount	200	3age Jequense	Cecson making	2900	Beak Cerhan	Whol operators	ples Poposation	Vicing inchasing	Relimetors	et, dichonory	unchions	cloud Arzunes A	Anonymous funt	May appoint	





	Python assignment marks								
ollNo					Rolli			11	
	11,	A ₂	A3	A4		A	IA	2 A3	A4
1	9	9	9	9	31	9	8	9	9
2 3 4 5	10	9	g	9	32				
3	9	10	9	10	33	9	8	8	
4	8	8	8	9	34		9	8	
5					35			8	
6	8	9	8	9	36				
7	9	10	9	9	37				
8	8	8	9	9	38	9	7	8	9
9	9	8	9	9	39		9	9	9
16	9	9	8	8	40		•		
11.		9		9	41	9	9	9	9
12			9	9	42	8	8'	8	8
13					43	9	9	9	9
14					44	10	9	9	8
15					45	9	9	8	9
16	10	9	9	8	46	8	9	8	9
17					47	9	9	8	9
18	8	8	9	9	48				
19					49	8	8	8	8
10	10	8	9	9	50	9	9	9	9
21	10	9	8	9	51				8
22					52	10	9	9	9
23					53	10	9	8	9
24					54	8	8	8	8
25	8	8	8	8	55	9	8	8	8
26					56	9	9	9	9
27	10	8	8	9	AMPLE	8	7	9	8
28				#0/	10			8	9
29	9	9	9	SE	5 59	9 Acquechi	lica		09/
30	9	7	8	9 8	35	6 67	10 1	9	RECTOR
						13	1,5	Yashoda 7	Technical Campus Satara
						SATA	RA		Jatara

Poll No	. Ai	A2	' Аз	A4 1		
61	9	9	8	9		
62						
63	8	9	9	9		
64						
65			8	9		
66	8	8	9	9		
67						
68						
`						
				AMPLY		
			12	1 -1		
			(E)	2 3		
			Tagres	3		
				in the same of the		
					_	
				& TECHNICAL	(202)	
				6757	DIRECTOR Yashoda Technical Car	mnus
				SATARA	Satara	приа



Yashoda technical Campus, Satara

Faculty of MCA Department of MCA

Subject:Organizational Behavior

Subject Code:BM41

0

	Academic Year:2019-20					. 3
	Course Exit Survey					\$ 7
A. Stude	nt Information					1
Name:		Email ID:				Eren .
Class:		Contact No	0:			d + 3
B. Educa	tions Experience					77
Please ar	nswer the following questions that best describes ye	our experie	nces a	s a		
student a	t Master of Computer Application Department YTC	Satara.				ξ
Sr. No.	Statement	со	Strongly Agree (5)	Agree (3)	Neutral (1)	4 9 . 9 . 9 . 9 . 9 . 9
1	I can Understand Group behavior , team building	BM41.1				1 63 7
2	I can Understand Organizational culture ,Change and Development	BM41.2				7 0 3
3	I am able to Understand the knowledge of teamwork in project.	BM41.3				0
4	I can Understand the mechanism of group structure.	BM41.4				
Please gi	ve your specific comment/sugessions if any:		Sign			
	S S S S S S S S S S S S S S S S S S S	6757	Yas	E shoda		ECTOR hnical Campus tara



YASHODA TECHNICAL CAMPUS, SATARA, NAAC-B+

NH-4, Wadhe Phata, Satara Tele Fax- 02162-271238/39/40 Website- www.yes.edu.in.mcahod_ytc@yes.edu.in

Approved by AICTE, DTE, Mumbai, Affiliated to DBATU Lonere, SUK/ MSBTE,

Faculty of MCA

Introduction to Programming [CC101]

Question Bank

Unit -IV Object Oriented Programming

Sr.NO	Question	Marks				
1	What is class method? Give proper syntax for explanation	5				
2	Explain the concept of public and private members using proper python program	5				
3	List and explain concepts of OOP	5				
4	Write a class that displays students information					
5	write about monolithic programming					
6	Differentiate structured vs object oriented programming					
7	Explain the terms. 1. Inheritance 2. Data abstraction 3. Encapsulation 4. Polymorphism 5. containership					
8	Give brief of classification of programming paradigm					
9	Explain class methods and self object with examples					
10	Write a program to deposit or withdraw money in a bank account					
11	What do you understand by term programming paradigm? Explain any three programming paradigm.	5				
12	Explain the main features of Object Oriented Programming Language?	5				
13	Explain the three levels of data protection with example.	8				
14	What is class? How to create object and call methods of a class.	8				
15	Differentiate between class variable and instance variable or what are the types of variables in class.					
16	Write a short note on Special class methodsinit() anddel() ?	6				
17	What does self argument signify in the plass? Give example	09				
18	Explain/Differentiate between public and private variables? DIRI Yashoda Teo	CTOR				

Introduction to Programming



YASHODA TECHNICAL CAMPUS, SATARA, NAAC-B+

NH-4, Wadhe Phata, Satara. Tele Fax- 02162-271238/39/40 Website- www.yes.edu.in,mcahod_vtc@ves.edu.in

Approved by AICTE, DTE, Mombui. Affiliated to DBATU Longo, SUG-MSBTE,

Faculty of MCA

19	With the help of example explain the concept of Instance Methods, class methods and static methods.	5				
20	Write a note on object oriented programming concept.	8				
21	What is the result of the below lines of code? class Test(object): def _init_(self): self.x = 1 t = Test()print t.xprint t.xprint t.x	8				
22	Define Terms 1) Polymorphism 2) Inheritance	5				
23	Differentiate between class and object					
24	Explain the concept of class methods and self object with suitable example.					
25	Differentiate procedural programming vs object oriented programming					



SATARA SATARA

15	What are various decision statements supported by python explain with example?	8			
16	What is purpose of pass statement in python?	5			
17	Explain with example else statement in loop	5			
18	What is list? Explain accessing, adding and removing of elements from list with example.	8			
19	What is dictionary? How to add and remove elements in dictionary?	5			
20	Explain following operations of list with an example max, sum, all, len, not in	5			
21	Program that check given no. is prime or not	5			
22	Explain selection / conditional statements in python.	8			
23	Write a program in python to find factorial of a number using while loop.	5			
24	Enlist any five dictionary methods with short description.	5			
25	Explain any four operators of the tuple with example.				
26	Explain Tuple and List. Also state the difference between them?				
27	Explain Loop Control statements in Python				
28	Explain Selection Decision Control statements in Python	8			
29	List and explain Decision Control Statements and Iterative Statements in Python	8			
30	Write a python program to create list, tuple and Display it.	5			
31	Create two list of integers in Python. Display elements of two list. Merge Two list and Display merged List	5			
32	Define Dictionary? give example?	5			
33	State how else statement can be used in loops? Explain with an example.	5			
34	Explain methods to add and delete element from lists	5			
35	Express the syntax for ifelifelse condition and give an example	5			
36	Demonstrate how to add, delete and update elements, checking length in dictionary with illustrate python code	5			
37	Brief about Escape Sequence in Python with example?	5			
18	Mention 5 methods used with list and explain with an example	8			
19	Write a program that determines whether the entered value is alphabet, digit or a space.	5			



Yashoda Shikshan Prasarak Mandal's

Yashoda Technical Campus, Satara Faculty of Pharmacy

(B. Pharm, M. Pharm)

Wadhe Phata, NH 4, Satara

(Affiliated to Shivaji University / DBATU, Lonere)



ACADEMIC DIARY

	y: Dr. Avinach			
Designation :	Profescor			1 2 1 1 1 1 1 1 1 1 1 1 1 1 1 1 1 1 1 1
9				1. By new Market
Department :	B. Pharmacy			
at the second state of the				LA PROPERTY CONTRACTOR
Academic Year	20.22-23	Term : _	I	
Semester:	VII.	The second secon	y 'y - e ror viktali	TARREST TARREST
Demostal V	D. Brast. Co. Mr. Republic		Ye	



Yashoda Technical Campus Faculty of Pharmacy, Satara. Yashoda Shikshan Prasarak Mandal's

Yashoda Technical Campus, Satara

Faculty of Pharmacy

(B. Pharm, M. Pharm) Wadhe Phata, NH4, Satara

(Affiliated to Shivaji University / BATU / MSBTE)



Personal Information

Name of Faculty:	Dr. Avinash	Mahadeo	Bhagwal-
Designation: Pro	fescor	_ Qualificatio	M. Pharm PhD
Department :	Pharmacy	_ Date of Join	ning: 02/07/2012
Academic Year : 20	22-23 Term _	T	Semester: VII
			ADYPB4151A
Blood Group:			
Aadhar Card No. : -		69	
			arotment, Uttekarnage
Sadar Bazar	The same of the sa	The state of the s	The second secon
Permanent Address.	· As	above	Per and the state of the state
			 S. S. Committee and S. Comm
E-mail Id: amb.bph	narm@yes.edu.in	_ Contact:	9405250790



		Teaching Workload			
		Subjects	Т	P P	Total
S. No.	Class	Applysis	4	12	16
1	I B. Phrew	(IMA)		- Y	1 1 1 1 1 1 1 1 1 1 1 1 1 1 1 1 1 1 1
					# # 2 m
	-				
					- makes and

Individual Time Table

						1 - 1	1187
Time	10-11	11-12	12-01	1-1-40	1-40-2-40	2.40-3.40	3-40-4.kg
MON		IMA (Th)		R		A 1- A b	47ch —
TUE		IMACTH	지도 하는 기가 되었다. 1885년 전 1887년 1887년	E	IMIA	- B batch	
WED		IMA (Th)	r - 12 - 1	C	- IMA	- C batch	
THU		IMA (T)	The state of the s	E		-112	
FRI			1.1.	s			
SAT				s			10 G 30 M

J.v.j.3.Hr.

Dr. Arînach M. Bhagual-Subject Incharge





Teaching Plan

Academic Year: 2022 - 23

Class: IV B. Pharm, Sepon - VIT

Subject: IMA (BP701T)

Name of Teacher: Dr. AM Bhagwat

Reference Book Code:

Code	Author/Editor	Title
A	Ancho G. Chatwal, S. Anand	Inchimental methods of Chemical Anglysis
B	Kacture, Mahadik, More	Pharmallubial Analysis YOIII
C	Matodik, Sathiyanarayanan	Inchamental Methods of Analysis
1	E	•
一 心情情	E	

Lect. No.	Unit Name	Subtopic Names	Planned Date	Execution Date	Ref. Book Code	Teaching Aid	Faculty Sign	HOD Sign
1 %	UV Visible	Electronic transitions	17/8/22	17/8/22	A	Black	4.	-
2	Spectrocopy	Charmoghora, Auxection, Shifts			A		7	
3	11.58	Solvent effect, Br Llaws.			A	一十一	7.	1
4:	7700	Inchy - Source, Monochromat			A	-11-	7.	(T:
5		lnuhu - Sample (el), Detectors			A	ال	7.	
6	e de la companya de l	Applications		51912	A	-11-	+	
007	Flyorimetry	Theory, Similet, Double, triph	614122	61912	A	-11-,AY	7.	
8		Factors affecting Phonuere	714122	7K122	A. 17	_1, _	7.	
9		Quenching, hum-1	12/4/22	1219122	A	-1-	.	
10		Inshu-11, Applications	13/9/22	131912	A	-11-	7	
11夏	IR Speciouslopy	Indo, Vibrations	14/112	1419122	2.2 A 2.2	-11-	+	
E Parison		Sample handl, Factors attle	19/9/22	191912	4	,-11-	4.	
13	1 6.	Instamentation	201912	2019/2	A *	→ î –	.	
14	Y =	Applications	21/9/22	21/4/22	A	-11-	7.	
15	Flame	Principle, Interferences	26/9/22	2619122	A	-11-,AY	4	1
16	Photometry	loushing Applications	2719122	2719122	A		7.	<u>U.</u>
17	AAS	Principle, Interferences	28/9/22	28/9/22	A	-11-	4.	
18		Instain, Applications	3110125	3110122	A	_)/	7:	
19	Nephelo -	Principle, Inshu-1	11/10/15	4110/22	A,B	-11-	7.	
20	- Turbidometry	Inshi-II , Applications	12)10122	10/10/22	A,B	-11-	7.	
21	Intro Charmatoumin	<i>Introduction</i>	12/10/22	11/10/2	Α	-11-		
22	Ads Part. C. Chromaton	y Methodology, Adv	150	1210122	A	-11-		[U "
23		DB-Adv, Applications		27/10/22		-11-	7.	1
24	TLC	Intr. Principle, Methodology		1/11/22	A,B	11-	7.	
25		Adv, DB-adv, Applications	411122	211122	Α	-11-	7.	
E		•				-		-

-trizqu-

Subject Incharge

Academic Incharge

6757 G

Principal TOR

ashoda Technical Campus Satara

Class:_	nce Book Code:	uthor/Editor			Name of	Teacher:	_	_
Closs:_ Referer	nce Book Code:	uthor/Editor				_		_
Referer	nce Book Code:	uthor/Editor	T					
		uthor/Editor						
Cod	le A	uthor/Editor		TH	8			
				I.				
							7 - 1	
			1					
			Planned	Execution	Ref. Book	Teaching	Foculty	Ю
Lect.	Unit Name	Subtopic Names	Date	Date	Code	Aid	Sign	Sig
No.		I la Mathadalagy	7/11/21	9/11/22	A, B	Black	-	
_	Paper	Into, Methodology Dev. Tech, Adv, Disadv, P				-11-	<u>.</u>	1
	Chromatography	Inby, Principle, Factoria	1411122	14/11/122	С	-11-	7.	١,
	Blector phoresis	Paper, Gel Electropho.	141122	15/11/22	C	—11 —	7.	1
29		capplant, Applications	1411122	1611/22	C	-11-	7.	7
30	Gas	Into, Theom, Binuple	21/11/22	17/11/22-6	AB	-1-,AY	7	
31	Chaomaiosmphy	Instruction	22/11/22	18/11/26	A.B	-11-	7.	
32	Chaustalography	Denovath, Temp Program			A,B	-11-	7.	
33		Adv. Diladv, Applications	28/11/22	22/11/22	A,B	-11-	7.	1
34 35	HPLC	Intro, Theory, Privaple	29/11/22	23/11/22	Α	-11-	7.	\sim
36	11120	Instrumentation -I	30/11/22	2611120		-11-	7.	
37		losiumentation – II	বাথফ	28/11/22	A	٦١~	(1.	
38		Adu, Applications	6112422	29111122	Α	-1-	7.	
39	IEC .	Intro, (kes ", Ruins	7/12/22	3011122	В	_1)-, PPT	7.	1 .
40		Propo, Mechantin, Factors	기기기기	1/12/22			Ch.	
41		Methodology, Applications		2122			7.	
42	GPC		2012122	यात्र १	13	H	Tr.	
43		MIRM-II, Applications	211212	6112122	В	-1)	7.	
44	Affinity	Intoo, Theory, Insty-I	द्याभेत्र	7/12/12	C	٠,	7.	
45	Chopmatography	Instru-II, Applications		8112126		11	di.	1
								V
							1 1	*
		10	,			- Y		
			2.5		1		(- f	
	1-Vi3h.1-			1		-		24
 %	Vinach on n	1	via.				00	,
S	Subject Incharge	Academic	× 344	TECHNICAL	The total	12	incipal	/

Yashoda Technical Campus Satara

The	eory Attendance	П			,				Y	as	h	00	da se	em	Γ(.:	ec	:h	n	ic	aì
•	Class: IV B. pharm			_	_		=	-	=	-	Η.	-	-	=	=		-		_ ==	
D-II	Date	17/2/201	221812	2418122	21812	201810	19/22	19/22	719122	2/9/22	31912	41912	191912	2019122	211912	61912	271912	81912	110122	4110112
Roll No.	Name of Student Lecture No.	111	2	3	2	5	5	7	=	9	10	F	12	=	14	15	16		18	7 9
		† ·	#=	2	3	 -	5	6	5	8	4	10	u	12	13	14	17	16	1	2
1	Ms. Pawara A.D.	+	╁	0	2	3	4	5	6	0	2	8	9	10	11	12	_	14	0	17
2_	TOPE . C. REEDIC	0	1	2	3	4	0	5	-	5	8	9	10	11	0	12	13	14	15	16
3	Ms, Deshpande S.S. Ms, Chavan A.R.	10	0	2	3	4	5	+-	0	7	8	9	10	11	12	13	0	14	2	16
4 5		+	2	3	4	S	7	2	8	9	10	11	12	13	14	15	16	n	18	19
_	1621 2 (31) MART	+;	2	3	4	5	6	7	8	9	10	11	12				16	h	18	19
6 7	Mr. Javanjal C.R. Mr. Dhavale P.M.	+;	2	-	_	5	6	5	8	9	10	11	12	13	14	12	16	17	(8	19
8	Mr. Shirde P.K.	6	1	2	3	4	5	6	7	8	9	10	11			14	15	16	1)	(8
_	Mr. Dishmukh S.K.	1	2	0		4	5	6	7	8	O	9	10	()	12	13	٥	14	15	14
	Ms. Gaikwad S.Y.	1	2	3		4	_	6	7	8	9	10	11	12	13	14	15	16	17	ष्ठ
-	Mr. Jamdade V. Y.	1	2	3	4	2	6	7	8	9	0	11	12	13	14	15	16	17	18	\rightarrow
$\dot{-}$	Me, Shake V.R.	₽;	2	3	_	2	6	5		9	10	11	12	13	_	_	16	17		\rightarrow
-	Ms. Adsul K.R.	+	2	0	3	4	5	6	7	8	9	10		12		14	15	16	17	
_		1	1-	_	3	4	5	6	7	8	0	9	10	_	12	13	_	15	16	12
		0	1	2	-		2	5	6	2	8	9	10	iil	12		_	14	12	16
-		1:	g	2 9	3	4	-	2	5	8	9	10	11	0	12	13	14	15	-	12
_	Mr. Jaignde S.S. Mr. Pabl S.J.	片	2	2	\vdash	_	5 5	6	$\frac{1}{2}$	0		9	16	-	12	_	14	_		-
<u> </u>		10	1	_	3	-	5	0	6	7	3	9	-	;;	lz.	1	14			16
	Mr. Kadam N.N.	6	0	2	3	4	5	-	7	-	-	10	-	71	12	13	-4	15		17
	Mr. Pisal T.B.	0	\vdash	2	_	4	2	6		8	0	9		11	12	13	_	15		17
	Mr. Sawant P.S.	1	 	-				6	싉	8		10	\rightarrow	_	13	-	_		$\overline{}$	17
	Mr. Kamble P.P.	-	.2	2	0	4	\rightarrow	6	$\frac{1}{5}$			9	10	_		_				13
	Mr. Jadhay R.s.	+	٥	-	3	-	2	-		8	$\overline{}$	-	\rightarrow	_			16	_		
_	Ms. Pathan U.S.	\vdash	2	3	4	5	_	$\overline{}$	8	9		11	12	_		15		5 5	0 0	-
	Ms. Adsul H.C.	1	2	3	4	5	6	-	-	9	$\overline{}$	4	12	13	14	17	16	1)		
	ur. Shadmake A.C.		\rightarrow	3	4	5	6	7	-	9	$\overline{}$	4	-	13	14	15	16	12	202 12	19
5 12	nr. Malawade SINI	0	4	2	3		2	4	의	7	8	9	10	11	12	13	14	15	_	12
	1s. Patsute A.R.	이	_			4	2		2	8	9		-	11	12	13	14		16	
	Mr. Nikam A.S.	1	2	0	3	4	5	_	2	8	9	10	11	12	0	13	14	15	16	17
	Ms. RGO V. M.	1	_	-	4	$\overline{}$	-	-	-	9	10	1)	_	13	14	15	16	_	18	19
3	Ms. Shelke S.S.	1	-	3	4	s	6		8	9	10	1)	12	13	14	15	14	1)		19
	p	Alveir	Chromophor, Auxo, Shift-	Schenlefter, BKI Lawak	. Jourse, Monochio.	Perches		Flysomely - Th, Swl. Dub, Thise	Ayro,	н	Instan - D , Applications	IR - Inho, vibrations	Factors 4 17.			Pointible, Intont.	AP Plications	prontiple, Instant	Applications	Asociale, lauba-I
	- No.	3	100		3	2		3	T	F	A T	1	E I	6		3	(4)	رُد	\$	ايرا
	0 1	75	X	٦ ا	Σ	<u>a</u>	۱	2	affeebing	I-ucher-I	12		and a	100	পু	بو	pli	C	عالم	2
-	일	Eleabor 1/31	₹	ક્રો	266	- Sample cul,	2		Ee	亅	₹	\(\)		F	5.01	Ž	£	Š	Ar	3
	<u>P</u>	9	7	∦.	cha	£ .	2	7	\$7	E		7,	1	9	7	Post		و	1	1 1
		اله	휥.	2	١		X	Ě	8	3	교	-	7		7)	1	3	Į.	Ž	
		٤.	<u>5</u>	3	मुद्रा	म्पूर्य.	APPIKADONE	722	Rador	Querching,	43	الم	Sample man!	Instrumentation	APPlicabions	d J	The houn,	AAS	Insh	トフ
+		7	<u>U</u>	<u> </u>	:	=	1	4	-	7	골	귀	2)	\exists	-	4	27	7	-	T
Ini	itials of Teacher	A	ŀΉ	+	di	1	1	16	7	र्घ	1	16	tt	1.0	P. (1	\$1	\$0	1.	5

Satara

	eory Attendance								Ya	as	h	00	da	1	Г	ec	h	ni	ic	_ al
	Class: IV B. Pharm						•						Se	em.	.:	_	VI)		_	
Roll No.	Name of Student	17/2/20	221812	2418122	291812	301812	5/9/22	619122	719122	12/9/22	13 1912	14 1912	=	=	2)19(22	261912	271912	281912	3110122	4110122
	Lecture No.	1	2	3	4	5	∙6	7	8	9	10	11	12	-	<u> </u>			17	18	19 2
1	Ms. Pawara A.D.	0	1	2	3	4	5	6	2	8	9	10	-	12	13	14	12	16	5	8 1
2_	Mr. Bhocale V. V.	0	1	0	2	3	4	5	6	0	7	8	9	10	_	12			၁	12
3	Ms. Deshpande 5.5.	0	1	2	3	4	0	5	6	1	8	9	10	11	0	12	13	14	15	161
4	Ms. chavan A.R.	1	0	2	3	4	2	6	0	7	8	9	10	11	-	13	٥	14	12	161
5	Ms. Deshmukh S.M.	1	2	3	4	5	4	7	8	9	10	11	12	13	-	12	16	17	18	19:
6	Mr. Javanjal C.R.	1	2	3	4	5	6	7	8	9	10	11	15		14	15	16	5	18	19/2
7	Mr. Dhavele P.M.	1	2	3	14	2	6	17	8	9	<u> </u>	11	12	13	14	12	16	17	18	19 2
8	Mr. Shirde P.K.	0	11	2	3	4	5	6	7	8	9	10	11	15	-	14	12	16	IJ	(3)
9	Mr. Deshmukh S.K.	1	2	0	3	4	5	6	7	8	0	9	10	11	-	13	0	14	15	141
10	Ms. Gaikwad S.Y.	1	2	3	0	4	5	6	7	8	9	10	11	12	13	14	12	16	12	8
11	Mr. Jamdade V. Y.	1	2	3	4	5	6	7	8	9	10	11	12	13	14	15	16	17	18	192
12	Me, Shalke V, R.	1	2	3	4	5	6	7	8	9	10	11	12	13	14	15	16	17	B	19 2
13	Ms. Adsul K.R.	1	2	0	3	4	6	6	7	8	9	10	11	12	13	14	15	16	17	0
14	Ms. Maske H.H.	0	1	2	3	4	5	٤	7	3	0	9	10	(1	12	13	14	15	16	10 1
_	Mr. Yaday s.R.	1	0	2	3	4	S	5	6	7	8	9	(0	11	12	D	13	14	12	16
16	Mr. Jaignde s.s.	L	2	3	0	4	5	(7	3	9	10	Ü	0	12	13	14	15	16	171
_	Mr. Pabl S.J.	0	1	2	3	4	5	6	7	0	8	9	16	17	12	13	14	12	O	16
18	Mr. Kadam N.N.	1	0	2	3	4	S	0	6	7	3	9	10	/1	12	13	14	0	15	16 1
19	Mr. Pisal T.B.	0	1	2	3	4	5	٤	2	8	9	10	0	t1	12	13	14	15	16	17
_	Mr. Sawant P.S.	0	<u> </u>	2	3	4	2	6	2	8	0	9	10	11	12	13	14	15	16	77
	Mr. Kamble P.P.	1	.2	3	_	4		6	7	8	9	10	11	12	13	0	14	15	16	17
22	Mr. Jadhay R.s.	1	٥	2	3	4	2	6)	8	0	9	10	11	12	13	14	15	16	12
2-3	Ms. Pathan U.S.	1	2	3	4	S	6	2	8	9	10	11	12	13	14	15	16	り	18	14 3
24	Ms. Adsul H.C.	1	2	ى	4	5	6	7	8	9	10	11	12	13	14	17	16	17	18	01
25	Mr. Shadmake A.C.	\perp	2	3	4	5	6	2	8	9	10	11	12	13	14	15	16	12	18	19:
\rightarrow	Mr. Malawade SINI	0	1	2	3	4	2	4	0	7	8	9	0	11	12	13	14	15		12
	Ms. Patsute A.R.	0	1	2	3	4	2	6	2	8	9	0	0	11	12	13	14	15		
28	Mr. Nikam A.S.	1	2	0	3	4	5	6	7	8	9	10	11	12	0	13	14	15	16	17
وا	Ms. R90 V. M.	1	2	3	4	5	6	7	3	9	10	1)	12	13	14	15	16	12	18	19
30	Ms. shake s.s.	1	2	3	4	5	6	7	8	9	10	11	12	13	14	15	_	17	18	19
	Topic Co	UV - Electorist trynsit	hor. A	selvent effect, Bel Lawde	highir - Johnsep , Manachao.	Instal - Sample (U), Dekobru	Applications	-	Factor affecting flyno,		Instry - D, Applications	IR - Inho, vibrations	Sample Hanl, Factors 414.	Instrumentation	APPlications	Wide, Intorf.	Instrup, Applications	AAS - pronciple, Injust.	Instry, Applications	NT Assaple, lack-I
Selection of	Initials of Teacher	17	村村	17	7	F	H	7		र्ग	1	-	1	+	ΡĮ	4	<u>ク</u>	STATES	+.	计

D

Roll No.	Name of Student Lecture No. 15. Pawara A.D. 15. Chavan A.R. 16. Chavan A.R. 17. Javanjal C.R. 17. Javanjal C.R. 17. Dishmukh S.K. 17. Dishmukh S.K. 17. Jamdade V.Y. 16. Shelke V.R. 17. Jamdade V.Y. 16. Shelke V.R.	1-1-1-0-1-1-000-1-1712132	1-6122121 21 - 1 - 1 0 0 1 2 2 1 2 1 2 0 0 0	2018172 2 10 10 0 0 0 0 0 0 0 0 0 0	2 4 0 4 0 0 2 7 7 5 0 0 0	T [] 2 2 2 2 2 2 2 2 2 2	1000000000	577700000000000000000000000000000000000	10 V B 7 19122	2 2 2 2 0 0 0 0 121912	00000000000000000000000000000000000000	7212171110800011111	501 7716161 12 11 9 10 10 12 12	m. 72 6 02 13 13 13 13 13	: 27 8 7 14 75 17 17 17 17 17 17 17	15 15 114 112 13 15 15	119 16 16 16 17 17 17 17 17 17 17 17 17 17 17 17 17	1311/102 117 16 14 14 15 15	118 11 18 17 13 15 15 15 15 15 15 15 15 15 15 15 15 15	19 215
Roll No. 1 2 1 1 2 1 1 1 1 2 1	Name of Student Lecture No. 1s. PAWAYA A.D. 1s. Bhosale V.V. 1s. Deshpande S.S. 1s. Chavan A.R. 1s. Deshmukh S.M. 1r. Javanjal C.R. 1r. Dhavele P.M. 1r. Shinde P.K. 1r. Deshmukh S.K. 1r. Deshmukh S.K. 1r. Deshmukh S.K. 1r. Shinde V.Y. 1s. Gaikwad S.Y. 1r. Jamdade V.Y. 1s. Shelle V.R.	1-0000	122 0 0 0 0 0 0 0 0 0	3 2 3 3 3 3 3 3 3 3 3 3 3	2 4 0 4 0 0 2 7 7 5 0 0 0	5 2 2 2 2 2 2 3 2 2 2 3	1000000000	1 6 5 5 6 7 7 7 6	8 7 6 6 0 8 8	9 8 0 7 7 9 9 0	10 10 7 8 8 0 10 10	7216171 11 10 8 9 9 9 1 1 1 1	7718161 12 11 7 10 10 12 12 12	72 6 02 13 13 13 13	14 13 11 D 12 14 14 14 14	72 15 15 15 15 15 15 15	77 - 16 16 17 - 13 13 13 10 16 16	12 h 82 117 16 14 14 17 16 16 17 16 17 17 18 18 18 18 18 18	18 1 2 2 3 1 5 1 1 5 1 1 8 1	19 2 15 16 16 19 19
Roll No.	Name of Student Lecture No. 1s. PAWAYA A.D. 1s. Bhosale V.V. 1s. Deshpande S.S. 1s. Chavan A.R. 1s. Chavan A.R. 1s. Deshmukh S.M. 1r. Javanjal C.R. 1r. Dhavele P.M. 1r. Shinde P.K. 1r. Deshmukh S.K. 1r. Deshmukh S.K. 1r. Jamdade V.Y. 1s. Shelle V.R.	1-0000	122 0 0 0 0 0 0 0 0 0	3 2 3 3 3 3 3 3 3 3 3 3 3	2 4 0 4 0 0 2 7 7 5 0 0 0	5 2 2 2 2 2 2 3 2 2 2 3	1000000000	1 6 5 5 6 7 7 7 6	8 7 6 6 0 8 8	9 8 0 7 7 9 9 0	10 10 7 8 8 0 10 10	11 10 8 9 9 11 11 11	12 11 10 10 10 12 12	13 12 10 11 11 13 13	14 13 11 0 12 14 14	15 15 114 112 13 15 15	16 16 16 16	17 16 14 14 14 15 16 16 17	18 1 2 2 3 1 5 1 1 5 1 1 8 1	19 2 15 16 16 19 19
No. 1	Name of Student Lecture No. 1s. Pawara A.D. 1s. Bhocale V.V. 1s. Deshpande S.S. 1s. Chavan A.R. 1s. Deshmukh S.M. 1s. Javanjal C.R. 1s. Dhavele P.M. 1s. Shinde P.K. 1s. Gaikwad S.Y. 1s. Gamdade V.Y. 1s. Shelle V.R.	1-0000	122 0 0 0 0 0 0 0 0 0	3 2 3 3 3 3 3 3 3 3 3 3 3	2 4 0 4 0 0 2 7 7 5 0 0 0	5 2 2 2 2 2 2 3 2 2 2 3	1000000000	1 6 5 5 6 7 7 7 6	8 7 6 6 0 8 8	9 8 0 7 7 9 9 0	10 10 7 8 8 0 10 10	- 11 10 8 9 9 11 11	12 11 10 10 10 12 12	13 12 10 11 11 13 13	14 13 11 0 12 14 14	15 114 112 113 15 15	16 15 13 13 10 16 16	17 16 14 14 14 15 16 16 17	18 1 2 2 3 1 5 1 1 5 1 1 8 1	19 2 15 16 16 19 19
No. 1	Name of Student Lecture No. 1s. Pawara A.D. 1s. Bhocale V.V. 1s. Deshpande S.S. 1s. Chavan A.R. 1s. Deshmukh S.M. 1s. Javanjal C.R. 1s. Dhavele P.M. 1s. Shinde P.K. 1s. Gaikwad S.Y. 1s. Gamdade V.Y. 1s. Shelle V.R.	1-0000	122 0 0 0 0 0 0 0 0 0	3 2 3 3 3 3 3 3 3 3 3 3 3	2 4 0 4 0 0 2 7 7 5 0 0 0	5 2 2 2 2 2 2 3 2 2 2 3	1000000000	1 6 5 5 6 7 7 7 6	8 7 6 6 0 8 8	9 8 0 7 7 9 9 0	10 10 7 8 8 0 10 10	- 11 10 8 9 9 11 11	12 11 10 10 10 12 12	13 12 10 11 11 13 13	14 13 11 0 12 14 14	15 114 112 113 15 15	16 15 13 13 10 16 16	17 16 14 14 14 15 16 16 17	18 1 2 2 3 1 5 1 1 5 1 1 8 1	19 2 15 16 16 19 19
No. 1	Name of Student Lecture No. 1s. Pawara A.D. 1s. Bhocale V.V. 1s. Deshpande S.S. 1s. Chavan A.R. 1s. Deshmukh S.M. 1s. Javanjal C.R. 1s. Dhavele P.M. 1s. Shinde P.K. 1s. Gaikwad S.Y. 1s. Gamdade V.Y. 1s. Shelle V.R.	1-0000	12 0 2 2 2 - 2 2 2	3 2 3 3 3 3 3 3 3 3 3 3 3	2 4 0 4 0 0 2 7 7 5 0 0 0	5 2 2 2 2 2 2 3 2 2 2 3	1000000000	1 6 5 5 6 7 7 7 6	8 7 6 6 0 8 8	9 8 0 7 7 9 9 0	10 10 7 8 8 0 10 10	- 11 10 8 9 9 11 11	12 11 10 10 10 12 12	13 12 10 11 11 13 13	14 13 11 0 12 14 14	15 14 12 13 15 15	16 15 13 13 0 16	17 16 14 14 14 17 16 10	18 1 2 12 12 15 15 18 1	19 2 15 16 16 19 19
No. 1	Lecture No. As. PAWATA A. D. Mr. Bhocale V. V. Ms. Deshpande S.S. As. Chavan A.R. Mr. Javanjal C.R. Mr. Dhavele P.M. Mr. Shinde P.K. Ar. Deshmukh S.K. Ar. Deshmukh S.K. Ar. Deshmukh S.K. Ar. Deshmukh S.K. Ar. Shinde V.Y. Ms. Gaikwad S.Y. Ms. Shelle V.R.	00	1-1-10222	120000000000000000000000000000000000000	10 4 0 0 4 4 4 5 0 0 0	7 2 2 2 3 5 5 4 7	12020000	65567776	766088	8077999	7 2 8 8 10 10 10	10 8 9 9 11 11	11 9 10 10 12 12 12	12 10 11 13 13	13 11 0 12 14 14	114 12 13 15 15	13 13 16 16	16 1 14 1 14 1 17 D	12 13 15 15 15 18 18 18 18	15 16 19 19
2 N 3 T 4 N 5 N 6 N 7 N 9 N 11 N 12 N	1s. Pawara A.D. Mr. Bhocale V.V. Ms. Deshpande S.S. Ms. Chavan A.R. Mr. Javanjal C.R. Mr. Dhavele P.M. Mr. Shinde P.K. Mr. Deshmukh S.K. Mr. Deshmukh S.K. Mr. Shinde V.Y. Mr. Jamdade V.Y. Ms. Shelice V.R.	00	1-1-10222	120000000000000000000000000000000000000	0 0 0 2 7 5 0 0 0	272220077	40000000	15/5/6/2/776	660888	077990	7 8 8 10 10	8 9 9 11 11 11	9 10 10 12 12 12	10 11 13 13	11 D 12 14 14 14	12 13 15 15	13 13 0 16 16	14 14 14 19 19	0 5 5 8	15 16 16 19
2 N 3 T 4 N 5 N 6 N 7 N 9 N 11 N 12 N	Ms. Deshpande S.S. Ms. Deshpande S.S. Ms. Chavan A.R. Ms. Deshmukh S.M. Mr. Javanjal C.R. Mr. Dhavele P.M. Mr. Shinde P.K. Mr. Deshmukh S.K. Mr. Deshmukh S.K. Mr. Deshmukh S.K. Mr. Deshmukh S.K. Ms. Gaikwad S.Y. Ms. Gaikwad S.Y. Ms. Shelle V.R.	00	2 2 2 1 2 2 2	0 2 2 3 3 3 3 3 3 3	0 0 0 2 7 5 0 0 0	272220077	40000000	15/5/6/2/776	660888	77000	8 9 0 0	991111	10 10 12 12 12		D 12 14 14 14	12 13 15 15	0 16 16	14 14 17 15	15 15 18 18	16 16 19
3 r 4 r 5 r 6 r 7 r 8 r 9 r 10 r	Ms. Deshpande S.S. Ms. Chavan A.R. Ms. Deshmukh S.M. Mr. Javanjal C.R. Mr. Dhavele P.M. Mr. Shinde P.K. Mr. Deshmukh S.K. Mr. Deshmukh S.K. Mr. Deshmukh S.K. Ms. Gaikwad S.Y. Ms. Gamdade V.Y. Ms. Shelle V.R.	0	2 2 2 1 2 2 2	N N N W W N N O M	W 2 7 7 2 W W O	44000047	0000000	567776	60888	7999	3000	9 = = =	10 12 12	11 13 13	12 14 14 14	13 15 15	0 16	14 D	18 1	16 19
3 r 4 r 5 r 6 r 7 r 8 r 9 r 10 r	Ms. Deshpande S.S. Ms. Chavan A.R. Ms. Deshmukh S.M. Mr. Javanjal C.R. Mr. Dhavele P.M. Mr. Shirde P.K. Mr. Deshmukh S.K. Ms. Gaikwad S.Y. Ms. Gamdade V.Y. Ms. Shelle V.R.		2 2 2 1 2 2 2	5 0 0 0 0 C O C	272000	4 3 3 5 4 4	10000	67776	0 8 8 8	7999	0000	11 11 11	12	13 13	14 14 14	12 12	16	<u>ე</u>	18 1	19
4 N 5 N 6 N 7 N 9 N 10 N 11 N 12 N	16. Chavan A.R. 15. Deshmukh S.M. 17. Javanjal C.R. 17. Dhavele P.M. 17. Shinde P.K. 17. Deshmukh S.K. 15. Gaikwad S.Y. 16. Shelle V.Y.		2 2 2 1 2 2 2	w ~ ~ C1 0 W	4 4 5 3 30	5 5 5 5 4 4	0 6 6 15	7776	8 8	999	10	11	12	13	14	IS SI	16	5	18	19:
5 N 6 N 7 N 9 N 10 N 11 N 12 N	Ar. Javanjal C.R. Ar. Dhavele P.M. Ar. Shirde P.K. Ar. Deshmukh S.K. As. Gaikwad S.Y. Ar. Jamdade V.Y. As. Shelle V.R.	1-0-1-	2 2 1 2 2 2	3 5 5 0 3	45330	5 5 4 4	6 5	776	8	99	10	11	12	13	14	12	_	\rightarrow	_	_
7 N 9 N 10 N 11 N 12 N 13 N	Mr. Shavele P.M. Mr. Shinde P.K. Ar. Dishmukh S.K. Ms. Gaikwad S.Y. Ar. Jamdade V.Y. Ms. Shelle V.R.	1-0-1-	2 1 2 2 2	3003	5 3 30	544	6 5	6	8	9	10	11	\rightarrow	\rightarrow	-	_	16	17	18	10
7 N 9 N 10 N 11 N 12 N 13 N	Ar. Dhavele P.M. Mr. Shirde P.K. Ar. Deshmukh S.K. Ms. Gaikwad S.Y. Mr. Jamdade V.Y. Ms. Shelle V.R.	10111	1222	203	3 00	4	5	6	_		_	_	11	(5	13			- 1		171
8 M 9 N 10 M 11 N 12 M	Ar. Dishmukh S.K. As. Gaikwad S.Y. Ar. Jamdade V.Y. As. Shelice V.R.	0 - 1 - 1 - 1	2 2	0	30	4	_	\vdash	/							14	15	_		(8
10 N 11 N 12 N	15. Gaikwad S.Y. Tr. Jamdade V.Y. 16. Shelke V.R.	1111	2 2	3	0	_	5		5	8		9	10	11	12	13	0	14	15	16
11 N 12 N	tr. Jamdade V. Y.	1	2	-	_	4		6	7	08	9	10	11	12	13	14	15	16	12	ष्ठ
12 N	ns. Shelke V.R.	1	-	13		_	5	6	7		_	11	12		14	15	16	17	18	_
13 1		1		-	4	5	6	7	8	9	10	_		_	14	15	_	17	-	-
	Ms. Adsul K.R.	11	1	3	4	S	6	?	8	9	_	_		$\overline{}$	13	14	_	_	17	-
		1	2	0	3	4	5	6		8	9	-	\rightarrow	15	12	13	14			lo.
7	1s. Maske H.H.	0	1	2	3	4	S	6	7	3	-	-'+		$\frac{\Box}{\Box}$	12)		_	12	-
	ir. Yaday s.R.	11	0	2	3	4	S	5	6	7	-		∸᠇		_	\vdash	_	_	16	
16 M	r. Jaignde s.s.	1	2	3	0	4	5	۷	2	3	-	10	11	0	12	13	_			_
	17. Pabl S.J.	0	1	2	3	4	5	6	2	0	_	9	_	17	12	13	14	12	_	16
	or. Kadam N.N.	1	0	2	3	4	5	0	6	7	$\overline{}$	_	10		12	B	14		15	_
19 N	m. Pisal T.B.	0	1	2	3		5	۷	2		$\overline{}$	10	-	11	12	13	_		16	
	ir. Sawant P.S.	0	1	2		_	2	6	2	8	0	9	_	11	12	13		15		_
	tr. kamble P.P.	1	.2	3	0	4	2	6	7	8	9	10	11	12	13	0	14	_		_
	tr. sadhay R.s.	1	٥	2	3	4	2	6)	৪	0	9	10	11	12	13	14	15	16	
	us. Pathan U.S.	1	2	3	4	5	6	7	8	9	10	11	12	13	14	15	16	10	18	
-4 N	ns . Adsyl H.C.	Ti	2	3	4	5	6	7	8	9	10	Ξ	12	13	14	17	16	17	18	0
25 1	or. Shadmake A.C.	1	2.	3	4	5	6	7	8	9	10		12	13	14	15	16	12	18	19
26 2	ir. Malawade S.N.	0	1	2	3	4	5	1	0	-	8	9	10	11	12	13	_	$\overline{}$		12
	1s. Patsute A.R.	0	í	2	3	4	5	6	2	8	9	0	10	11	12	-	14	15	16	112
	nr. Nikam A.S.	1	2	0	3	4	5	_	5	8	9	10	11	12	+	13	14	15	_	15
	45, RGO V. M.	 	2	3	4	_	6	1	3	9	10	-	12	13	₩	15	+	-	110	M
	Ms. Shelke S.S.	1	N	3	4	S	6	5	8	-	10	-	-		14	_	+-	_	18	19
30 .	73. 31412 3.3.	-	7			<u> </u>	⊢-			1	+-	-	_	13	14	1		4		7
		trynsit	#	3	8	Pekches		ξ. 9-	\$	١.,	15	Libra Kenz	4		1	. Intorf.	ă	1 8	Ž	3
	6	3	R	2	٥	××		4	ŧ	12	2	Ŝ	7.		1	15	13	- ا	13	3
	8		, a	٦	ξ	1		4	27	景	15	占	Factors 414.	02	l۷	-	150	Ž	15	100
	Topic Covered	Electorist	A X	<u> </u>	به ا	ecu	٦	\€	3	1-	1 6	13	١٤	_	2	Principle	4 7	principle Interf.	APPlications	Prousele louber
	δ	eak	77.	1	Z P	in A	501	1 I	\$	18	1.	18	3	3	Ğ	Ĭž	14	3	₹	æ
	le a		द्र	1 =	٦,	3	KY	190	1	3	9	- lnha.	3	Ē	١٠٢	100	ځ	١	1	1
		VV -	Chromopher, Auxo., Shift	selvent effect, Bell Lawde	Instru. Lourze, Manochao	Instal - Sample (2),	Applications	Fly=200 Chy - Th, Sm). Dt. Pris.	Factor affecting flyno	Dusting, India-I	Instru-D. Applications	1	Sample Madl,	Instrumentation	APPlications	1	Instant, Applications	- SAA	Insha	1
		10	6	ঔ	E	3	F	द्	Æ	Ig	3	-R	छ	12	1	4	4	3		1
_ In	nitials of Teacher	112	H.	11.0	1	11	1	1	F	1	1	H.	1	1	H	A	N.	1	H.	H

Yashoda Technical Campus

								al B			1. T)																_	. ^	2	-22
_	-	<u> </u>	701.	_	_	1	<u> </u>	-		-	_	_	_	-	_										/ea	r:				2-23
10/22	22/01	18	13	2	2	2	13	12	7	7	12	3	72	27	72	22	72	77	2	77	22	7	22	77	3					%
101	-	I =	11112	2/11/2	9111	E	E	=	11/22	Ξ	Ξ	=	Ξ	Ξ	Ξ	Ξ	11/22	11	17	7	7	77	121	212						of
-	Q	2	=	14	9	0	14/11/2	11151	2	-	8	211	22/11/	23	77	28 111	29	30/11/22	1/12/20	27. [21] 2	22/21/2	571219		315						Attendance
21	22	=	24	25	26	=	28	-	=	31	32	=	=	=	=	=			=	41	=	43	=	=	49	=	=	-		
_							1			•			0.5							41	42	43				47	48	49	50	
5	18	19	0	20	21	22	23	21	25	50	21	32	20	39	5)	20	3/	3	3.1	50	41	35	B	44		-	_	_	\square	97.77
-	_	-	21	20	23	24	0	25	21	22	20	20	20	21	22	30	31	32	0	33	34	38	36	37	-	-	-		-	82.22
8	0	19	20	21	20	23	24	25	0	26	2)	7	24	30	31	23	20	34	3)	36	37	38			-	-	-	├-	\vdash	88.88
1	22	22	24	25	26	20	29	24	37	31	32												33	-	<u> </u>	-	-	-	-	86.66
							_	-		-	30	_	22			36							43		-	-	-	-	\vdash	97.77
		23	O	24	25	21	2	26	20	20	0	21	2 5	27	33	34	0	3)	36	37	_		40		<u> </u>	-	-	-	-	91.11
9	20	2)	5	22	24	25	0	26	22	20	20	37	81	22	<u>= 4</u>	3	36	<u>₹</u> 7	38	8 -	39	40 39	41	42	-	┝	-	 —	-	93.33
-	_	19	20	21	25	73	24	36	26	20	7 0	20	5 (27	دد	10	34	35	36	3)	38	अ	40	41		-	-	├		91.11
-	20	21	22	0	23	2/	25	26	20	20	0	2	30	≤1	32	33	34	35	36	37		39			-	-	-	├-	\vdash	91.11
-	21	20	23)	25	7	2/	2	5	20	24	29	8	31	52	33	34	35	36	0	32	38	29	40	_	-	-	-		88.88
_				25	24	0 0	200	70	22	21	20	32	31	2	0	33	₹4	33	4	37		38	. ,,	17.55	_	_	_	├-	\vdash	88.88
9	27	0	30	20	9 6	2/	20	2	80	20	32	33	34	32	56	37	38	39	30	41	42	43	44	45	_	-	_	_	100	100
-	$\overline{}$		i i		23	91		26	2/	28	19	30	31	32	33	34	32	<u>x</u>	37			40			_	_	_	<u> </u>		93.33
+	_	_		_							28											38		40		_		<u> </u>		88.89
-		14	20	2	22	23	10	24	25	26	2)	28	29	30	0	31	32					37			_	L	L	\vdash		86.66
9	_	_	22	_							80					$\overline{}$		35				40	_	42	_	L		_		93.33
-+	_	-	20	-	-	_		-	-		28		-	30		_	33	_	_				39	_	_	<u> </u>	L	_		88.88
_	19		21	$\overline{}$	_		τ		$\overline{}$	$\overline{}$	28	$\overline{}$	-	$\overline{}$	$\overline{}$	$\overline{}$			_	_	_		40	_		_	_	_		91-11
-	26		-	$\overline{}$	-		-	-			29	-	-	-	-	34	_					39				_	_	_		91.11
											<u>3</u> e											40		42		L	-	L		93.33
																						39				_	_	<u> </u>		91.11
	\neg					24		_	_			_		1					_			39			_	_		_		91.11
-	-		24	25		<u>ي</u>	28		30	31	32	_	33	34	35		32	38	_	40	41	42		44	_	_	_		11	97.77
	4	22			28	٥	26		28		_	31	_	33	34	35	_	3)		_	39			42	_	_				93.33
_	$\overline{}$	-	24	25	26	2)	28	_	_	의	32	33	34	31		3)	38	_	40		41		43		_	_	L	lacksquare		37.77
_	$\overline{}$		0	22	23	24	25			_	_	30		32	33	_	_	35	36	_	38	_	40		_	-		L	1	91.11
3 1	9	20		22	33	24	8	26			_			31	32	33	_	35	36	٥	37	38	_	40	-			L	-	88.88
12	٥.	21	22	23		25	26	22			30	0	긬	32		34	35	36	37	38	_	40	_	42	_		L			93.33
?	2	23	24	25	2Ł	29	28	29	30	31	32_	33	34	35	જ	37	38	_	40	_		43		45	1_					100
16	ک	23	24	25	26	2)	28	29	30	31	32	33	34	35	0	34	3)	38		10	41	42	43	44						97.77
	À	2	ETA D	2	7	Apply .	4	thel . Electropho	3	¥		R	ğ	ĭ				7	Rawbres	12	١	1	1							Average of
		多	3	걸	ই	3	Ç,	B	3	l'inc		\$	3	, Pstrupte	H		ş	566	F	B.	1.	:3	7	3					1	Lecture Attendance
	methodiograph	Arphications	Principle, Metho	Appliation	Methodogy	JAB 2000	- hr, Po, Fet.	7	Applications	4	.2	Temp Porgram	Applications	7	٦ ر	LI-	Applichons	رم (<u>۔</u> ٰ	Applications	T-wery	Applications	T. MW-I	APPLICATIONS			.			
	ê l	8	£	-	5	9	3	1	₹	F	ZY.	3	₹	F.	Ŝ	۶	3	3/7	Medanban,	[♣	*	1	بخ	4			1	1		Average of
	\$	<u> </u>	4	3		1	37,4	Sp.	+	à,	2	2	*	Intro	JE	5	8	6	\$		F			1	1	1	1			Percentage
<u> </u>	٤	اخ	-Injra,	2	or Cul		5		3	Intro, th, Porithe	Ê	-1	374	•	1 0	Ĉ	₹	- Hom, clash, Reeths	Ĕ	Ž	12	Ħ	17.	F	1		1.	1		Attendance
	i	2		4	-	F	deap	Paper,	Gpptlkry	1	Inchumm tection	3,	D.	77	In humanted on	Instrumentation - II	,		9	See	1	1 1		X						
かんしていいいのかのい	2	Disado	길	Adv, Disada	2	DENTECK;	Electrophonecia	Pa	3	3	3	D625. 20	Adr, Disadr,	HPLC	M	125	400	150	daed	Methodoby.	3	mehre	Ac	12/24					(9/
1	1		뒭		寸	1	+	10	7	7	1	1	1	1	1		1	Ī	1/	3/	I	1		1	-	+	1	C P	ALC:	Name and Sig
4	<u>' </u>	۱٬۱	77	1.1	1.1	77	7.7	η,	7	7.	7	1.9	7.	7,0	70	$\overline{\Gamma}$	Ŋζ	J.	h.	J.	9,	13/	478	4	با	١.	1,	L	1	of Principal

The	ory Attendance							_	Y	as	h	00	dá	1 '	$\overline{\Gamma}$	ec	h:	n	ì	
	Class:												Se	em	.:	_			IC,	ઘ
Roll No.	Name of Student Lecture No.			-	4	-					10	1	49	15						
31		1	=	3	=	5	6	=	=	9	10	111	12		14				18	
32	Ms. Lokhande R.S. Ms. Randive S.S.	0	2	0	3	<u>ا</u>	2	6	6	2	8	9	10		12	_		14	15	16/1
33	Ms. Kulkarni C.P.	0	-	-	3	4	5	-	2	8	9	10	_	11	_				16	12/
34	MG. Sathe K.A.	14	2	2	3	_	5	6	2	+	+-	-	-			3		_	\rightarrow	12
35	MS. Pol T.R.	1.	5	3	4	0	5	-	2	8	9	-		12		_			16	12
36	Ms. Sakpau s.R.	0	1	2	3	4	5	-	5	8	9	0	_	11	_	13	_		16	121
37	Ms. Shinde P.C.	1	2	3	0	4		+	5	8	1	10		_	_	14			16	יוני
38	Ms. Shinde A.A.	-	2	_			_	<u> </u>	8	-	-	-	_	12					1	0
39	Ms. Gadade P.M.	0	1	3	4	5	5	7	6	2	9	10	10				1/1	16	12	18 1
40	Ms. Mulani S.A.	-	2	3	4	5	0	6	7	8	9	10	_	_					0	
41	Ms. Desai R.P.	0	1	-	3	4	5	6	7	8	0	9	_						16 1	_ ' ' '
42	Mr. kadum R.s.	<u>.</u>	2	2		5	5	2	g	9						_	_		18	
43	Ms. Mane M.R.	\ ·	_	٠	4	_	6			<u> </u>	10		12				_		10 l	_
44	Ms. Gravude A.J.	-	2	^	3	5	5	٦ 6	3	_	-	10	$\overline{}$					_	0 1	
45	Ms. Jagdale P.V.	,	2	5		5	٤		8		10	-	(2	-	\rightarrow	$\overline{}$	\rightarrow	\rightarrow	iti	_
46	Mr. Kakade S.A.	+	2	ر م	_		6		g	9	-		_	_	_	_	$\overline{}$	_	181	_
47	Ms. Ghanwat A.R.	,	2	3	4	5	6	2	8	9		-+	$\overline{}$	_	$\overline{}$	$\overline{}$	$\overline{}$		181	_
	Ms. Pawar D.R.	0	_	2		4	_		_	_	8	\rightarrow	$\overline{}$	\rightarrow	\rightarrow	\rightarrow	-	\rightarrow	16 0	_
49	Ms. Lohar K.R.	1	2	3	4	5	6		8	_	10	\rightarrow	-	$\overline{}$	$\overline{}$	\rightarrow	_	$\overline{}$		$\overline{}$
50	Mr. Pawar R.R.	0	1	2	3	4	5		_	2	S	_	10	0	\neg	$\overline{}$	13		15	
51	Ms. Mane S.S.	1	2	3	4	5	6		-	9	_	-	-	13	14	_	_		18 1	_
52	Ms. Patil S.Y.	1	2	3	4	5	6	7	8	\rightarrow	10	$\overline{}$	-	\rightarrow	$\overline{}$	12	$\overline{}$	\neg	18 1	
53	Mr. Storpade R.S.	1	2	3		0	5	4	\rightarrow	0	8	-	$\overline{}$		12	13	14	0	151	6 17
54	Ms. GUTAY A.S.	1	0	2		4	5	6	-	प्र	_	\neg	1,		12	13	14	15	16 1	> 18
55	Ms. Lakmpate 5.5.	1	2	3	0	4	5	6	7	5	0	9	10	11	12	13	14	15	16 1	13
54	Ms. Jadhav P.U.	0	,	2	3	4	5	٥	4	7	8	9	0	(I		13 1	_	_	121	1000
57	Ms. Pice s.s.	0	1	2	0	8	4	5	6	7	8	9	10	11	0	12	3	4	15/1	5 17
58	Ms. Pankandt Y. B.	0	1	2	3	4	0	5	6	7	8	9			11	12	13	0	41	5 16
59	Mr. Blandinge S.U.	1	2	0	3	4	5	۷	7	8			Ш	12	13	4	5	16	15 1	8119
60	Ms. Bhoite s.s.	0	1	2	3	4	5	۷	7	0	8	9	0	1	2	13 (41	듸	6 (4
	Topic Covered							000	ECH	NIC	N. Co.					S	S	2		
	建		1	귂	\exists	寸	1	1	9.1	71	18		6	1					#	#
7210	Initials of Teacher	PT	J: (X	J :(J¢	K	J.	11	10	J:J). K	M	Ju g		W)	ara	ap)	- 17	TEAT

	C: Sul				II.S	·,	S	at _	a:	ra	l.														Yeo	or:	_			
														-	-			_	=							2				% of Attendan
21	22	23	24	25	26	27	28	29	30	31	32	33	34	35	36	37	38	39	40	41	42	43	44	45	46	47	48	49	50	1 10
18	19	20	21	22	23	0	24	25	u	2)	58	27	0	30	21	32	33.	34	35	36	37	38	31	40						82.2
0	_	20	24	3	23	24		26			24	30	31	32	33	34	35	0	36	_		31	$\overline{}$	41					_	91.11
19	20		82	23			_	27							_		35	_	37	33		40	+	42	_	L	_	_	_	93/3
19		_	z		23	_	_	યદ			_	_		_	<u>83</u>	-	34	-			33	_	10	-	L	L	_	<u> </u>	├-	91.11
				23		_	-	-	27		_	_	-	_	33	_	35	_	_	٥	38	-	_	41	_	-	_	-	├	91.11
9	30				ĺ			2)				_	_	_	_	_	31	_	_		31			42	_	_	_	-	-	93.32
2)	7	김				_	26	_			_	30			_	_				_	39			-	-	-	-	-	93.3
8		यथ	<u>ह्य</u>	-	_			27 25							34		36		37			40 39		42 41	-	-	-	-	-	91.11
×)	20	21	_			_	_	25														40		42	\vdash		-	-		93.3
0	19	20	_	22		_	_	21									0				_	38		40	\vdash	_	-	_		88.88
21	-	23	_			_	_	29						_			37			_	_	42	43	$\overline{}$				-		97.7
24	_	23	÷		26			2.8							35	36	3)	3g	39			42					-	_		97.7
_	20	21	2.2	0	28			ય્દ			_	_	-		_	_	_						40				V	_		91.11
<u></u>	Ŋ	ગુર	24		ય			29													_	42	43	_			Pr			97.77
21	22	٥	23	24	25	24	2)	28	29	30	0	31	32	33	34	35	36	0	37	38	34	40		42			,			93.33
0	2)	22	23	24	25	0	26	27	_	_	-	-	_	_	33	34	32	36	37	38	39	40	41	42		17				93.3
18	19	20	_	22	$\overline{}$	24,	25	-	_	_	28	_	36	31	-	-	34	_			_	39	$\overline{}$	41						91.11
2)	_	-	-	25	_	-	-	29	-		32	-	34	-		_						42		_		4	_			97.7
<u>12</u>	٥	18		20		1	23		٥		Z		28				31					32	-	37	327	_	_	_		82.2
				_	_	_		29			100	\mathbf{r}	1	T										45	-	-	-	\dashv	-	100
1		23	_	 	-	-	28	-	30	31	30	<u> </u>	34	-	38	-	38 34	_		41 87	0 35	42	43 40		\dashv	\dashv	-	\dashv	-	97.77
8	_	20 21	_	22 23		24	25	-	_	28	$\overline{}$	29 30	_	╁	-	34	-	32	36	シ 3シ	38	_	40	$\overline{}$	100	-	\dashv	-	\dashv	91.11
7	20 20	-	7 <u>2</u> 21	57	23	_	26	26	-	2.g 2g		30	-	32	-		_	36		<u>38</u>	_		_	42	\dashv	\dashv	-	-		93.33
8		20	_	-		24	_	26	0	-	28	-	-	_	-	33		31				34		41	\neg	\dashv	1			91.11
18	0	19	20	21	22	23	24	-		-	_	29	_	30	_		33		_	36			_	40						88.88
0	12	18	19	20	-	72	23	-	25	-	26	2)	28	24	30	31	0	32	33	34	35	٥		37			77	-		82.2
20	21	_	23	24	25	26	25	28	29	30	0	31	જી	33	34	35	36	37	38	٥	39	40	41	42						93.33
8	19	26	21	Dr.	ಇ	24	O	25	26	27	28	29	ၷ	31	32_	33	0	24	3 2	36	37	38	39	40					-1	88.88
					•						•						i.								E -					Average of Lecture Attendance
	,				•							. 1								1			,							Average of Percentage Attendance
j.	1.	70	J	 	1.	1	1	1,0	1	†.	f.	- K	+	ナ	ナ	<u>ナ</u>	ر ان	<u>f</u> .	4	1	干		10	+	- 1	2		2	2	Name and S of Principa

Yashoda Technical Campus Satara

The	eory Attendance														l ' em						чI	•
	Class :									_		_	_			F						-
		==								,											٦	ſ
	the second has	Date																				
Roll	Name of Student	മ്													L		_		_			
No.				=	=	=	5	.6	7	8	.9	10	11	12	13	14	15	16	17	18	19	ŧ
	Lecture N	VO.	1	2	3	4	=	=	=		7	_	9	_	+-	0	12	13	14	0	15	ł
61	Mr. PAWM S.S.		0	1	2	3	4	7	-	5	8	0	9		11	12	13	14	15	16	3/2	,
62	Ms. Dhavale P.P.		_	2		0	4			7	_	9	_	11		12	13	14	15	16	5	t
<u>63</u>	Mc. Dhumil P.B.		0	1	2	3			_	7	8		_	11	-	13						
54	Ms. Gadhave D.S.	_	1	2	3	4	0			7	8				12							
(5	Ms. Karne L.S.		1	0	2	3	4	5	6	\forall	1	_							_			1
26		<u>. </u>	\Box		0			-	6	7	8	-	0	10	11	12	13	14	15	16	15	ţ
57	Ms. Pusari S.R.		닏	2	-		4		_	-		8	_	_								
38	Mr. Sayare D.V. Mr. Sawant 4.5.		0	1	2	_		<u>s</u>						8		10						
70	Me. Vanjati P.R.		0	0	_	$\overline{}$	30	4	_	5			9	_	-	_				15		-
-	יייייייייייייייייייייייייייייייייייייי		$\mid \dashv \mid$	4	-	د	٥	4	2	-	\dashv	9	ᅦ									·
	7	_	\vdash					-		\dashv	\vdash	ᅥ	\dashv	\neg		\neg						1
- l			\vdash	\vdash		-		\dashv	\neg	\dashv	7	一	\dashv		7	\neg						1
\dashv			\vdash			-	\neg			ᅥ	\dashv	7	7		\neg	\neg						Ţ
\dashv			Н	\dashv		\dashv	_			\neg	\neg	7	\exists									Ţ
\dashv			П			\dashv				\dashv		\dashv	\neg									1
			П							\exists					•			-	-',)("	HTX.	97	J
													- 1								4	J
						\Box	\prod									\Box						
		ì	1									\prod						\Box				ſ
I						$ \bot $	4			\perp	\perp	\perp		\perp					\bot			1
\int					\perp		\bot	\perp	$ \bot $	\perp												
			\dashv	\dashv	\dashv	\dashv	\dashv	_	_	4	\dashv	\perp		\perp	_							
\perp			4	\dashv	4	4	4	_	_	4	\dashv	4		\dashv	_							١
\perp		_	\dashv	1	\dashv	_	•	\dashv	4		\dashv	4	4									Ī
\bot		\dashv	_	4	4	4	4	_	N.	_	\dashv	4	_	\sqcup	\dashv	\bot						
\perp		_	4	4	4	4	4	4		4	\dashv	\dashv	_	1	\dashv	$ \bot $						
+		\dashv	4	4	4	4	4	\downarrow	\dashv	4	\dashv	4	4	\dashv	\dashv	\perp						
+		- -	+	4	1	1	4	4	4	4	4	_	4	_		\bot	_					
+		_	4	4	4	4	\downarrow		\dashv	4	4	4	4		_	$ \bot $						
	· •													-								
										1												
	No.				2																	
1	Topic Covered				•																	
	Ď.			Y																		
		.																				
										380	HNI							()	9			
╀		+	+,	+	+	+	+	4	13	7		X.					S	Ø	~			1
•	nitials of Teacher	4	- 14	٠Ш		11.	L		12	6-	75	7F \ [6]	6	1	1	DI	K.E	$G\Pi$	CAR	1	1	1

_	Su	ıbje	ect:	_	_		_	_	_									1						•	Yec	ır :	_	_		
21	22	23	24	25	26	27	28	29	30	31	32	33	34	35	36	37	38	30	40	41	42	43	44	45	46	47	AR	49	50	% of Attendance
7	18																					36		0	=	=	=	=		32.22
ġ	20	21	32	23	0	24	25	26	2)	20	24	3	લ	72	33	3	21	52	33	34	37	36 31	10	1	-	 	-	┝	-	91.11
_	20				24	25	26	20	28	29	30	31	0	32	33	34	25	34	3 8	30	82	40	41	42	-	\vdash	 -	-		23:33
9	0	20	2)	52	23	24	25	26	25	28	29	30	31	32	33	34	85	31	27	30	7	37	40	41		-	\vdash	\vdash	\vdash	91.11
9	20	ध	22	23	થ્ય	25	26	2)	0	28	29	30	31	32	33	0	34	35	36	32	38	39	40	41		\vdash	-	\vdash		91.11
_		\vdash	_				_			4	0								7				-	<u> </u>	-					Y D
9	20	21	22	٥	23	24	25	26	2)	28	29	8	31	32	33	34	31	36	0	37	38	39	40	61			\vdash			91.11
7	B	19	20	21	2	0	23	24	25	26	0	29	28	29	30	31	l٥	32	33	34	3~	36	٥	0	72					80
6	12	18	0	19	20	শ্ৰ	22	23	24	25	26	2	28	0	29	30	31	32	33	34	0	35	36	37	-					82.22
6	0	19	20	2	22_	23	24	25	26	2)	28	0	29	30	31	32	33	34	0	35	36	32	38	39		1				86.66
																											- 5			
-														0.1																1
Ä																-					-				*					Î
L								_	_								,													19 9 1 2 1
a y																														
								_	_		_	_	Ţ	_																10 m
Ź.							_		- 1			L.	_		L	L	_												Ш	
() ()								_	H 7	_		_		_		_	_								_	_			Ш	
_								12						_		_	_					_						-		
	_		_					_	_			_	_	_	_	<u> </u>	-													
	_		_							\Box				_		_	-	\vdash				_						_		
1	_		_		\dashv	_								_		_	_		_				-		\vdash	-		_		
	_		\dashv	_	_	_							_		_	_	_	\vdash	_	_	_			\vdash	_	_	_		_	1000
1			\perp		\dashv	_						_	_		_	_	_		_						-	_	-	_		3-3-1-
4		\dashv		_	_	_					-	_		_			_	_	_		_		_	\vdash		-	-	-	⊢	1.484
1	_	_	_	_		_			_		-	-	-		_	-	_	\vdash	-	_		-	\vdash	-		┝	-	\vdash	-	
1		_	_	\dashv	_	\dashv			_		-1	\dashv	-		_		-	\vdash	_			-	-	\vdash	-	-		-	\vdash	1 401
1	\dashv	\dashv	_	_	_	_			_	\dashv		-	-	_		_		\vdash	-	_	_	-	H	_	-	·	┡	-	╀	
4	_	\dashv	_	4	-	_		\dashv	\dashv	-	\dashv	\dashv	-	_	-	_	_	-	_	-	-	-	-	<u> </u>	┢	-	┝	┝	╀	
1	_	_	4		-	4	_	_	_			-	-	-	-		- (-	_	1		-	-	 -	\vdash	-	-	-	\vdash	Average of
	١		-		•			1	1.			į					j.		4	4							,		1	Lecture
4					,		ì		1		, 1						. +		,	1					71	١.				Attendance
And Section		,			·l	1						.																٠,٠		41.01
All Same	٠,									,	:	.						i				1				1				Average of Percentage
î,			· t		-		,	·-			Ì	` [1		•		,		19			in the	1					1	Attendance
1	·	-				.				-				: }					u Tu									1		91.46
	J												1				1		, 1			_		Ι.		_	١,		100	sani 6
4	ᆜ	\vdash	ᅴ	ᆛ	-	\dashv	\dashv		늰	\dashv	-	귀	\dashv	+	귀	$\overline{}$	-	-	+	-		F	1	-	1	K	+	1	1	Name and Sign
: }	1:1	+	$\dagger d$	41	4.8	† }	11	十.1	十	∱. ∤	+1	1.1	44	+1	71	+1	M	Ť	10	FS	100	1479	1	11:				10	10	of Principal

Yashoda Technical Campus Satara

Γhe	ory Attendance								Y	as	h	0	da	a	T	'e	cl	11	li(Ca
	Class: D B. Phorm				,			-		1					1.:		<u>VI</u>	<u></u>		
			$\overline{\cdot}$		3 6	1		-	13	3	13	3							_	3
Roll No.	Name of Student	Date	2010100	2/10/07	27/8/22	291812	21812	101912	12/8/2	1619121	191912			261912	3019122	311012	711012	251012	101012	14/10/20
	Lecture N	No.	1 2	3	4	5	6	7	8	9	10	11	12	13	14	15	16	17	18	19
25	Mr. Shedmyke A.C.		0 1	2	ر ع	<u> </u>	5	6	7	8	9		_	-	-	14	•	_	D	-
53	Ms. Rao V. M.		1 0	-	-	4	_	۷	7	8	9	_			13	-	_	16	+	18
51	Ms. Mane S.S.		1/2		_	+	_	٤	2	8	9	$\overline{}$		_	$\overline{}$	_		16	-	_
56	Ms. Jadhay P. U.		1 2	-			-	2	8	_	9	-	11			14		_	_	18
8	Ms. Pansande Y.B.		0 1	2	. 3	4	٥	5	6	7	8	0	9	K	11	12	13	14	12	0
		-	-	╀	+	_			\dashv	-	\dashv	\dashv	\dashv	-	-	\dashv	-	-		
\neg		\dashv	- -	╁	+-	-	-		\dashv	-	\dashv	+	+	\dashv	\dashv	+	\dashv	-	-	_
		-	+	+	╁		\vdash	\dashv	\dashv	\dashv	\dashv	\dashv	$\forall t$	7	\dashv	\dashv	\dashv	7	7	_
		+	+	十			\vdash	ᅱ	-	\dashv	+	7	#	7	\dashv	\dashv	\dashv	\dashv	\dashv	
			_	\top	\vdash					_										
				1										t	\Box	\Box	\Box	\Box	\Box	
-									\perp	\perp		4	\perp	_	_	4	4	4	\dashv	
\dashv		_	\bot	L			\dashv	_	\dashv	4		4	+	_	\dashv	\dashv	4	\dashv	\dashv	
-			+	┞	\vdash		\dashv	\dashv	\dashv	\dashv	-	\dashv	+	-	\dashv	\dashv	-	-	\dashv	_
\dashv		-	+	+	\vdash		\dashv	\dashv	\dashv	\dashv	\dashv	\dashv	+	\dashv	+	\dashv	1	\dashv		
			+	├	Н	\dashv	+	\dashv	十	+	╁	\dashv	\dashv	\dashv	1	\dashv	\dashv	\dashv		_
		_	╁	\vdash	Н		\dashv	寸	十	\dashv	十	寸	\dashv	7	ヿ	\neg				
												\Box								
	_	_	\perp	L	Ш	\perp	\dashv	4	4	_	_	\perp	_							
			_	Ļ	\sqcup		_	\dashv	\dashv	4	_	4	4			_				٠
_		_	+	L	\sqcup	_	\dashv	4	4	4	4	4	4		_	_	_		\sqcup	
			+		H	•	\dashv	\dashv	-	+	\dashv	\dashv	-	_	\dashv		\dashv		\dashv	_
\dashv			+		H	\dashv	\dashv	\dashv	+	+	+	\dashv	-	\dashv	\dashv	-	_		\vdash	_
-		\dashv	+	-	Н		\dashv	\dashv	\dashv	\dashv	\dashv	+	-	\dashv	-	2	\dashv		\dashv	_
\dashv			\dagger	Z.	П		7	\dashv	3		十	+	7	\dashv	-	ī	\dashv		\vdash	\neg
			1	1				寸		\neg	2	7	\dashv	\dashv						\neg
\neg		٦,			4		7	į	र्ड	7	\$		\dashv				7			
	<u>e</u> d	P. Ans	50				*	1	7		3		5	4	-	}	8			
1	Topic Covered			\\\\\\\\\\\\\\\\\\\\\\\\\\\\\\\\\\\\\\	اما		7	Arg. Instra.	Reagont/chami	Ш	1 & Mongraph	П	Expeniments	3		ne	Speaking hotometr	,;		
	0	<u> </u>	4	골	BAIR Byp.		4	\$	8	\parallel	4	-	3	3	3	五	de		1	3
	Q		2	Re	13,5		20	90		1]	2	1	ε	3	\$		benads	speam
		40	1	\$	å	م	3	E	2	٦	3	\parallel	ď	3	54 N	37	8	HPLC		- 1
		MI. Gar	19 कि	Inho to Regulations	M2!	FP	Callbra 15 OF GALLWARE	alliber nop	Do noge	ICA	Aralans	11	M3:	nshy. Hanelling	Petentometer	Conductoritymeter	3	争	3	5
\dashv		- 	 _	<u> </u>	≥	,	A	Y	1	7	10	+	=		771))) (F)	씕	1	十	士
	Initials of Teacher	47	:17	H	170	T:(10	Tr	1:1	4:4		to	ŧd	17	14	11	11	T.\$	I	

3			ct:	3	3	3	3	4	3	3	3	3	6	3	3	3	3	6	3	3	(15	5 H	2	ea	r :				- 23
21/01/2	22/10/20	281101h	2911012	31/10/2	411112	711112	11/11/22	141112	1411122	1811112	21/11/22	2411/20	26111122	2811112	といっと	ड्यायक	वामय	101142	7	13/1422										% of Attendance
2	22	23	24	25	26	27	28	29	30	31	_	_		35		37	38	39	40	41	42	43	44	45	46	47	48	49	50	
20	21	2	ر2	0	24	સ	24	22	28	थ्य	30	31	32	33	34	37	34.	32	38	341	-	=				-	4	4	臣	96
20	21	21	23	24	25	36	2	58	29	30	0	31	32	33	34	35	36	37		अ	-	_	_	7		1	4	4	113	96
20	24	_	23				೭೨		I	30							37	38	37	40	-		=	>)	4	·	the	96
20	_	-	_							30					94		36	37	38	39	-			ウ		1	4	4	Hs	96
12	18	M	0	20	21	21	23	2,	0	25	21	25	28	0	29	30	0	31	32	0				\Rightarrow		1	2	0	135	80
_	<u> </u>	┞	_				_							_													_	_		
_	┝	╀	\vdash	Н	_	_	-		_	\vdash		_	-	_	_								_	_	_	_	_	\vdash	\vdash	
_	├	╁				_	\vdash	Н	_	\vdash	_	-		7	-		-						-	-	\dashv	-	_	7	\vdash	
3	┝	\vdash		-	_				\vdash		_	-	-	-	-		_	-	-	-	\vdash	_	_			.77	_			
	\vdash				_				\vdash		_	\vdash	-	-	-			-		_		_				_			\Box	
	\vdash											-		\vdash	_			\vdash				,					y .			
	Γ												Г									7	1							
																					11	1								
																									- lu					
												L									Ш					_				
						L		L	L	_	L	Ŀ	L	_	L	_	_	L	_		Ш			Ш	_	_				3 6 40
L	L	\perp				L			_	_	L	_	<u> </u>	_	<u> </u>	_	_	-	_	<u> </u>	\vdash	_	_	\vdash	7	_				-1
_	L	\vdash				_		<u> </u>	_	<u> </u>	_	_	┞	-	-	-	_	├	-	┝	\vdash	_	_		-	_	_	H	\vdash	
_	L	\vdash	_	_	_		<u> </u>	_	_	-	-	-	\vdash	┝	\vdash	-	-	\vdash		_	\vdash			-	-		_	\vdash	-	
_	-	╀		_		-		\vdash	-		-	-	┝	1	\vdash	╁╌		\vdash		_										, re
_	├	╁	\vdash	-	-	-	\vdash	-	-	-	 -	-	\vdash	一	\vdash	一	H	\vdash				7,	h							
,-A	├	+-	\vdash		_	┝	-		-	-			一	T	\vdash			Г						+1						
1	┝	╁╴			_	-		\vdash					1,	\vdash	Γ		21,		2 11											
_	┢	\vdash		,	7					7		7	Γ		1			14		=					1					1
	\vdash	1																						_				上	1	
ī		\top					·			- 1					L		_			L		_	L	<u> </u>	L	Ŀ			丨	11000
												L			L	0	L	L	_	L	_	_	L	_	L	L	_	╄	+	
1					8						L	L		_	_	- 1	_	_	<u> </u>	-	-		┡	-	┡	┞	╀	╀	╀	. Average of
				l,	•	١.	고		王								١,	Writting	١.	Report			-0			ľ			1	Lecture
	١	-		l i	32	١ı	3	3	٤						5	P		13.	П	\$			Ţ.			١,			1	Attendance
5	Speaken.	4	11		불	Ш	Q.	કું	20	J	2	7	E	3	4	SOP	Ш	2	П	90	0						1		١,	139.2
20000	2				uryruadad	[1	Mq! Int. of Results	Handling	Cordu. mem	HPLC	nt.of tpeaks	Speaky.	8p eartra	Speaked	speama	DO		Report	1	۲					1	1				Average of Percentage Attendance
4	2	\$	13	7	4	٦	1	£	ندا	I	17	9	l .						П	Submation	1	, .		1	1	1	Ι.	L		
7		ج ا	11	1)			=	Ī	ž	\	0	IR	2	8	MALE	parph	П	15	IJ	3				1	1	ړ	L .	D		52.8%
MAL	10 DSC	3	1	۱′	SOF	1	34	Ins In	PH MC.	Š	12	H		NmR	Σ	2	Ι'	MS	1	35				br	1	P	/LN		R	rdasar
J	古	1	1	口	İ	T	工	I	I	I	1	I	II.	1	I	II.	4	II	H.	X	&C	IN/			T	Ť	†	Ť	1	Name and Sig
IJ	Ψ	47	11	η,	V	Ţ.	h	Ŋ,	Ь.	7	N.	1.	Λ,	η,	7	17	7	17.	h.,	No.		757	1,6	ASIA MARIA		L	L	Ť	26	of Principal

P		15	14	13	12	=	5	0	8	7	6	5	4	ω	2	1	NO.	Sr.	S	Ac		
sharge harge	- hasint	Introduction to Gas chromatography	Demonstrusion of HPLC	ext. of CIT & SO4" by Nephelotrabildometry	Estimation of Sodium by Annephotometry	Estimation of Dextose by Colorinatry	Quenching of Anilline by nibrating mixt	seperation of sugars by TLC	Identifican of A.As. Mixt by CPC	Qualitysize analysize of mixt of A.As. by APC	Assay of Paracetamol & Ibyproper tob by similed methological	Assay of paracetamol tob by calin curve method	Y. Paristy of Para. tab. by std. abs. Value method	Periontage Punity of Para. teb. by Singli Pt. st?	Effect of solvent on absorption maxim	DELBAMINATION OF AMAY OF PARACELATED SOLD		Niewo of Dispersion	Class: N B. Pharm, Sem - VII	Pacademic Year. 2022-23		
HOD / Academic Incharge	+	12/12/22	5/12/12	28/11/22	2/11/22	14/11/22	7111/22_	31/10/22	17/10/20	3/10/22	12619122	191912	12/9/22	51912	2918122	22/8/22	Batch A	م و		Practical		189
nic Inchar	twishut	13/12/22	6 12122	29/11/22	22/11/22	15/11/22	111122	25/10/22	1811012	11/10/22	27/19/22	2019122	13/9/22	619122	301812	23/8/22	Batch B	Planned Date	•	l Plan		
ge		14/12/22	7/12/2	3011122	23/11/22	16/11/22	911122	2/11/22	19 110122	12/10/22	28/9/22	2/19/22	1419122	7/9/22	2418122	17/8/22	Batch C	Θ				
		12/12/20	5/12/2	2811/22	_	1411122	14/11/22	31/10/22	10110122	3 10 22	26 19122	1919122	1219122	5/9/22	24/8/22	22/8/22	Batch A	, m	Non	Subject:		D
		13/12/22	E (21/8)	29/1/22	22/11/22	15/11/22	1/11/22	1/11122.	11/10/22	4/10/22	27 9 22	2019122	1319122	6 19122	3018122	3018122	Batch B	Execution Date	Name of Teacher:	ect: IMA		
Principal	(Q)	7/12/22	7112/22	30/11/22	23/11/22	16111/22	911122	2/11/22	12/10/22	12/10/22	28 9 22	21 9 22	1419122	7191252	2418122	17/8/2	Baich-C.		Yer: Dr. A IX	3P70		
The state of the s		9	Ą		-	Ţ	Ą	9	9	<u>.</u>	4	Ą	À	1814Op	67	M C4/	Shewro	sign.	1 1	JA SALAN SALAN SALAN	TOR Ical Car	mpus

			_			_	·	_	+;	ra	1	Δ1	te	'n	d	ar	اC(مد	9														\
	ubject IMA (BP7		D'	1								T\/	. 1	5,	Pr	١,	Э С	~ /	<u>- 7</u>	II		E	at	tcl	h :	_	_	A	_			
S	ubject IMA (BP7	<u>05</u>	4	لي) بلمہ	ڄ Cla	122	<i>।</i> । না	t T	<u>र</u> ी	7	d ET	1	1	1	4	1	Τ	Τ	T	T	T	T	1	٦					28 29	_	_
		Date	72/8/2	5	191	191	19	619	3	10115	1	=	3	5	<u>= 53</u>	5	7															
Roll	Name of Student			3	5	=		4	7	=	<u> </u>	=	=	2	13 1	4 1	5 1	6 1	7 11	3 19	2)2	1 2	2	23	24	25	26	27	28/20	H	m
No.	Place		₩			4	2	위	'	9	3	10	<u>'</u>	12	13 1	4	Т	1	T	T	T	T	T	1					Ť	7	130	$\overline{}$
1	Ms. Pawara A.		╌	2	-	7	-	-	쉬	-	ᆉ	1	10	1	12 1	31	4	T	T	T	T	T	T						\sqcap	+	╀	1
2	Mr. Bhosale Vi		0	<u>'</u>	2	-	1	`		ή,	1	ċh	,	2 1	13 1	41	s	1	T	T	T	T	T	1				1	H	+	+	9
_	Ms. Deshpande S.		1	2	3	4	3	<u>"</u>	$\frac{1}{2}$	<u>*</u>	1	6	, ,	1	13 1	41	5	1	1	1	1	T	T	7					H	+	╀	1
4	Ms. Chuan A.R		1	2.	9 >	4	-	;		_				_	_	_		T	1	T	T	T	T	7				-	H	+	╀	1
	Ms. Deshmukh S.1		+-	-	3	4	2	-	-	,	7	2	11	,	12 1	41	7	╁	+	T	T	†	1	7					H	+	╀	1
	Mr. Javanjal C.R			2														\dagger	†	†	t	t	t	1	_			\vdash	H	+	╀	1
	Mr. Dhavale P.1		1	2	3	4	5	6	2	8 (1		11	-	13	7	╬	十	+	十	\dagger	†	\dagger	1	-	-		-	H	+	╀	ļ
	Mr. shirde P. K		1	2	3	4	S	6	2 5	8	4	19	''	2	<u>`</u>]	+	+	╁	╁	+	+	\dagger	+	-	_	Н	\vdash	Н	+	╀	ļ
	Mr. Deshmukh S.	K.	1	2	3	4	5	6	7	8 4	3		'' '	2 1	31	41.	7	╁	╀	╁	╁	╁	+	+	\dashv	-	Н	L	Н	+	+	1
_	Ms. Gaikwad S.				_		_	_	_	_			۱۵		_	_	_	╀	╀	╀	╀	+	+	+	-	_		L	Н	+	\downarrow	Ŀ
-	Mr. Jamuade V.		-	-	-	-+	-	-	-	-	-	_	n r	_		_		-	╀	╀	+	+	+	+	-	-		H	Н	+	\downarrow	1
2	Ms. sheke V. R	_		$\overline{}$	-	\rightarrow	\rightarrow	-	-	-	-	_	1	-	-	_	_	╀	╀	╀	1	\vdash	+	4	4	4			Н	\downarrow	\downarrow	1
-	Ms. Adsul K. R				3		_					_	11				_	L	L	\perp	L	\downarrow	1	4	4	_	Ц		Ц	\bot	\perp	
4	Me. Maske H.		_			_	_	-	_	_	_	_	_	_	_	_	_	L	L	L	L	L	1	4	4	_			Ц	\perp	\perp	9
5	MT. Yuday S.1		-	_		-	_	_	_	_		_	nlı	_	_	_	-	L	L	L	L	L	L	1					Ц	\perp	\perp	Ŀ
6	Mr. Jaighde S.		1	2	3	4	5	6	2 :	8	9 1	01	1 1:	4	3 10	11:	1	L	L	L		L	L	1		7					\perp	ا
7	Mr. Patil S.J		_	2									di												Ţ							
8	Mr. Kadam N.1		1	2									cl																		Τ	9
-	M Pisal T. B		1	-									1 17								Γ		Γ	T			100		П		T	
_	Mr-squant Pr		,	2	3	4	S	6	2 8	3 6	9 1	ام	11	2 1	3 1	413	₹ <u></u>		Γ		Γ	Γ	Τ	1					П	T	T	T
-+	Mr. kamble P.		1	2	3	4	5	6	,	8	9/1	0 1	11	41	13 14	115	-	Γ	Τ	T	Γ	T	T	†	7				П	\top	T	T
_	Mr.Jadhav R.		1	2	3	4	5	6	7	8	7 11	اه	11	2 1	3 14	115	+	T	T	T	T	T	t	†	1	٦			Н	十	T	1
3	Ms · Pathan U.	5.	1	2	3	4	s	6	7 2	3	11	01	1 12	2 (31	, 19	+	T	\vdash	╁	1	t	t	+	7	٦		_	H	+	t	
\perp	4.00							T	\top	T	T	1	7	T	+	T	T	T	T	t	t	+	t	+		-			H	+	t	t
1								T	T	T	T	1	7	\dagger	+	T	\dagger	\dagger	T	+		+	\dagger	+	+	-		_	H	+	+	t
1	ed = A				7			3	T	1	7	\top	1	1	1	\dagger	+	\vdash	╁	╁	┝	╁	╀	+	+	-		_	H	+	十	t
					, methe	Dethod	Colibra Curve Method	5 . Da. 17. H	ı			1	1		Chapter or use a quinch					1	١		1		·				Н			١
				Ì		2	Σ	è			,	زار	2		5								ı	١						-		١
		red		ţ		2	2	4	ار ا	וויי	7 1 1 6				Ŷ.	ı		1					١	١					.	5	1	١
1		Ve	> may	offere		· Walme	3	"	٤١	U	- {	٤I;	Lord on the fact		0	زار							١							ŀ	7	l
		ŭ	۲	2	V	?	٤	2	1	1	IJş				١	JI			İ				١	١			1				П	١
		Topic Covered	ì	ابد	single pt	₫.		1 + Pacs		. ;	4 9	ا ٥	. 14	1	1		1	-	74				١									١
		۲	00	ક	"		إذ	7	3		יול מיני	2		ŀ	Ί.			1		1	,	1	1	١		4			П		1	1
ı			4	Solvent	AECay	7	2	4	4 ₹			٤١٤			V24 .					1.			I	١					П			l
			Oct	N	\$	3	3	2			5	The state of the s	1000	<u>د</u> ا د									١	1		•			П		1	
	Initials of Teacher		ij	#	1	计	4	٢	1	1	19	1	16	١	7 8		3												П		L	1
6.			ب	71	1.[14	Ľ	4	41	4	ij	4	1	4	4	H	1	1	T	1	+	+	\dagger	+	+	-	Н		H	T	L	L
	Avinach M. Bhe						_											-	_	_		1	\perp									-

Name and Sign. of Teacher

Academic Incharge



Attendance L

Yashod Attendance Satara

•	ubject IMA CBP705	ار ا	ر.	لم	Cl		4	Sę	m.	:_	D	2	B	- 7	h	حک ر	em	-	Ø			Ва	itc	h:	_	_	_	E	<u>5</u> —	_	_	
ر ااه	ta C	30181	18/4	6191	13/4/2	201912	27191	1912	1) 101	11112	11112	11151	11172	2911113	612	131म्					_	_	3	22	24	25	26	27	25	8 29	30	% of Attendance
10.	Practical																16 1	7	18	19	20	21	22	23	24	20	20	۲	f	3 29	f	100
6	Ms. Adsul H.C.	<u> </u> -				5											\dashv	+	+	\dashv	-	-	\dashv	_	Н	-	-	1	t	T	T	100
5	Mr. shedmake A.C.	1	2	12	4	5	6	7	8	9	10	-	12	13	14	15	-	+	\dashv	-	\dashv	\dashv	\dashv	_	Н	-	H	r	T	T	Γ	100
5	MAY, MAINWALL	Ļ	5	13	4	5	6	7	σ	9	10	= :	12	13	4	15	+	+	+	+	+	\dashv	\dashv	_		_	T	r	T	T	Γ	100
1		•	-	_	_	5	_				_		_	$\overline{}$	1	$\overline{}$	+	+	+	+	+	7	7	_	Н	\vdash	Γ	Γ	T			100
7	Mr. Nikam A.S.	-	_	_	1	5									_	$\overline{}$	+	+	+	+	+	1	-	-			Γ		Γ	I		100
П	Ms - Rao V. M.	•	•	-	-	5	_				_	_	_	_	_	_	+	+	+	+	7	1	7	7	\exists		Γ	Γ	Γ		L	100
コ	Ms. Shelke s.s.		╌	1-	1	-	-		_	\vdash	_		-	-	-	-	+	+	+	+	+	1	7	7			Γ		Γ			100
	Mc. Lokhande R.S.	1	-	+	+-	5		_	_	$\overline{}$	-		_	_	_	_	+	+	+	+	+	7	7	7								93.33
-	Ms. Randive S.S.	19	2	0	3	4	5	6	/	ζ K	7	10	11	14	1.		+	+	+	+	+	7	7	7	7							100
3	Ms. Kulkurni C.P.	1	12	3	14	12	6	/	8	4	10	"	12	2	14	12	+	+	+	+	+	+	7	7	7					$oxed{\Box}$		100
	Mc. Sathe K.A.	1)	12	15	14	۱>	0	'	8	٦	U	"	12	12	7	"	+	\dagger	\dagger	+	+	7	7	7	7							100
-	Ms . PO 1 1 111	1	2	3	4	S	٥	7	8	1	0	100	12	2	7	13	+	+	\dagger	+	+	7	7	7	1				L	Ц		33.37
;	Mr. Sakpal Sin.	P	2	3	0	4	>	5	0	0	12	10	12	12	14	7	+	+	†	\dagger	7	7	7						L	Ц		100
1	MG. Shinde P.C.	+	1-	3	4	S	6	-	0	7	10	1	12	12	14	15	+	\dagger	†	+	7	7	1						L	Ш	_	100
١	Ms. shinde A.A.	<u> </u>	2	3	14	2	6	-	0	9	10	,	2	B	16	15	十	†	†	T	7	1							L	Ш	L	100
Т	Ms. Gadade P.M.	1	2	>	14	3	6	1	0	4	2	-	12	13	14	15	+	†	1	1	7								L	igspace	_	100
5	Ms. Muhni S.A.)	2	3	14	5	6	1/2	8	9	2	11	12	13	14	ıs	\top	7	1						_				L	\perp	L	100
	Mr. Desai R.P.	1	2	3	4	5	6	5	9	4	20	=	12	2	4	5								1		_		Ц	L	\vdash	┞	100
1	Mr. Kadam R.S.	1	12	3	4	l	-	\sim	Q	0	10	11	12	131	14 I	(5)							_						L	\vdash	┞	100
3	Ms. Mane M.R.	1	т—	1		5	0	2	Q	9	10	11	12	S	14	15					1	\perp	4	\rfloor	_		L	L	Ļ	╀	┞	100
1	Ms. Garade A.J.	1	2	_	_			>		9	Ø	11	12	13	14	ıs				\downarrow	1	1	4	4	4		L	L	L	\vdash	┞	100
5	Ms. Jagdale P.V.	1		3	-	5	6		8	9	10	11	12	(3	4	15			1	\downarrow	1	\downarrow	4	_			L	_	H	+	╀	100
4	Ms. Jagdale P.V. Mr. Kekede S.A.	1	2	3	4	1	-		٦	Ť									1	\downarrow	1	1	4	4	_		L	L	╀	+	╀	-
1		L	-	H	┝	Н	-	\dashv	7	7	7	7						\perp		1	1	4	4				L	L	Ļ	\dotplus	╀	
		L	L	P	L	0	3	\dashv	7	7	7	7		7						١									١			
T				. method	P	Method	, methe						7	Nepheloturbidonisch																		
				3	Atc. Wilme Method		3	١	١			ट्टी	36	400		1	1		1													
١	-			549	me	(aliber arve	N D	1		J	AMILIA	Colonimen	اع	द्र		١	1		١	1									١,			
	rec	3	-	+	341	3	- 1	4	5	77	3	3	3	F		1	1	1	1	1	1									1		-
	9	ξ	9	e	₹.	2	4 4	۲	٦			9	200	륍	HPL	ıإب	1	١	1	1	-1	İ						1		1		
١	Topic Covered	1	OMEG	single pl	¥	9	+	1	ار	된	90	1	اج	ž	I	2	1				•							1				
	pjd		. 1	Š	6		+ 179	انے	از	Seph suggine	되	e e	ا "	ان	1	ı												1				
	٩	0	solven	ı	ı	*	7	4	V V	व	Guthhin	Dextroc	6	1505	2	8												1				
	44.1	4	5	3	3	Ascan	र्	آم	3	ڇ	ई	3	Sodywas	7	Demo	328											-	1				
		130	So	Accord	1	¥.	15. E	ध्र	8	Зķ	Ó	۵	ક્ર	힐	의		\perp	4	4	-	4	4	_	_		L	H	\vdash	+	十	H	
	The second second	1	-			4	7	4	정	11	71	10	1	M)-	1	\perp									L		L	느	上	느	<u></u>
	Initials of Teacher	#	U	کل	172	ПĀ	צנ	1	ت		-								A STATE OF	(C)	IN7	E C	0	A	vg	of	ı	S		12	46	919
	Avinge M. Bhoune and Sign. of Teacher					٠ (_	1	-	· ·		_				,	_ (Ns.	3	-		X	C	A.				ice	: 4	9	D)	
	Trister			1	4	der	\	J	*1	21	М	ŗ				1))) nci	5	7	57	5	7	13		vg (ce	DI	19	9	7022

				20						7	$\overline{\Box}$	•	7	· P	h	ng , s	261	•) •	7 -	11		B	ato	:h	: _		(ے		_			
Sı	ibject IMA (BP705	7	ړ,	1	Clas	25	72	'n en	<u>J</u> .	:_: 	4	بلم	4	4	1	4	_	_	\neg	_	_	Т	Т	Γ	Т	Τ	Т	T	Т	T	T	T	-
Roll No.	Name of Student O	- 171917	5 241917	21412	4 141917	21912	9 1231917	7	0 121612	21412	2111610	1 15113	1153112	1130113	14	411/15	16	<u>-</u>	18	19	20	21	22	23	24	2!	52	62	77	28 2	29 3	30	% of Artendance
47	ALC Chambrat A.R.	l I	2	3	41	5	6 I.	71	8 [ч	w	"1	14	13	'7	'		_		_	L	_	_	-	-	┼-		+	-	+	+	4	100
	MAD DALLY DIR.	ı, I	2	3	4	51	6	기	8	9	10	Q,	15	13	14	15		_	_	_	L	-	-	-	╀	╀	+	+	4	+	+	-	100
	Ms. Lohan K.R.	i	2	3	4	5	6	,	8	9	10	11	12	13	14	15		_		L	L	L	-	-	╀	╀	+	+	+	\dashv	+	-	100
	Mr. PAWAY R.R.	1	2	3	4	5	6	7	8	1	10	ıı	12.	13	14	15		_		L	_	L	┞	-	╀	╀	╁	+	+	┥	\dashv	\dashv	100
	Ms . Mane S .s .	1	2	7	4	5	6	2	8	1	10	11	12	13	14	15			L	_	-	-	-	╀	╁	╀	╁	+	+	\dashv	\dashv	-	100
	Ms. Pabl S. V.				4													_	_	L	L	╀	┞	╀	╀	+	+	+	+	\dashv	\dashv	-	100
_	Ms. Whorpade Ris.	1	2	3	4	5	6	7	8	7	10	11	12	13	14	15		L		L	L	1	╀	-	╀	╀	+	+	\dashv	\dashv	\dashv	\dashv	100
	Ms. Gurary A.S.	1	2	3	4	5	4	7	g	9	10	1	12	13	14	15		L		L	L	-	-	╀	╀	╀	+	+	\dashv	\dashv	\dashv	\dashv	100
	Ms. Lakhapate s.s.	1	2	3	4													L	L	L	L	1	-	╀	╀	+	+	+	\dashv	\dashv	\dashv		100
	Ms. Jacky P.U.			3												15		L	L	L	_	\downarrow	Ļ	\downarrow	╀	╀	+	+	\dashv	\dashv	\dashv	\vdash	100
	Ms. Pise S.S.	_	_	-	4	\rightarrow	_	$\overline{}$		-	•	$\overline{}$	•	_		$\overline{}$	•	L	L	L	┞	\downarrow	╀	╀	╀	╀	+	\dashv	\dashv	\dashv	\dashv	-	100
58	Ms. Pansande Y.B.				3													L	L	L	Ļ	-	╀	╀	╀	+	+	+	\dashv	\dashv	\dashv	\dashv	100 33.33
59	Mo. Bhandinge S. U.	_	-	-	4	_	_	$\overline{}$	_	-		-	+-	-	+	_	$\overline{}$	L	L	L	Ļ	1	╀	\vdash	╀	╀	+	+	\dashv	\dashv	\dashv	-	
60	Mc. Bhoite S.S.	0			3													L	L	_	┞	\downarrow	+	╀	+	╀	+	+	4	\dashv	\dashv	-	93.33
	Mr. Pawar S.S.	1			4													L	L	L	1	1	╀	╀-	+	╀	+	+	4	\dashv	\dashv		100
62	Mc. Dharale P.P.	1	-	-	4				_	-	+	+	+-	+-	-	+-	-	L	L	L	1	\downarrow	╀	╀	╀	\downarrow	+	+	\dashv	\dashv	Н	-	100
63	Ms. Dhumal P.B.	1	2	3	4	S	6	7	છ	9	10	11	12	13	14	15	L	L	L	L	L	1	\downarrow	\downarrow	╀	\downarrow	+	4	4	\dashv	\vdash		
64	Ms. Gadhave Lis.	-	-	-	4	_		$\overline{}$	-	-	-	-	4-	_	_	_	$\overline{}$	L	L	L	1	1	╀	\downarrow	1	\downarrow	+	4	4	\dashv	\vdash	\vdash	100
	Ms. karne L.S.	-	2	3	4	5	۵	7	8	÷	-	+-	+-	13	4	15	1	L	_	L	\downarrow	-	1	1	1	\downarrow	+	4	4	\dashv	\vdash		100 7D
	Ms. Nanaware S.V.		L	\pm	上			L	L	-	4	+-	+-	+		=	E	E	F	t	\downarrow	-	#	‡	+	‡	#	#	7	口	H	-	
67	Ms. Pujati S.R.	1	2	3	4													L	L	L	1	1	1	1	4	\downarrow	4	4	4	\vdash	\sqcup	-	100
68	Mr. Sagare D.V.			2	0	3	0	4	5	6	2	8	19	10	11	12	1	L	Ļ	\vdash	\downarrow	+	+	\downarrow	+	\downarrow	4	4	4	Ш	\sqcup	-	80
69		٥	-	2	3	4	S	6	7							14		L	_	1	\downarrow	-	+	1	+	4	4	\dashv	_	\vdash	-	┞	93.33
70	Mc. Vanjari P.R.	6	1	2	3	4	5	6	7	8	9	12	11	12	+-	14	_	L	╀	1	\downarrow	1	1	1	1	1	4	4			\vdash	_	93.3
Con-		L	L	L	L		L	L	L	L	L	Ļ	\downarrow	\perp	Į.	P	_	L	Ļ	1	\downarrow	1	1	1	1	4	4			lacksquare	L	┞	
(1) 10 10 10 10 10 10 10 10 10 10 10 10 10	Topic Covered	Det. Of your	Solvent effect	E	- Abs. Value in	ASLAY - (4116" Curve Methed	Assay - 164+Pers S. Ey, Methed	Seyn A.A AFC	194" A.A CPC	shades -	4.	- (6)0	U	'	1	1																	
	Initials of Teacher C	#	#	4	ď	1	K	Tr.	J.	d	K/	41	4	Ħ	4	4	1	\perp	\perp	1				\int						\perp			
	trisqu-				. <	.												^	6				•	1		g		dar	acı	e	1	4	.69

Name and Sign. of Teacher

Academic Incharge

Avg of %
Attendance

Yashoda Technical Campus Satara

Periodic Test Marksheet

Subject Code : BP 701T

Class: I B. Phorm, Sem - XI

Subject:____1MA

Marks out of: 15

Theory/Practical

Year: 2022 - 23

	1	Marks C	btaine	ed .	· ·	. 1	Marks C)btaine	ed ·		· N	1arks O	btaine	d
Roll No.	I	II	III	Avg.	Roll No.	I	II	Ш	Avg.	Roll No.	I.	II	III	Avg.
1	10	10		10	26	11	13		12	51	12	13		13
2	10	1)		11	27	8	12		10	52	15-	14.		15
3	13	12		13	28	12	12		12	53	41	11		15
4	1)	12		12	29	14	14		14	54	12	13		13
5	10	11		11	30	13	13		13	55	10	12		11
6	15	11		12_	31	11	11		11	56	12	12		12
7	11	12		12	32	10	12		11	57	13	13		13
8	1]	12		12	33	14	13		14	58	12	11		12
9	11	12		12	34	12	12		12	. 59	13	13	7.	13
10	Ab	1)		6	35	13	13		13	60	!1.	11		11
11	1)	17		1)	36	12	12		12	61	10	. 11		11
12	12	13		13	37	11	11		11	62	13	12		13
13	8	13		11	38	a	12		1)	63	12	13		13
14	13	11		12	39	11	12	.11	12	64	13	13		13
15	8	10		9	40	13	14		14	65	13	14		14
16	10	11		11	41	10	11		11	66	· ·	מצ	_	
17	10	10		10	42	13	12		13	67	12	13		13
18	10	10	30,	10	43	13	13		13	68	4	5		13
19	8	10		9	44	0	.13		12	69	12	12		12
20	10	12	l =	11	45	10	13		12	70	12	11		12
21	11	12		12	46	13	11		12	71				
22	3	11		10	47	12	13		13	72				
23	13	12		13	48	13	13		13	73				
24	10	11		11	49	13	13		13	74				
25	11	11		11	50	12	11		12	75				

trisyut

Name & Signature of Teacher

Satura Signature of HOD R
Yashoda Technical Campus

Periodic Test Marksheet

B. Phanm Sem-VI

Subject Code: BP705P

Subject: IMA

Marks out of: 10

Theory/Practical Year: 2022-23

	N	larks O	btaine	d		· N	Marks C	Obtaine	ed .	T		Marks C)btaine	 ed
Roll No.	Ï	II	Ш	Avg.	ROII No.	I	II	III	Avg.	Roll No.	1	II	111	Avg.
1	6	7		7	26	8	7		8	51	7	7		7
2	6	7		7	27	5	6		6	52	10	9		10
3	8	9		9	28	7	6		7	53	6	7		7
4	7	8		8	29	9	9		9	54	8	8		8
5	6	7		7	30	7	7		7	55	6	6		6
-5	6	7		7	31	Ab	7.		4	56	8	8		8
7	7	7		7	32	6	7	\$	7	57	6	7		7
8	7	7		7	33	7	8		8	58	6	6		6
9	7	6		7	34	6	7	18	7	59	. 8	8		8
10	フ	7		7	35	7	6		7	60	7	7		7
11	8.	7		. 8	36	6	7	1.5	7	61	8	8	34 10	8
12	7	8		8	37	7	7		7	62	6	8		7
13	6	. 7	Ė	7	38	7	8		8	63	7	8		8
14	8	8		8	39	5	7		6	64	8	8	De:	প্ত
15	7	7		-7	40	9	8		9	65	7	8		8
16	7	6	1	7.	41	9	7	4- (Y	8	66		YD		
_17	6	6		6	42	7.	7	7 P	7	67	7	7		7
18	8	7		8	43	8	8	i	8	68	АЬ	6		3
19	6,	6	10	6	44	8	7		8	69	7	6		7
20	フ	7	L*.	7	45	5	7		6	70	8	7	•	8
21	7	6	4	7	46	7	7		7	71				
22	7	7		7	47	7	8		8	72				
23	9	9	1	9	48	7	8		8	73				
24	7	7		7	49	7	8		8	74				4:11
25	9	7		8	50	7	7.		7	75				

trishut

Dr. Avinsch M. Bregust-Name & Signature of Teacher

Signature of I



डॉ. बाबासाहेब आंबेडकर तंत्रशास्त्र विद्यापीठ, लोणेरे

Dr. Babasaheb Ambedkar Technological University, Lonere
(Established under Act No XXIX of 2014 by government of Maharashtra)
विद्याविदार, लोगोरे नायगड ४०२ १०३ (महाराष्ट्र) Vidyavihar, Lonere - Raigad 402 103 (Maharashtra)
Tel: (02140) 275142 विकास Student Helpline: 02140-275212
Website: www.dbattrac.in, E-mail: registrareardbattrac.in

Dr. Bhagwan F. Jogi Registrar

कुलसचिव

हॉ. भगवान फ. जोगी

Dated:12/ 08/2022

Academic Calendar 2022-23 (Odd Semester) (Engineering

January 1, 2023 January 20, 2023		ry 1, 2023	Janua	Vacation	Vac
				Internship/Industrial Training#	Int
y 21,	y 21	January 21, 2023	December 26, 2022	End Semester Regular & Supplementary Examination	D E
nber)22	nber)22	December 24, 2022	December 22, 2022	Uploading Internal, Mid Semester, Practical, Project and Seminar marks on University portal	P. Se
mber 022	mber 022	December 23, 2022	December 20, 2022	Practical/Project/Seminar Examinations	P
mber 022	mber 022	December 19, 2022	1	End of Classes	
mber)22	mber)22	November 19, 2022	November 17, 2022	University Tech Fest 2021	0
mber)22	mber)22	November 15, 2022	November 09, 2022	Exam Form Filling for Regular & Supplementary Examinations with Late Fee	9
November 08, 2022	mber 022	November 08, 2022	November 01, 2022	Exam Form Filling for Regular & Supplementary Examinations	∞
November 05, 2022	mber 022	November 03, 2022	November 01. 2022	Scrutiny of Master's Level Dissertation Work Proposal	7,
October 31, 2022	ber 31	Octol 2022	October 28, 2022	Display of Mid-Semester Examination Marks	0
October 21, 2022	oer 21	2022	October 18, 2022	Submission of Dissertation Proposal to University	S
October 21, 2022	er 21	Octol 2022	October 12, 2022	Mid-Semester Examinations	4
mber)22	mber)22	September 10, 2022	September 01. 2022	Academic Year 2021-2022	w
nber)22	nber)22	December 19, 2022	September 01, 2022		2
mber)22	mber)22	September 10, 2022	September 01, 2022		_
Concluding Date	ludin	Cone	Commencement Date	l. Activity	No.

1

16

15

14

13

12





डॉ. वावासाहेव आंवेडकर तंत्रशास्त्र विद्यापीठ, लोणेरे Dr. Babasaheb Ambedkar Technological University, Lonere

(Established under Act No XXIX of 2014 by government of Maharashtra) विद्याविकार, लोगोरे अभाग (Established under Act No XXIX of 2014 by government of Maharashtra)
विद्याविहार, लांगोरे सवगड ४०२ ३०३ (महाराष्ट्र) Vidyavihar, Lonere - Raigad 402 103 (Maharashtra)

[हो: (02140) 275113 डॉ. भगवान फ. जोगी

Tel: (02140) 275142 Student Helpline: 02140-275212
Website: was a good (0817152) Vidyavinar, Loncic - Range
Website: was good (0817152) Vidyavinar, Loncic - Range
Student Helpline: 02140-275212

Website: www.dbatu.ac.in, E-mail: registrar@dbatu.ac.in

Dr. Bhagwan F. Jogi Registrar

Date: 12/08/2022

	TO STATE OF THE ST	120 UG and PG
		February 1, 2023 May 31, 2022 UG and PG
17	Commencement of Classes	February 21. March 10
18	Remedial Examination	2023 3,2021 and staggered manner in the

=Industrial training will be carried out after completion of odd semester or in the staggered manner in the period of entire odd contact and partially in the vacation period of entire odd semester (Preferably on Saturdays, Sundays and Holidays) and partially in the vacation after odd semester (Preferably on Saturdays, Sundays and Holidays) after odd semester. Another option could be permit the training in online mode which is not less than 120 hours. hours.

Table 2: List of Festivals / Holidays

	, /II. Edoxe	Date
Sl. No.	Festivals / Holidays	Wednesday, 05 October, 2022
1	Dasara	Monday, 24 October, 2022
2	Diwali Laxmi Pujan	Wednesday, 26 October, 2022
3	Diwali Balipratipada	Wednesday, 20 October, 2022
4	Guru Nanak Jayanti	Tuesday, 08 November, 2022

Table 3: Following Holidays fall on Sunday

	Festivals / Holidays	Date
Sl. No.	Mahatma Gandhi Jayanti	02 October, 2022
1		09 October, 2022
2	Id-E-Milad	25 December, 2022
3	Christmas	25 December, 2022

12.08.2022 Dr. B. F. Jogi) Registrar

Yashoda Technical Campus Satara



डॉ. बाबासाहेब आंबेडकर तंत्रशास्त्र विद्यापीठ, लोणेरे Dr. Babasaheb Ambedkar Technological University, Lonere

(Established under Act No XXIX of 2014 by Government of Maharashtra)

विद्याविहार, लोणेरे-रायगड-४०२ १०३ (महाराष्ट्र)

Vidyavihar, Lonere - Raigad 402 103 (Maharashtra)

Tel: (02140) 275142

Student Helpline: 02140-275212



Dr. Bhagwan F. Jogi Registrar

DBATU /REY DSY / 2022 / 277

डॉ. भगवान फ. जोगी कुलसचिव

Dated: 11/11/2022

Subject: Academic Calendar Direct Second Year Semester-III (AY 2022-2023)

Academic Calender Direct Second Year Semester-III (AY 2022-2023)

Sr. No.	Activity	Commen Dat		Concluding Date	Total Days	Level
1	Commencement of Classes	14 th Novem 2022	ber	20 th February 2023	86	Direct Second Year
2	Mid Semester Examination	19 th January	2023	21 st January 2023	03	Direct Second Year
3	End of Classes		-	20 th February 2023		Direct Second Year
4	Practical Examination	21 st Februar	y 2023	22 nd February 2023	02	Direct Second Year
5	End Semester Examination	06 th March 2	2023	11 th March 2023	06	Direct Second Year
6	Result Declaration		-	17 th April 2023		Direct Second Year
7	Commencement of Classes forNext semester	13 th March 2	2023	-		Direct Second Year
Holidays	 25th Dec. 2022 Christman 26th Jan. 2023 Republic D 18th Feb. 2023 Mahashiv 19th Feb. 2023 Chhatrapa Maharaj Jayanti 	ay ratri	• 22 nd N • 30 th N	Mar. 2023 Dhulivandan Mar. 2023 Gudi Padwa Mar. 2023 Ram Navami Apr. 2023 Mahavir ti	Ambedkar Jav • 01 st May 202	3 Dr. Babasaheb

* For Direct Second Year students all Saturdays (excluding Government Holidays) shall be considered as a working days.

* Regular SY & DSY Exams. will be conducted at the same time from $6^{th} - 11^{th}$ March 2023.

* SY Regular students will have to complete their internship requirement before exams.

Copy submitted for information: Office of Hon'ble Vice-Chancellor

Registrar

Dr. Babasaheb Ambedtor Technological University. LONERE 402 103.

Tal Mangaon, Dist. Raigad, (Maharashtra)

1. All heads of departments

2. Affiliated Institutes

3. Academic Section

4. Controller of Examinations



Web Site: www.dbatu.ac.in



डॉ. बाबासाहेब आंबेडकर तंत्रशास्त्र विद्यापीठ, लोणेरे Dr. Babasaheb Ambedkar Technological University, Lonere

(Established under Act No XXIX of 2014 by Government of Maharashtra)

विद्याविहार, लोणेरे-रायगड-४०२ १०३ (महाराष्ट्र)

Vidyavihar, Lonere - Raigad 402 103 (Maharashtra)

Tel: (02140) 275142

Student Helpline: 02140-275212



Dr. Bhagwan F. JogiRegistrar

डॉ. भगवान फ. जोगी कुलसचिव

DBATU / REGI OFC / 2023 1383

Dated: 24 / 03/ 2023

Academic Calendar Semester-II Revised (AY 2022-2023)

Sr. No.	Activity	Commencement Date	Concluding Date	Level
1	Commencement of Classes	1 st April 2023	20 th June 2023	UG
2	Mid Semester Examination	8 th May 2023	12 th May 2023	UG
3	End of Classes	<u>-</u>	20 th June 2023	UG
4	End Semester Examination	21 st June 2023	30 th June 2023	UG
5	Practical Examination	1 st July 2023	10 th July 2023	UG
6	Result Declaration	-	30 th July 2023	UG
7	Commencement of Classes for Next semester	1 st August 2023		UG
Holidays	18 Feb – Mahashivratri 19 Feb – Chatrapati Shivaji M 7 March – Dhulivandan 22 March – Gudi Padwa 30 March – Ram Navami 4 April – Mahavir Jayanti 7 April – Good Friday	Iaharaj Jayanti	14 April – Dr Babasah Jayanti 22 April – Ramzan Eic 1 May – Maharashtra I 5 May – Buddha Pouri 29 June – Bakari Eid	l Din

1) All Sundays to be made working except public holidays.

2) Institute may allot additional lectures than prescribed to cover the syllabus.

Copy submitted for information: Office of Hon'ble Vice-Chancellor Copy to:

1. All heads of departments

2. Affiliated Institutes

3. Academic Section

4. Controller of Examinations

Registrar
REGISTRAR

Dr. Babasaheb Ambedkar Technological University
LONERE 402 103.

f.B. F. Jogi

Tal. Mangaon, Dist. Raigad, (Maharashtra)

DIRECTOR

-mail: registrar@dbatu.ac.in

Web Site: www.dbatu.ac.in



डॉ. बाबासाहेब आंबेडकर तंत्रशास्त्र विद्यापीठ, लोणेरे Dr. Babasaheb Ambedkar Technological University, Lonere

(Established under Act No XXIX of 2014 by Government of Maharashtra)

विद्याविहार, लोणेरे-रायगड-४०२ १०३ (महाराष्ट्र) Vidyavihar, Lonere - Raigad 402 103 (Maharashtra)

Tel: (02140) 275142

Student Helpline: 02140-275212



Dr. Bhagwan F. Jogi Registrar

डॉ. भगवान फ. जोगी कुलसचिव

Dated: 18 / 03/ 2023

DBATU IREGI AC 1 2023 1366/A

	Academic Calendar	- UG Sem. IV Rev	ised (A Y 2022 – 23	5)	
Sr. No.	Activity	Commencement Date	Concluding Date	Total Days	Level
1	Commencement of Classes	20 th March 23	20 th June 23	90	UG
2	Mid Semester Examination	8 th May 2023	12 th May 23	05	UG
3	End of Classes		20 th June 23		UG
4	End Semester Examination	21 st June 23	30 th June 23	10	UG
5	Practical/Project/Seminar Examination	1 st July 23	10 th July 23	04	UG
6	Result Declaration		30 th July 23		
7	Commencement of Classes for next semester	1 st Aug. 23			
Holiday	18 Feb – Mahashivratri 19 Feb – Chatrapati Shivaji Maharaj Jayanti 7 March – Dhulivandan 22 March – Gudi Padwa 30 March – Ram Navami 4 April – Mahavir Jayanti 7 April – Good Friday		14 April – Dr Babasa Jayanti 22 April – Ramzan E 1 May – Maharashtra 5 May – Buddha Pou 29 June – Bakari Eid	Bid a Din arnima	edkar

1) All Sundays to be made working except public holidays.

2) Institute may allot additional lectures than prescribed to cover the syllabus.



Dr. B. F. Jogi

Dr. Babasaheb Ambedkar. LONERE 402 103,

Tal. Mangaon, Dist. Raigad, (Maharashtra)

Web Site: www.dbatu.ac.in



डॉ. बाबासाहेब आंबेडकर तंत्रशास्त्र विद्यापीठ, लोणेरे

Dr. Babasaheb Ambedkar Technological University, Lonere

(Established under Act No XXIX of 2014 by government of Maharashtra) विद्याविहार, लोणेरे-रायगड ४०२ १०३ (महाराष्ट्र) Vidyavihar, Lonere - Raigad 402 103 (Maharashtra)

Tel: (02140) 275142 Student Helpline: 02140-275212 Website: www.dbatu.ac.in, E-mail: registrar@dbatu.ac.in

Dr. Bhagwan F. Jogi Registrar

डॉ. भगवान फ. जोगी कुलसचिव

Dated:12/08/2022

Academic Calendar 2022-23 (Odd Semester) (Engineering)

Sl. No.	Activity	Commencement Date	Concluding Date	Total Days	Engineering
1	Admissions: B.Tech. Second, Third and Final Year; M.Tech. Second year.	September 01, 2022	September 10, 2022	10	UG and PG
2	Commencement of Classes of Second, Third and Final Year	September 01, 2022	December 19, 2022	110	UG and PG
3	Dissertation Examination of the Academic Year 2021-2022	September 01, 2022	September 10, 2022	10	PG
4	Mid-Semester Examinations	October 12, 2022	October 21, 2022	09	UG and PG
5	Submission of Dissertation Proposal to University	October 18, 2022	October 21, 2022	04	PG
6	Display of Mid-Semester Examination Marks	October 28, 2022	October 31, 2022	04	UG and PG
`7	Scrutiny of Master's Level Dissertation Work Proposal	November 01, 2022	November 03, 2022	03	PG
8	Exam Form Filling for Regular & Supplementary Examinations	November 01, 2022	November 08, 2022	08	UG and PG
9	Exam Form Filling for Regular & Supplementary Examinations with Late Fee	November 09, 2022	November 15, 2022	07	UG and PG
10	University Tech Fest 2021	November 17, 2022	November 19, 2022	03	UG and PG
11	End of Classes	eventholi verez unevat idbaeci sera	December 19, 2022	110	UG and PG
12	Practical/Project/Seminar Examinations	December 20, 2022	December 23, 2022	04	UG and PG
13	Uploading Internal, Mid Semester, Practical, Project and Seminar marks on University portal	December 22, 2022	December 24, 2022	03	UG and PG
14	End Semester Regular & Supplementary Examination	December 26, 2022	January 21, 2023	26	UG and PG
15	Internship/Industrial Training#				
16	Vacation	January 1, 2023	January 20, 2023	20 (Faculty and Staff

757

SATAR



डॉ. बाबासाहेब आंबेडकर तंत्रशास्त्र विद्यापीठ, लोणेरे

Dr. Babasaheb Ambedkar Technological University, Lonere

(Established under Act No XXIX of 2014 by government of Maharashtra) विद्याविहार, लोणेरे-रायगड ४०२ १०३ (महाराष्ट्र) Vidyavihar, Lonere - Raigad 402 103 (Maharashtra)

Tel: (02140) 275142 Student Helpline: 02140-275212 Website: www.dbatu.ac.in, E-mail: registrar@dbatu.ac.in

Dr. Bhagwan F. Jogi Registrar

party son prod

डॉ. भगवान फ. जोगी कुलसचिव

Date: 12/08/2022

17	Commencement of Classes	February 1, 2023	May 31, 2022	120	UG and PG
18	Remedial Examination	February 21, 2023	March 3,2023	10	UG and PG

#Industrial training will be carried out after completion of odd semester or in the staggered manner in the period of entire odd semester (Preferably on Saturdays, Sundays and Holidays) and partially in the vacation after odd semester. Another option could be permit the training in online mode which is not less than 120 hours.

Table 2: List of Festivals / Holidays

Sl. No.	Festivals / Holidays	Date		
1 Dasara		Wednesday, 05 October, 2022		
2	Diwali Laxmi Pujan	Monday, 24 October, 2022		
3	Diwali Balipratipada	Wednesday, 26 October, 202		
4	Guru Nanak Jayanti	Tuesday, 08 November, 2022		

Table 3: Following Holidays fall on Sunday

Festivals / Holidays	Date
	02 October, 2022
	09 October, 2022
	25 December, 2022
	Festivals / Holidays Mahatma Gandhi Jayanti Id-E-Milad Christmas

Dr. B.F. Jogi)RECTOR
Registral Technical Campus
Satara



YSPM's YASHODA TECHNICAL CAMPUS, SATA

Academic Calender for Engineering A.Y. (2022-23) (Even Sem) (TY and Final year)

				Wee	k days			
Week No	Month	Mon	Tue	Wed	Thu	Fri	Sat	Event
1				1	2	3	4	
2	7	6	7	8	9	10	11	13-17: Institute Level FDP 18:- Shivjayanti Celebration
3	February	13	14	15	16	17	н	1- Commencement of classes
4	1 %	20	21	22	23	24	25	20-24:- Sports Week, Departmental FDP
5		27	28					27:-Traditional Day 28:-Annual Gathering
4				1	2	3	H	
5	-5	6	7	8	9	10	11	03- Monthly Attendance Review 06- Monthly attendance display on notice board.
6	March	13	14	15	16	17	H	15:-GFM 25:-YashoTech Fest'23.
7	Σ	20	21	22	23	24	25	27 March to 1 April- Mid Semester Examinations(MSE)
8		27	28	29	30	31		31- Monthly assesment of Course and lab file
9								
10						-	H	
11	=	3	4	5	6	767	8	5:-Display of Mid Semester Exam(MSE) Assessment on Notice Board
12	April	10	11	12	13	14	10 H 30	08- Monthly Attendance Review 10:- Monthly attendance display
13	_	17	18	19	20	21	22	19:-GFM, 17-21:-SDP for SY and TY
14		24	25	26	27	28	29	29:-Parents Meet, 26-29:-Industrial Visit 29- Monthly assesment of Course and lab file
				16, 1				
15		器比例	2	3	4	5	TO THE ST	02:- Monthly Attendance Review 05:- Monthly attendance display
16		8	9	10	11	12	13	15:- Syllabus Completion 100%
17	May	15	16	17	18	19	H	20-End of Classes 25-27 :- Practical/Project/Seminar examinations
18	Σ	22	23	24	25	26	27	28-30:-Practical/Project and CA Marks uploading on university website
		29	30	31				

Total 90 days 17th July Commencement of Classes for Next Semester

Holiday	per dispersion		MENUOLOGICAL CERTIFICATION CONTRACTOR CONTRA
Communication with parents	Test Marks & Attendance	Holiday	Activities
Secretary Secretary			

- 1. Program on Soft skills, Aptitude training will be arranged on last Saturday of every month.
- 2. HOD Meeting with student on 4th Saturday of every month.
- 3. Training Program/Expert Lecture Guidance Seesion scheduled on every second Saturday of every month.
- 4. One Industrail Visit For SY, TY, B. Tech at end of April or first week of May.
- 5. Parent Meeting will be scheduled on 25th April 2023.
- 6.Atleast One workshop should be organized in this Semester.
- 7. Pre-placement Workshop
- 8. Internship after end of semester.
- 9.ESE 12-23 June
- 10.

. Result Declaration 22July	1
Term commencement	Last Working Day
1st February 2023	20th May 2023
Date:- 30/01 /2023	A COM

Dr. S V Batshetwar Academic Dean



As per BDATU University Notification

Principal

SPM's YASHODA TECHNICAL CAMPUS, SATERA

Academic Calender for Engineering A.Y. (2022-23) (Odd Sem)

Week No	Month			We	Week days				
	- Inzolita	Mon	Tue	Wed	Thu	Fri	Sat	Event	
1					1	2	H	1-Commencement of Classes	
2	er(23	5	6	7	8	9	10	SDP SE, TE and final Year	
3	September(23)	12	13	14	15	16	H	SSP SE, TE and final Year	
4	Sepi	19	20	21	22	23	24	22:-GFM,30:- Monthly assesment of Course and lab file	
5	-	26	27	28	29	30		*	
4	-						110	05:-YSPM VARDHAPAN DIN,DASARA	
5	October(21)	3	4	5	6	7	8	03- Monthly Attendance Review 06- Monthly attendance display	
6	e e	10	11	12	13	14	H	03-07 Expert Lecture Week	
7	2	17	18	19	20	21	22	12 to 21- Mid Semester Examinations	
8		Ħ	25	H	27	28	29	13:-GFM,31- Monthly assessment of Course and lab file	
9		31							
10	November(23)		1	2	3	4	н	04- Monthly Attendance Review 9:- Monthly attendance display	
11	, je	7	H	. 9	10	11		01 to 08:-Exam form filling Regular & Supplementary 08:-Gurunank Jayanti	
12	Ē -	14	15	16	17	18		09 to 15:-Exam form filling Regular & Supplementary with late fee	
13	90	21	22	23	24	25	26	25:-Parents Meet	
14	Z	28	29	30				15:-GFM,30- Monthly assesment of Course and lab file	
15					1	2	1	Dr. Marthly Martin Decimal Co. Martha (1)	
16	⊕	5	6	7	8	.9	A-000 CG/900-8997 0. 000	02:- Monthly Attendance Review 06:- Monthly attendance display 04:- Syllabus Completion 100%	
17	<u> </u>	12	13	14	15	16	CONTRACTOR STATE OF THE STATE O	19-End of Classes 20-23: Practical/Project/Seminar examinations	
18	December(14)	19						22-24:-Practical/Project and CA Marks uploading on university website	
) Pec						2	26 Dec - 21 Jan:-End Semester Regular & Supplementary Examination	
							1	st Jan-20Jan Vacation	

Total 81 days 1st February Commencement of Classes for Next Semester

Holiday			
Communication with parents	Test Marks & Attendance	Holiday	Activities
		拉到这些主义是	

- 1. Program on Soft skills, Aptitude training will be arranged on last Saturday of every month.
- 2. HOD Meeting with student on 4th Saturday of every month.
- 3. Training Program/Expert Lecture Guidence Seesion scheduled on every second Saturday of every month.
- 4.One Industrail Visit For TY, B.Tech in the month of January.
- 5. Parent Meeting will be scheduled on 25th Nov 20202
- 6. Atleast One workshop should be organized in this Semester.
- 7. Industry Institute Interaction in the month of Oct

Tradustry Institute Interaction in the in	JIIII OI OCI.
Term commencement	Last Working Day
1st September 2022	19th December 2022

Date:- 29/08 /2022

Dr. S V Balshetwar Academic Dean

Theory & Practical examination

As per BDATU University Notification

Principal

Satara



Yashoda Technical Campus, Satara (Approved by AICTE, Delhi/Approved by Govt of Maharastra DTE) Email: principalengg_ytc@yes.edu.in





Department of Electrical Engineering

ICT availability

Sr. No	Class	ICT Tool
1	316	LCD Projector







HOD- Electrical Dr. N. M. Jamadar



DIRECTOR Yashoda Technical Campus Satara

Certificate of COMPLETION

This is to certify that

Najmuddin Jamadar

has successfully completed

Webinar on Hydrogen Fuel Cell System

a course offered by ISIEINDIA in as a part of its industry oriented skill based education program

Vinod Gupta

CEO, ISIEINDIA

Certificate ID: 9025-5383-1703-4769

Issue Date: 22 May 2023



Supported By:

Powered by:





Certificate of COMPLETION

This is to certify that

Suhani Jamadar

has successfully completed

Webinar on Hydrogen Fuel Cell System

a course offered by ISIEINDIA in as a part of its industry oriented skill based education program

Vinod Gupta CEO, ISIEINDIA

Certificate ID: 4880-2997-6792-3487

Issue Date: 22 May 2023



Supported By:

Powered by:







Suhani Jamadar <snj_ele@yes.edu.in>

QP Template

3 messages

Controller of Examinations <coe@dbatu.ac.in> To: "snj_ele@yes.edu.in" <snj_ele@yes.edu.in>

Sat, Jul 22, 2023 at 12:22 PM

PFA of QP Template.

With regards,



Controller of Examinations (In-charge)

Dr. Babasaheb Ambedkar Technological University

Lonere - Raigad Pin - 402103 Maharashtra INDIA.

mail: coe@dbatu.ac.in

Contact: +91-9421259080



BTEEPE405C.docx

18K

Suhani Jamadar <snj_ele@yes.edu.in> To: Controller of Examinations <coe@dbatu.ac.in> Sat, Jul 22, 2023 at 12:57 PM

Please find the attachment.

[Quoted text hidden]



BTEEPE405C.docx

23K

Suhani Jamadar <snj_ele@yes.edu.in>

To: Controller of Examinations <coe@dbatu.ac.in>

Sat, Jul 22, 2023 at 1:04 PM

[Quoted text hidden]

2 attachments



BTEEPE405C.docx 23K



BTEEPE405C.pdf





Yashoda Shikshan Prasarak Mandal's Yashoda Technical Campus **Faculty of Engineering** Department of Electrical Engineering

A.Y.: 2021-2023

Date: 23/12/2022

NOTICE

All the final year students of Electrical Engineering Department are informed that High Voltage Engineering practical session is held on 24/12/2022 at ADCET Ashta.

The students should come in uniform and ID card, shoes compulsory. Reporting time 8.30 AM Sharp in college campus.

Attendance is mandatory.

Note: Breakfast and Lunch will not be provided

(Electrical Engineering)

H.O.D.

Electrical Engineering Vachoda Technical Campus.Satara



Yashoda Technical Campus



YASHODA TECHNICAL CAMPUS, SATARA NAAC B+

NH-4, Wadhe Phata, Satara., Tele Fax- 02162-271238/39/40

Website- www.yes.in, Email-principalengg_ytc@yes.edu.in

Approved by AICTE, DTE, Mumbai, Affiliated to BATU, Lonere / MSBTE, Mumbai,

Prof. Dasharath Sagare
President

Prof. Ajinkya Sagare Vice President

Dr. D. S. Badkar Principal

Ref. No. - YSPM/YTC/2022 - 23/

Date :- 22/12/2022

To,

The Head of Department,

Annasaheb Dange College of Engineering & Technology,

Ashta.

Subject:- Permission to use HVE and ED Laboratories

With reference to above mentioned subject ,B.Tech Final year students from the department of Electrical Engineering of Yashoda Technical Campus , Satara (Student Count :- 35) want to visit and performed **High Voltage Engineering & Electric Drive** subjects practical at your Electrical Engineering Laboratories .I request you to consider our application and allow for the same .

Looking forward to a positive response.

Thanking you

peceived

sydero *Satara *

Principal

Brincipal

Yashoda Technical Campus, Faculty of Engineering



YASHODA TECHNICAL CAMPUS, SATARA FACULTY OF ENGINEERING

NAAC-B+

NH-4, Wadhe Phata, Satara. Tele Fax- 02162-271238/39/40

Website- www.yes.edu.in, Email: - principalengg_ytc@yes.edu.in

Approved by AICTE, DTE, Mumbai, and DBATU Affiliated.

Prof. Dasharath Sagare

Prof. Dr. Badkar D.S

President

Principal

Ref. No. - YSPM/YTC/ADMIN/2-3 / /2022-23

Date: - 24 / 12 /2022

To, Head of Department, Electrical Engineering ADCET, Ashta

Subject: Thanking Letter from Yashoda Technical Campus Satara for HVE & ED laboratory Visit for Practical Session.

Tuetteat Sessi

Respected Sir,

With due regards, we Yashoda Technical Campus show our gratitude for your Cooperation and time you provided on 24th Dec 2022. It was a learning experience for our students and we highly appreciate your cooperation and helpful hand to make this session a learning experience for our students.

Sincere Regards,

Roceived

SATARA TECHNICAL CAMPLES ATTACK CAMP

H.O.D.

SATARI

Electrical Engineering

Sehoda Technical Campus Satara

DIRECTOR

Yashoda Technical Campus

Satara



YASHODA TECHNICAL CAMPUS, SATARA

Faculty of Engineering

Department of Electrical Engineering Final Year B.Tech Visit at ADCET, Ashta, Sangali

Roll No	PRN No.	Name of the Student	0 0000
1	PRN:1967571293005	DESAI PRITAM ADHIK	PA Desai
2	PRN:2067571293010	MAGAR SUSHANT SHIVAJI	
3	PRN:2067571293011	GHARGE SWAPNIL SHANKAR	
4	PRN:2067571293012	/KAMBLE PRAMILA BAPUSAHEB	P.B. Kcomb
5	PRN:2067571293013	SANAS ROHAN SANJAY	R.S. Sanos.
6	PRN:2067571293014	KIRVE SAMEER SURYAKANAT	- 100 mg
7	PRN:2067571293015	/PAWAR KAJAL PRAMODBHAI	Hawelle &
8	PRN:2067571293016	/SHINDE PRIYANKA MAHESH	17.01.0
9	PRN:2067571293017	/MORE KAJAL PRABHAKAR	TO VOINE
10	PRN:2067571293018	SHIVANKAR ABIJEET SANTOSH	2000
11	PRN:2067571293019	/PARAMANE PRADNYA DHANASING	poporamane
12	PRN:2067571293020	KATE RISHIKESH ASHOK	
13	PRN:2067571293021	KOKATE AMAN SANJAY	Bolaste
14	PRN:2067571293022	/SABALE SHRADDHA SANJAY	Sabale.
15	PRN:2067571293023	/MALUSARE SHIVANI VISHWANATH	Λ
16	PRN:2067571293024	BIRAMANE PRATHAMESH SANTOSH	Sycamore
17	PRN:2067571293025	PATIL SUMIT SANJAY	Dar
18	PRN:2067571293026	BAGAL GANESH BAJIRAO	
19	PRN:2067571293027	INAMDAR AFAROJ SIKANDAR	
20	PRN:2067571293028	NALAWADE PRASAD ASHOK	
21	PRN:2067571293029	/CHOUGULE UMA ASHOK	who have
22	PRN:2067571293030	GARDI SURAJ DILIP	and .
23	PRN:2067571293031	GHODAKE GANESH VASANT	
24	PRN:2067571293032	THAKARE BHUSHAN KASHINATH	rabill
-	PRN:2067571293033	BARGE ANIKET SAMBHAJI	
	PRN:2067571293034	BHASME VAIBHAV SANTOSH	
27	PRN: 2067572017	Shewale Atul Bhagwan	Sturt

27 PRN: 2067572017 1129310015

shewale Atul Bhagwan

Albinde Albinde

28 PRN - 2069591293042 Nikita Shivaji Shida

(pelmon)

PRH -2067571293036 Arti Balkrithna Mane

PRN-2067571293043-Projokta Sodashi v Shelie Police Police DIRECTOR
H. Q. D. Director

Electrical Engineering Tashoda Technical Campus Satar



Yashoda Shikshan Prasarak Mandal's YASHODA TECHNICAL CAMPUS, SATARA

Faculty of Engineering Department of Electrical Engineering

Report of Practical Session Visit

Date: -24/12/2022

Name of the Institute

:- ADCET, Ashta

Subject

Time

:- High voltage engineering

:- 10:00am to 07:00pm

Major Points:-

During the visit student were given information about the HVE lab.

Following practical's were conducted

- 1. Impulse wave shape of sample wave
- 2. Equipotential point plotting by Electrolytic tank
- 3. Breakdown voltage test of oil
- 4. 5 KV insulation test
- 5. 5 stage impulse generator
- 6. Breakdown voltage test of Air(Sphere Gap) for AC voltage
- 7. Breakdown voltage test of Air(Sphere Gap) for D-C voltage
- Apart from the experiments the students were given information about
 S.O.P. for the HVE lab.




DIRECTOR Yashoda Technical Campus Satara




Yashoda Shikshan Prasarak Mandal's YASHODA TECHNICAL CAMPUS, SATARA Faculty of Engineering

Department of Electrical Engineering

Photo Gallery







Yashoda Technical Campus Satara



Yashoda Shikshan Prasarak Mandal's YASHODA TECHNICAL CAMPUS, SATARA NAAC- B +

NH-4, Wadhe Phata, Satara. Tele Fax- 02162-271238/39/40
Website- www.yes.edu.in, Email-principalengg_ytc@yes.edu.in
Approved by AICTE, DTE, Mumbai, Affiliated to DBATU (Lonere), SUK/ MSBTE,

Prof. Dasharath Sagare Founder, President Dr. Badkar D.S.
Principal

Ref. No. - YSPM/YTC/ ADMIN/2415 / 2022-23

Date: - 12 05 2023

To, Mr. Prathamesh Mane Lead Design Engineer, Silabs Tech. Hyderabad.

Subject: Invitation for Guest Lecture.

Respected Sir,

With due regards, on behalf of YSPM's YTC, Satara. We would like you to have a Guest Lecture on "Industrial Opportunity in VLSI" for Electrical students on date 13/05/2023. Please intimate the date & time. The lecture will be scheduled as per your convenience at Yashoda Technical Campus, Satara.

Your valuable guidance and knowledge will certainly bring a positive change in students and we believe that your experience and knowledge to this field is unparalleled and a lecture on this topic will be of great benefit.

We look forward to a positive confirmation, an honor for us indeed.

Roeined.

Gechnical Company Constitution of Salara *

Principal
Principal

Faculty of Engineering
YSPM's Yashoda Technical Campus, Satara

DIRÉCTOR Yashoda Technical Campus Satara



Yashoda Shikshan Prasarak Mandal's YASHODA TECHNICAL CAMPUS, SATARA NAAC- B +

NH-4, Wadhe Phata, Satara. Tele Fax- 02162-271238/39/40

Website- www.yes.edu.in, Email-principalengg_ytc@yes.edu.in Approved by AICTE, DTE, Mumbai, Affiliated to DBATU (Lonere), SUK/ MSBTE,

Prof. Dasharath Sagare Founder, President Dr. Badkar D.S. Principal

Ref. No. - YSPM/YTC/ ADMIN/

/ 2022-23

Date: - 13 | 05 | 2023

To, Mr. Prathamesh Mane Lead Design Engineer, Silabs Tech. Hyderabad.

Subject: Thanking Letter from Yashoda Technical Campus.

Respected Sir,

With due regards, we show our gratitude for your Guidance and time you provided to us for Guest Lecture on "Industrial Opportunity in VLSI" on date 13/05/2023. It was a learning experience for our students and we highly appreciate your cooperation and helpful hand to make this session a learning experience for our students.

Sincere Regards,











YASHODA TECHNICAL CAMPUS, SATARA

NAAC-B+

NH-4, Wadhe Phata, Satara. Tele Fax- 02162-271238/39/40

Website- www.yes.edu.in, Email-principalengg_ytc@yes.edu.in Approved by AICTE, DTE, Mumbai, Affiliated to DBATU (Lonere), SUK/ MSBTE,

Prof. Dasharath Sagare Founder, President

Dr. Badkar D.S. Principal

Ref. No. - YSPM/YTC/ ADMIN/

/ 2022-23

Date: - 12 | 05 | 2023

To, Mr. Prathamesh Mane Lead Design Engineer, Silabs Tech. Hyderabad.

Subject: Thanking Letter from Yashoda Technical Campus.

Respected Sir,

With due regards, we show our gratitude for your Guidance and time you provided to us for Guest Lecture on "Industrial Opportunity in VLSI" on date 13/05/2023. It was a learning experience for our students and we highly appreciate your cooperation and helpful hand to make this session a learning experience for our students.

Sincere Regards,











Yashoda Shikshan Prasarak Mandal's YASHODA TECHNICAL CAMPUS, SATARA NAAC- B +

NH-4, Wadhe Phata, Satara. Tele Fax- 02162-271238/39/40
Website- www.yes.edu.in, Email-principalengg_ytc@yes.edu.in
Approved by AICTE, DTE, Mumbai, Affiliated to DBATU (Lonere), SUK/ MSBTE,

Prof. Dasharath Sagare Founder, President

Dr. Badkar D.S. Principal

Ref. No. - YSPM/YTC/ ADMIN/2415 / 2022-23

Date: - 12 05 2023

To, Mr. Prathamesh Mane Lead Design Engineer, Silabs Tech. Hyderabad.

Subject: Invitation for Guest Lecture.

Respected Sir,

With due regards, on behalf of YSPM's YTC, Satara. We would like you to have a Guest Lecture on "Industrial Opportunity in VLSI" for Electrical students on date 13/05/2023. Please intimate the date & time. The lecture will be scheduled as per your convenience at Yashoda Technical Campus, Satara.

Your valuable guidance and knowledge will certainly bring a positive change in students and we believe that your experience and knowledge to this field is unparalleled and a lecture on this topic will be of great benefit.

We look forward to a positive confirmation, an honor for us indeed.

Spiral Spring 13/05/2023

Satara*

Principal
Faculty of Engineering
YSPM's Yashoda Technical Campus,Satara

Yashoda Technical Campus Satara



Yashoda Shikshan Prasarak Mandal's YASHODA TECHNICAL CAMPUS, SATARA Faculty of Engineering Department of Electrical Engineering Guest Lecture Attendance Second Year A.Y.2022-23

Roll No	PRN No.	Name of the Student	Sign
1	2167571293001	SAYYAD ABDULKADIR JAMIL	3/423
2	2167571293002	SUYASH RAVINDRA ROKHADE	Sorrive _
3	2167571293003	VINAY SURYAKANT GHADGE	Olle
4	2167571293004	NAVALE SHUBHAM VAMAM	the 100
5	2167571293007	KUMBHAR SHREYASH DHANANJAY	Sumbhat'
6	2167571293010	KADAM SAHIL SANJAY	
7	2167571293011	THAKARE PRIYANKA KASHINATH	
8	2167571293012	YADAV OMKAR GORAKHNATH	_anility
9	2167571293013	JADHAV ROHIT DILIP	Cleby.
10	2267571293501	DESHMUKH SANDESH SAMPAT	Bahrauby .
11	2267571293502	DESHMUKH ADITYA BALASO	
12	2267571293503	MANE DIVYA LAXMAN	dr
13	2267571293504	BARPATE SANKET SARJERAO	
14	2267571293505	SHEDAGE PRAVIN SHANKAR	
15	2267571293506	RATHI SAGAR RAJESH	5 ppathil.
16	2267571293507	MANE VAISHNAVI MADHAV	
17	2267571293508	DEVKAR SHUBHAM SHARAD	Subhans
18	2267571293509	SHINDE SOURABH ANIL	
19	2267571293510	PANDIT OMKAR NITIN	O.N. Pandit
20	2267571293511	BHILARE PRAJYOT JALINDAR	botton
21	2267571293512	SHIRKE ROHIT AJIT	
22	2267571293513	KADAM OMPRASAD DIPAK	
23	2267571293514	KHOT SURAJ VILAS	
24	2267571293515	LOKHANDE HARISH SURESH	81. Sidelemach
25	2267571293516	NIKAM PRANALI PRMOD	turam
26	2267571293517	NALAWADE SHUBHAM BHANUDAS	
27	2267571293518	MOMIN ARBAZ SALIM	A.S.MOMIN
28	2267571293519	LONDHE SHUBHAM VASANT	N Sec. To
29	2267571293520	KASHID AKSHAY ARJUN	O anam
30	2267571293521	JANGAM DEEP SUNIL	Sangar
31	2267571293522	SHELKE VAIBHAV NANA	Khines
32		SHREYAS SANJAYKUMAR JADHAV	

Pour 6757

H.O.D. TOR
Electrical Englished Salara

SATAR Yashoda Technical Campus, Salara



Yashoda Shikshan Prasarak Mandal's YASHODA TECHNICAL CAMPUS, SATARA Faculty of Engineering Department of Electrical Engineering Guest Lecture Attendance Third Year A.Y.2022-23

Sr. No	Enrollment Number	Full Name	Sign
1	T2067571293001	ABHISHEK SUNIL SHINDE	Achinde
2	T2067571293002	MULANI AMAN MUNIR	@mulanc
3	T2067571293003	ASHITOSH VASANT KHARSHIKAR	(AR
4	T2067571293004	MEGHA VASANT PHALKE	matre
5	T2067571293006	BADEKAR PRADHYUMNA SANJAY	83
6	T2067571293008	SAWANT ROHAN SHARAD	D38
7	T2067571293010	VAIBHAV ANANDA SANKPAL	Con report
8	T2067571293011	SHINGATE YASH DEEPAK	surgations.
9	2167571293501	SNEHA SANTOSH CHAVAN	wall,
10	2167571293502	GULIK MINAL PANDURANG	
11	2167571293503	BARGE YATINDRA NITIN	MBarge
12	2167571293504	TONSHAL RUPESH RAJKUMAR	781
12	2167571202505	GHADAGE CHAITALI	Kritale
13	2167571293505	PANDHARINATH	mayar.
14	2167571293506	POONAM SATYAWAN JADHAV	
15	2167571293507	BANDE AJINKYA SUDHANSHU	A
16	2167571293508	JAWALE SHUBHAM SANJAY	Japale.
17	2167571293509	SAHIL ABHIJIT KADAM	Trodam
18	2167571293510	SHINDE PRANIL MADHAV	Phinde-
19	2167571293511	MULANI FAIZ KASAM	
20	2167571293512	JADHAV AKANKSHA JADHAV	
21	2167571293513	SHINDE SHUBHAM HARI	
22	2167571293514	THORAWADE PRITAM RAMESH	Rethonounde
23	2167571293515	PAWAR YASH RAJENDRA	Down
24	2167571293516	KALE AISHWARYA NANDKUMAR	9
25	2167571293517	JADHAV OMKAR GORAKHNATH	Saltoners
26	2167571293518	PRIYANKA SUDHIR PAWAR	of war
27	2167571293519	NIHAR SANJAY THORAT	
28	2167571293520	RUDRUKE SANIKA KISHOR	
29	2167571293521	PRATIK MACHHINDRANATH KUMBHAR	Trouties
30	2167571293524	KHARAT ROHIDAS LAXMAN	OK.
31	2167571293525	KULKARNI PARAG GANESH	- 1 - 1 - 1 - 1 - 1 - 1 - 1 - 1 - 1 - 1
32	2167571293527	LEMBHE MEGHRAJ BHANUDAS	
33	2167571293528	AKSHAY MAHAVIR PATIL	010



ATA Electrical Engineering

Vashoda Technical Campus. Satara

Dr. Babasaheb Ambedkar Technological University

(Established as a University of Technology in the State of Maharashtra)

(under Maharashtra Act No. XXIX of 2014)

P.O. Lonere, Dist. Raigad, Pin 402 103, Maharashtra

Telephone and Fax.: 02140 -275142

www.dbatu.ac.in




COURSE STRUCTURE AND SYLLABUS

for

Second Year B. Tech. Electrical Engineering / Electrical Engineering (Electronics and Power)/ Electrical & Electronics Engg / Electrical & Power Engineering

With effect from the Academic Year 2021-2022





DIRECTOR Yashoda Technical Campus Satara

B.Tech (Electrical Engineering / Electrical Engineering (Electronics and Power)/ Electrical & Electronics Engg / Electrical & Power Engineering)

Basic Sciences Courses(BSC)				
BTBS101	Engineering	(3-1-0)4		
	Mathematics - I			
BTBS102	Engineering Physics	(3-1-0)4		
BTBS107L	Engineering Physics	(0-0-2)1		
	Lab			
BTBS201	Engineering	(3-1-0)4		
	Mathematics - II			
BTBS202	Engineering Chemistry	(3-1-0)4		
BTBS207L	Engineering Chemistry	(0-0-2)1		
	Lab			
BTBS301	Engineering	(3-1-0)4		
	Mathematics-III			
BTBS404	Analog and Digital	(3-0-0)3		
	Electronics			
BTBSL409	Analog and Digital	(0-0-2)1		
	Electronics Lab			

Engineering	Engineering Sciences Courses(BSC)				
BTES103	Engineering Graphics	(2-0-0)2			
BTES105	Energy and	(2-0-0)2			
	Environment				
	Engineering				
BTES106	Basic Civil and	(2-0-0)			
	Mechanical				
	Engineering				
BTES108L	Engineering Graphics	(0-0-4)2			
	Lab				
BTES203	Engineering	(2-1-0)3			
	Mechanics				
BTES204	Computer	(3-0-0)3			
	Programming				
BTES205	Workshop Practice	(0-0-4)2			
BTES206	Basic Electrical and	(2-0-0)			
	Electronics				
	Engineering				
BTES208L	Engineering	(0-0-2)1			
	Mechanics Lab				
BTES305	Engineering Material	(3-0-0)			
	Science				

Humanities and Social Science Including						
Management Courses(HSSMC)						
BTHM104 Communication Skills (2-0-0)2						

BTHM109L	Communication Skills	(0-0-2)1
	Lab	
BTHM304	Basic Human Rights	Audit
BTHM506	Foreign Languages	Audit
	(A) Japanese	
	Language	
	(B) German	
	Language	
BTHM706	Engineering	Audit
	Operations and	
	Project Management	

Professional	Professional Core Course (PCC)				
BTEEC302	Electrical Machines-I	(3-1-0)4			
BTEEC303	Electrical and	(3-1-0)4			
	Electronics				
	Measurement				
BTEEL306	Electrical Machines	(0-0-2)1			
	Lab				
BTEEL307	Electrical and	(0-0-2)1			
	Electronics				
	Measurement Lab				
BTEEC401	Network Theory	(3-1-0)4			
BTEEC402	Power System	(3-1-0)4			
BTEEC403	Electrical Machines-II	(3-1-0)4			
BTEEL406	Network Theory Lab	(0-0-2)1			
BTEEL407	Power System Lab	(0-0-2)1			
BTEEL408	Electrical Machines-II	(0-0-2)1			
	Lab				
BTEEC501	Power System	(3-1-0)4			
	Analysis				
BTEEC502	Microprocessor and	(3-0-0)3			
	Microcontroller				
BTEEC503	Power Electronics	(3-1-0)4			
BTEEL507	Power System	(0-0-2)1			
	Analysis Lab				
BTEEL508	Microprocessor and	(0-0-2)1			
	Microcontroller Lab				
BTEEL509	Power Electronics Lab	(0-0-2)1			
BTEEC601	Switchgear Protection	(3-0-0)3			
BTEEC602	Electrical Machine	(3-1-0)4			
	Design				
BTEEC603	Control System	(3-1-0)4			
	Engineering				





BTEEL606	Switchgear Protection	(0-0-2)1
	Lab	
BTEEL607	Electrical Machine	(0-0-2)1
	Design Lab	
BTEEL608	Control System	(0-0-2)1
	Engineering Lab	
BTEEC701	High Voltage	(3-1-0)4
	Engineering	
BTEEC702	Power System	(3-1-0)4
	Operation and Control	
BTEEL707	High Voltage	(0-0-2)1
	Engineering Lab	

Professional 1	Elective Course (PEC)	
BTEEPE405	(A)Electromagnetic	(3-0-0)3
	Field Theory	
	(B)Signals and	
	System	
	©Advance	
	Renewable Energy	
	Sources	
	(D)Electronic	
	Devices and Circuits	
BTEEPE504	(A)Industrial	(3-0-0)3
	Automation	
	(B)Power Quality	
	Issues	
	©HVDC	
BTEEPE604	(A)Application of	(3-0-0)3
	Power Electronics	
	in Power System	
	(B)Smart Grid	
	Technology	
	©Modeling,	
	Simulation and	
	Control of Electric	
	Drives	
BTEEPE703	(A)Energy Audit and	(3-0-0)3
	Conservation	
	(B)Electrical System	
	Design for Building	
	©Flexible AC	
	Transmission System	
	(D)Electrical	
	Utilization	

Open Elective Course (OEC)					
BTEEOE505	(A)Embedded	(3-0-0)3			
	System				
	(B)Electrical Safety				

	0.00	
	©Condition	
	Monitoring of	
	Electric Apparatus	
BTEEOE605	(A)E-waste	(3-0-0)3
	Management	
	(B)Power Plant	
	Engineering	
	©Sensor Technology	
	(D)Lightning	
	Interaction with	
	Power System	
BTEEOE704	(A)Process Control	(3-0-0)3
	Instrumentation	
	(B)Biomedical	
	Instrumentation	
	©Mechatronics	
BTEEOE705	(A)Testing,	(3-0-0)3
	Maintenance and	
	Commissioning of	
	Electrical Equipment	
	(B)Electric and	
	Hybrid Electric	
	Vehicles	
	©Internet of Things	
	(IoT)	

Seminar / Mi	ini Project / Internship	
BTES209S	Seminar	(0-0-2)1
BTES211P	(Internship – I)	1
	Field Training /	
	Internship/Industrial	
	Training (minimum	
	of 4 weeks which can	
	be completed	
	partially in first	
	semester and second	
	Semester or in at one	
	time).	
BTEEM308	Miniproject-I	(0-0-4)2
BTEEP410	(Internship – II)	1
BTEEM509	Miniproject-II	(0-0-2)1
BTEES609	Seminar	(0-0-4)2
BTEEP610	(Internship – III)	
BTEEM708	In house project-I /	(0-0-4)2
	Mini project-III	

Project(MP)		
BTEEP802	In house project-I /	(0-0-26)
	Internship & Project	13
	in Industry	





B.Tech (Electrical Engineering / Electrical Engineering (Electronics and Power)/ Electrical & Electronics Engg / Electrical & Power Engineering)

Plan of Study:

No.of								
Courses								
1	I	II	III	IV	V	VI	VII	VIII
2	BTBS101	BTBS201	BTBS301	BTEEC401	BTEEC501	BTEEC601	BTEEC701	BTEEPE801
3	BTBS102	BTBS202	BTEEC302	BTEEC402	BTEEC502	BTEEC602	BTEEC702	BTEEP802
4	BTES103	BTES203	BTEEC303	BTEEC403	BTEEC503	BTEEC603	BTEEPE703	
5	BTHM104	BTES204	BTHM304	BTBS404	BTEEPLE504	BTEEPE604	BTEE0E704	
6	BTES105	BTES205	BTES305	BTEEPE405	BTEEOE505	BTEE0E605	BTEE0E705	
7	BTES106	BTES206	BTEEL306	BTEEL406	BTHM506	BTEEL606	BTHM706	
8	BTBS107L	BTBS207L	BTEEL307	BTEEL407	BTEEL507	BTEEL607	BTEEL707	
9	BTES108L	BTES208L	BTEEP308	BTEEL408	BTEEL508	BTEEM608	BTEEM708	
10	BTHM109L	BTES209S	BTES211P	BTEEL409	BTEEPE509	BTEEP609	BTEEP609	
11		BTES211		BTEEP410	BTEEP409			



B.Tech (Electrical Engineering / Electrical Engineering (Electronics and Power)/ Electrical & Electronics Engg / Electrical & Power Engineering)

A. Program Educational Objectives (PEOs)

Graduates will able to-

- 1.To equip graduates with a strong foundation in engineering sciences and Electrical Engineering fundamentals to become effective collaborators, researchers and real-time problem solver with technical competencies.
- 2.Perceive the limitation and impact of engineering solutions in social, legal, environmental, economical and multidisciplinary contexts.
- 3.Excel in Industry/technical profession, higher studies, and entrepreneurship exhibiting global competitiveness.

B. Program Outcomes (POs)

Engineering Graduate will be able to –

- 1. **Engineering knowledge**: Apply the knowledge of mathematics, science, engineering fundamentals, and an engineering specialization to the solution of complex engineering problems.
- 2. **Problem analysis**: Identify, formulate, review research literature, and analyze complex engineering problems reaching substantiated conclusions using first principles of mathematics, natural sciences, and engineering sciences.
- 3. **Design/development of solutions**: Design solutions for complex engineering problems and design system components or processes that meet the specified needs with appropriate consideration for the public health and safety, and the cultural, societal, and environmental considerations.
- 4. **Conduct investigations of complex problems:** Use research-based knowledge and research methods including design of experiments, analysis and interpretation of data, and synthesis of the information to provide valid conclusions.
- 5. **Modern tool usage:** Create, select, and apply appropriate techniques, resources, and modern engineering and IT tools including prediction and modeling to complex engineering activities with an understanding of the limitations.
- 6. **The engineer and society:** Apply reasoning informed by the contextual knowledge to assess societal, health, safety, legal and cultural issues and the consequent responsibilities relevant to the professional engineering practice.
- 7. **Environment and sustainability:** Understand the impact of the professional engineering solutions in societal and environmental contexts, and demonstrate the knowledge of, and need for sustainable development.
- 8. **Ethics:** Apply ethical principles and commit to professional ethics and responsibilities and norms of the engineering practice.
- 9. **Individual and team work:** Function effectively as an individual, and as a member or leader in diverse teams, and in multidisciplinary settings.
- 10. **Communication:** Communicate effectively on complex engineering activities with the engineering community and with society at large, such as, being able to comprehend and write effective reports and design documentation, make effective presentations, and give and receive clear instructions.

Yashoda Technical Campus Satara

- 11. **Project management and finance:** Demonstrate knowledge and understanding of the engineering and management principles and apply these to one's own work, as a member and leader in a team, to manage projects and in multidisciplinary environments.
- 12. **Life-long learning:** Recognize the need for, and have the preparation and ability to engage in independent and life-long learning in the broadest context of technological change.



B.Tech (Electrical Engineering / Electrical Engineering (Electronics and Power)/ Electrical & Electronics Engg / Electrical & Power Engineering)

Curriculum of Second Year

Semester III

Course	Course	Course Title	Te	Teaching Evaluation Scheme			me	Credit		
Category	Code		S	Scheme						
			L	T	P	CA	MSE	ESE	Total	
BSC	BTBS301	Engineering Mathematics-III	3	1	-	20	20	60	100	4
PCC1	BTEEC302	Electrical Machines-I	3	1	-	20	20	60	100	4
PCC2	BTEEC303	Electrical and Electronics	3	1	-	20	20	60	100	4
		Measurement								
HSSMC	BTHM304	Basic Human Rights	2	-	-					Audit
ESC	BTES305	Engineering Material Science	3	-	-	20	20	60	100	3
LC	BTEEL306	Electrical Machines-I Lab			2	60		40	100	1
LC	BTEEL307	Electrical and Electronics			2	60		40	100	1
		Measurement Lab								
Project	BTEEP308	Mini Project-I			4	60		40	100	2
Internship	BTES211P	Internship-I Evaluation						50	50	1
			14	3	8	260	80	410	750	20

Semester IV

Course	Course	Course Title	Te	achi	ng	E	Evaluation Scheme			Credit
Category	Code		S	chen	1e					
			L	T	P	CA	MSE	ESE	Total	
PCC3	BTEEC401	Network Theory	3	1	-	20	20	60	100	4
PCC4	BTEEC402	Power System	3	1	-	20	20	60	100	4
PCC5	BTEEC403	Electrical Machine-II	3	1	-	20	20	60	100	4
BSC	BTBS404	Analog and Digital Electronics	3	-	-	20	20	60	100	3
PEC1	BTEEPE405	Group A	3	-		20	20	60	100	3
LC	BTEEL406	Network Theory Lab	-	-	2	30		20	50	1
LC	BTEEL407	Power System Lab	-	-	2	30		20	50	1
LC	BTEEL408	Electrical Machine-II Lab	-	-	2	30		20	50	1
LC	BTEEL409	Analog and Digital Electronics	-	-	2	30		20	50	1
		lab								
Internship	BTEEP410	Internship-II (minimum of 4	-	-	-	-	-	-	-	-
		weeks which can be completed								
		partially in third or fourth								
		semester or in at one time)								
						220	100	380	700	22

Group-A

- (A)Electromagnetic Field Theory
- (B) Signals and System
- (C) Advance Renewable Energy Sources
- (D) Electronic Devices and Circuits



(BTBS301) ENGINEERING MATHEMATICS

04 Credits

Unit 1: Vector Calculus 9 Hours

Vector Algebra, Cartesian, Cylindrical and Spherical Co-ordinate System. Transformation of Variables from Cartesian to Cylindrical and Spherical Coordinate System and Vice-Versa Coulomb's Law, Electric Field Intensity, Field of _N' Point Charges, Field of Line and Sheet of Charge, Electric Flux Density, Gauss's Law and Its Applications, Divergence and Divergence Theorem

Unit 2: Complex Numbers

9 Hours

Complex Numbers, geometric representation, powers and roots of complex numbers, Functions of a complex variable, Analytic functions, Cauchy-Riemann equations; elementary functions, Conformal mapping (for linear transformation); Contours and contour integration, Cauchy's theorem, Cauchy integral formula; Power Series and properties

Unit 3: Fourier Series 9 Hours

Introduction, Dirichlet Conditions, Fourier Series and its Coefficients for a given range, Even, odd functions and Fourier Series, Half-range Series, problems, Parseval Identity, Complex form of Fourier Series.

Unit 4: Differential Eqns., First Order ODE,

9 Hours

Differential Eqns., First Order ODE, y'=f(x,y)- geometrical interpretation of solution, Eqns. reducible to separable form, Exact Eqns., integrating factor, Linear Eqns., Orthogonal trajectories,

Unit 5: Bessel functions 9 Hours

Fourier Method for IBV problem for wave and heat equation, rectangular region, Fourier method for Laplace equation in 3 dimensions, Numerical Methods for Laplace and Poisson's equation. Biot-Savart, Amperes Circuital Laws and their Applications, Curl, Stoke's Theorem, Magnetic Flux Density, Scalar and Vector Magnetic Potential, Maxwell's Equations in Steady Electric and Magnetic Fields 30 ,FOURIER TRANSFORMS: Fourier Integral representation, Fourier integrals, Fourier transforms, Sine, Cosine transforms, inverse transforms, Illustrations, Properties, Parseval Identity, evaluation of certain real integrals.

Text Books:

- 1. Higher Engineering Mathematics by B. S. Grewal, Khanna Publishers, New Delhi.
- 2. Advanced Engineering Mathematics by Erwin Kreyszig, John Wiley & Sons, New York.
- 3. A Course in Engineering Mathematics (Vol III) by Dr. B. B. Singh, Synergy Knowledge ware, Mumbai.
- 4. A Text Book of Applied Mathematics (Vol I & II) by P. N. Wartikar and J. N. Wartikar, Pune Vidyarthi Griha Prakashan, Pune.
- 5. Higher Engineering Mathematics by H. K. Das and Er. Rajnish Verma, S. Chand & CO. Pvt. Ltd., New Delhi.

Reference Books:

- 1. Higher Engineering Mathematics by B. V. Ramana, Tata McGraw-Hill Publications, New Delhi.
- 2. A Text Book of Engineering Mathematics by Peter O' Neil, Thomson Asia Pte Ltd., Singapore.
- 3. Advanced Engineering Mathematics by C. R. Wylie & L. C. Barrett, Tata Mcgraw-Hill Publishing Company Ltd., New Delhi.

Yashoda Technical Campus Satara

Unit 1: Single Phase Transformer

7 Hours

Transformer construction, Ideal and practical transformer, exact and approximate equivalent circuits, no load and on load operation, phasor diagrams, power and energy efficiency, voltage regulation, parallel operation, effect of load on power factor, Per Unit system, excitation phenomenon in transformers, switching transients, Auto transformers, Variable frequency transformer, voltage and current transformers, welding transformers, Pulse transformer and applications

Unit 2: Three Phase Transformers

8 Hours

Constructional features of three phase transformers, Cooling methodology, Standard and special transformer connections, Phase conversion, Parallel operation of three phase transformers, three winding transformers and its equivalent circuit, On load tap changing of transformers, Modern trends in transformers, Type and routine tests, Standards.

Unit 3: Electromechanical Energy Conversion Principles

6 Hours

Energy in a magnetic systems, field energy and mechanical force, energy in singly and multiply excited magnetic systems, determination of magnetic force and torque from energy and coenergy, Forces and torques in magnetic field systems, dynamic equations of electromechanical systems and analytical techniques.

Unit 4: DC Generators 9 Hours

Construction of armature and field systems, Working, types, emf equation, Armature windings, Characteristics and applications, Building of emf, Armature reaction - Demagnetizing and Cross magnetizing mmfs and their estimation; Remedies to overcome the armature reaction; Commutation process, Causes of bad commutation and remedies: Construction of armature and field systems, Working, types, emf equation, Armature windings, Characteristics and applications, Building of emf, Armature reaction - Demagnetizing and Cross magnetizing mmfs and their estimation; Remedies to overcome the armature reaction; Commutation process, Causes of bad commutation and remedies,

Unit 5: D.C. Motors 9 Hours

Principles of working, Significance of back emf, Torque Equation, Types, Characteristics and Selection of DC Motors, Starting of DC Motors, Speed Control, Losses and Efficiency, Condition for Maximum Efficiency, Braking of DC Motors, Effect of saturation and armature reaction on losses; Applications, Permanent Magnet DC Motors, Type and Routine test

Unit 6: Special Machines

6 Hours

Constructional details of reluctance machine, variable-reluctance machines, basic VRM analysis, practical VRM analysis, stepper motors and their analysis, Brushless DC motors.

Text Books:

- 1. J. B. Gupta," Theory and Performance of Electrical Machines," S. K. Kataria& Sons, New Delhi
- 2. P. S. Bimbra," Electrical Machinery", Khanna Publishers
- 3. B. L. Theraja, A. K. Theraja," A text book of Electrical Technology," S. Chand Publishers
- 4. Asfaq Hussein," Electric Machines," Danpat Rai Publisher

Yashoda Technical Campus Satara

Reference Books:

- 1. Bhattacharya S. K, "Electrical Machines",(Tata McGraw Hill Publications)
- 2. Kothari Nagrath, "Electrical Machines", (Tata McGraw Hill Publications)
- 3. M. N. Bandopadhyay, "Electrical Machines", (Tata McGraw Hill Publications)
- 4. Fitzaralda, "Electrical Machines", (Tata McGraw Hill Publications)



Unit 1: Philosophy of Measurement

4 Hours

Introduction to Measurement, Methods of Measurements, Measurement System, Instruments, Classification of Instruments, Characteristics of Instruments & Measurement System, Errors in Measurement, Types of Errors, Calibration, Standards and their classifications.

Unit 2: Analog Measurement of Electrical Quantities

8 Hours

Classification of Analog Instruments, Principle of Operation, Operating Torques, Different types of Damping and Control Systems, Types of Instrument: PMMC, Extension of Range of PMMC Instruments, Moving Iron, Electro-dynamometer, Hot wire, Thermocouple, Induction, Electrostatic, Rectifier.

Power Measurement: Power measurement in AC and DC circuits, Power and Power Factor, Electrodynamometer-type Wattmeter, Induction-type Wattmeter, Power measurement in Polyphase systems, Power measurement in Three-Phase systems, Reactive Power measurements, Power measurement with Instrument Transformers - Potentiometer and Current Transformer.

Measurement of Energy: Induction-type Energy Meter, Errors in Induction-type Energy Meters and their compensation, Testing of Energy Meters.

Unit 3: A.C. and D.C. Bridges

8 Hours

Measurement Resistance: Wheatstone Bridge, Kelvin Bridge Method, Kelvin Double Bridge Method, Ammeter-Voltmeter Method, Direct deflection method, Loss of charge method, Megohm Bridge, Megger.

Measurement of Inductance and Capacitance: Maxwell Bridge, Hays Bridge, Anderson Bridge, De-Sauty Bridge, Schering Bridge, Wien Bridge.

Localisation of Cable Faults: Murray Loop Test, Varley Loop Test.

Magnetic Measurements: Ballistic Galvanometer, Flux Meter, Maxwell's Bridge Method, AC Potentiometer Method.

Unit 4: Digital Measurement of Electrical Quantities

7 Hours

Concept of Digital Measurement, Block diagram of Digital Instrumentation System, Digital versus Analog Instrument, Digital Voltmeter, Types of Digital Voltmeter, Digital Multi-meter Digital Counter, Digital Frequency Meter, **Power Analyzer &** Harmonic Analyzer, Spectrum & Wave analyzer, Oscilloscopes, Cathode Ray Oscilloscope (CRO), Digital Storage Oscilloscopes (DSO), Signal Generator, Q-Meter.

Unit 5: Transducers 8 Hours

Definition, Classification & selection of transducers, Characteristics, Transducers for measurement of Displacement (RVDT & LVDT), Speed, Angular Rotation, Altitude, Force, Torque, Humidity and Moisture, Pressure, Strain and Temperature (Thermocouple and RTD method), Position, Hall Effect transducer and applications. Instrumentation amplifiers, Signal Conditioning, Data Transmission and Telemetry, Data Acquisition Systems.

SATARA

Satara

Displays and Recorders: Different types of Display – Different types of Recorder: Graphic Recorder, Strip Chart Recorder, Galvanometric and Potentiometer type Recorders, X-Y Recorder, Circular Chart Recorder, Magnetic Tape Recorder, Digital Recorders, Printer and Plotter (Block Diagram, theory and applications only)

Reference Books/ Text Books:

- 1. E.W. Golding & F.C. Widdis, "Electrical Measurement & Measuring Instrument", A.H. Wheeler & Co. India.
- 2. A.K. Sawhney, "Electrical & Electronic Measurement & Instrument", Dhanpat Rai & Sons.
- 3. Forest K. Harries, "Electrical Measurement", Willey Eastern Pvt. Ltd. India.
- 4. M.B. Stout, "Basic Electrical Measurement" Prentice hall of India.
- 5. W.D. Cooper, "Electronic Instrument & Measurement Technique", Prentice Hall International.
- 6. J.B. Gupta, "Electrical Measurements and Measuring Instruments", S.K. Kataria & Sons.
- 7. Prithwiraj Purkait, Budhaditya Biswas, Santanu Das and Chiranjib Koley, "Electrical and Electronics Measurements and Instrumentation", McGraw Hill.



BTHM304 BASIC HUMAN RIGHTS

Audit Course

Unit 1: The Basic Concepts

6Hrs

Individual, Group, Civil Society, State, Equality, Justice, Human Values: - Humanity, Virtues, Compassion.

Unit 2: Human Rights and Human Duties:

6 Hrs

Origin, Civil and Political Rights, Contribution of American Bill of Rights, French Revolution, Declaration of Independence, Rights of Citizen, Rights of working and Exploited people, Fundamental Rights and Economic program, India's Charter of freedom

Unit 3: Society, Religion, Culture, and their Inter-Relationship

6 Hrs

Impact of Social Structure on Human behaviour, Roll of Socialization in Human Values, Science and Technology, Modernization, Globalization, and Dehumanization.

Unit 4: Social Structure and Social Problems

6 Hrs

Social and Communal Conflicts and Social Harmony, Rural Poverty, Unemployment, Bonded Labour, Migrant workers and Human Rights Violations, Human Rights of mentally and physically challenged.

Unit 5: State, Individual Liberty, Freedom and Democracy

6 Hrs

The changing of state with special reference to developing countries, Concept of development under development and Social action, need for Collective action in developing societies and methods of Social action, NGOs and Human Rights in India: - Land, Water, Forest issues.

Unit 6: Human Rights in Indian Constitution and Law

6 Hrs

The constitution of India:

- (i) Preamble
- (ii) Fundamental Rights
- (iii) Directive principles of state policy
- (iv) Fundamental Duties
- (v) Some other provisions

Universal declaration of Human Rights and Provisions of India, Constitution and Law, National Human Rights Commission and State Human Rights Commission

Reference Books:

- 1. Shastry, T. S. N., India and Human rights: Reflections, Concept Publishing Company India (P Ltd.), 2005.
- 2. Nirmal, C.J., Human Rights in India: Historical, Social and Political Perspectives (Law in India), Oxford India.



Unit: 1 Electrical Conducting Materials

7 Hours

Introduction, Crsytal structure, atomic bonding, Electronic and Ionic Conduction, Conductivity in Metals, Ohm's Law, Relaxation Time, Collision Time, Mean Free Path of an Electron, Electron Scattering, Resistivity of Metals, Effect of Temperature and Impurity on Conductivity, Joule's Law, High Conductivity And Resistivity Materials, Superconductivity and Applications Conducting materials: quantum free electron theory- Fermi-Dirac distribution - Materials for electric resistances.

Unit 2: Dielectric Materials

7 Hours

Crystalline structure-perfection/imperfection, Dielectric as Electric Field Medium, Dielectric constant and polarizability, types of polarization,leakage currents, dielectric loss, dielectric strength,breakdown voltage,temperature and frequency dependences of Dielectric parameter, internal fields in solids, Clausius-Mosotti equation, ferroelectric, pyroelectric and piezoelectric materials, applications of dielectric materials

Unit 3: Semiconductor Materials

7 Hours

Semiconductors: Mechanism of conduction in semiconductors. Properties of semiconductors, Silicon wafers, integration techniques, Large and very large scale integration techniques (VLSI). Properties of Semiconductors: Electron-hole concentration, Fermi level, Generation and recombination, carrier lifetime, diffusion length. Scattering and mobility of carriers. Einstein relation.LASER Plain carbon steels and their applications. Alloy steels: High speed steels, stainless steels,HSLA; Non Ferrous alloys: Al alloys, Cu alloys, applications of these alloys

Unit 4: Magnetic Materials

7 Hours

Classification of magnetic materials, spontaneous magnetization in ferromagnetic materials, Magnetostriction, diamagnetism, magnetically soft and hard materials, special purpose materials, feebly magnetic materials, Ferrites, cast and cermet permanent magnets, ageing of magnets. factors effecting permeability and hysteresis, Ferromagnetic materials, properties of ferromagnetic materials in static fields, curie point, anti-ferromagnetic materials, piezoelectric materials ,pyro electric materials Magnetic Properties of Materials: Atomic Interpretation of Diamagnetic, Paramagnetic, Anti-Ferromagnetic and Ferromagnetic Materials. Ferromagnetic Domain, Magnetic Materials for Ferromagnetic Tape And Memory Devices, Magnetic materials: magnetic materials used in electrical machines instruments.

Unit 5: Special Purpose Materials

05 Hours

Refractory Materials, Structural Material's, Radioactive Materials, Galvanization and Impregnation of materials, Non Destructive Testing: Ultrasonic Radiography, X-ray diffraction- Bragg's law.

Text Books:

1. Material Science and Engineering – V. Raghavan

Reference Books

- 1. Electrical Engineering Materials A.J. Dekker
- 2. Science of Engineering Materials and Carbon Nanotubes C.M. Srivastava and C. Srinivasan
- 3. Solid State Physics A.J. Dekker.



(BTEEL306)ELECTRICAL MACHINE-I LABORATORY

Perform Any eight experiment from given list as a part of practical submission

List of Experiments

- 1. To perform the polarity test on single phase transformer
- 2. To perform the transformation ratio test on single phase transformer
- 3. To perform the following three phase transformer connections:
 - 1) Star-star
- 2) Star-Delta
- 3) Delta Delta
- 4) Delta –Star
- 5)Open Delta
- 6) Scott Connection
- 4. To perform the direct loading test on three phase transformer to calculate efficiency and regulation
- 5. To perform the indirect loading test on three phase transformer to calculate efficiency
- 6. To perform the parallel operation of two single phase transformers.
- 7. To study D. C. Machine
- 8. To draw the speed characteristics of DC shunt motor by- (1) Armature Control method (2) Field Control method
- 9. To perform the load test on DC Shunt motor.
- 10. To study the load characteristics of DC generator
 - I) Cumulative compound generator.
 - II) Differential compound Generator
- 11. To study the magnetization ,internal and External characteristics of a D. C. generator
- 12. To Study Starters for DC Shunt Motor.



BTEEL307 ELECTRICAL & ELECTRONICS MEASUREMENTS LABORATORY 1 Credit

List of Experiments: (Perform minimum 8-10 experiments from following list)

- 1) Measurement of Low resistance by Kelvin Double bridge.
- 2) Measurement of High resistance and Insulation resistance using Megger.
- 3) Measurement of Inductance by Maxwell bridge, Hays bridge, Anderson bridge.
- 4) Measurement of Capacitance by De Sauty bridge, Schering bridge.
- 5) Measurement of Earth resistance using Earth Tester.
- 6) Study the extension of Voltmeter, Ammeter and Wattmeter.
- 7) Measurement of three phase power by Two Wattmeter and One Wattmeter method.
- 8) Study of types of instrument: PMMC, Moving Iron, Electro-dynamometer, Hot wire, Thermocouple, Induction, Electrostatic, Rectifier.
- 9) Study of Energy Meter.
- 10) Study of Instrument T/F and its types.
- 11) Characterize the temperature sensor (RTD):
 - a) Static Characteristics of RTD: Study the change in resistance of RTD probe depending on the process temperature.
 - b) Dynamic characteristics: Study the dynamic response of RTD probe
- 12) Characterize the Thermocouple:
 - a) Static Characteristics of Thermocouple: Study the change in EMF of a thermocouple in response to the process temperature.
 - b) Dynamic characteristics of Thermocouple: Study the dynamic response of Thermocouple.
- 13) Characterize of LVDT: To find the effect of various parameters like change in supply voltage, change in supply frequency on output of given LVDT
- 14) Characterize the strain gauge sensor:
 - a) Study of Strain Gauge: To study the working principle of strain gauge.
 - b) Study of effect of change in position of weight applied on Strain Gauge performance.
 - c) Study of effect of change in temperature on the performance of Strain Gauge.
- 15) Measurement of phase difference and frequency of a sinusoidal ac voltage using C.R.O.
- 16) Study of storage oscilloscope and determination of transient response of RLC circuit.



Guidelines:

Stages	Work to be carried	Time
I	Selection of a mini viable project idea (Hardware or Software)	4 hours
	Based) on recent trends in Electrical Engineering.	
II	Study various resources and components in electrical engineering	6 hours
	projects	
	Application of those components in Selected Project	
III	Study of Circuit Diagram	
	Study datasheet of basic circuit components of a project	6 hours
	• Study various software in building of project like SCILAB,	
	MATLAB or other circuit Simulator	
IV	Designing of PCB for selected Project once tested on breadboard	4 hours
V	Verification of the results obtained of the working model or the	4 hours
	simulation results.	
	Compare with desired results and take corrective action	
VI	Completion of project by developing the Project Report and	6 hours
	submitting the report to the concerned to receive the final credits.	



Unit 1:Active & Passive Circuit Element

7 Hours

Independent & dependent voltage & current sources, R, L, C, self and mutual inductance circuit parameters, Their mathematical models, Voltage- current- power relations, Independent voltage and current sources, dependent sources, Source transformation, star-delta conversion. Classification of element: Lumped and distributed, Linear and non-linear, Unilateral and Bilateral, Time invariant and variant.

Unit 2: Network theorems

12Hours

Kirchhoff's laws (KCL and KVL), Mesh analysis, nodal analysis, Solution of D.C. resistive network, writing loop equations, Node equations directly in matrices form, super node and super mesh analysis, Superposition theorem, Thevenin's theorem, Norton's theorem, Reciprocity theorem, Maximum power transfer theorem, Substitution theorem, Millman's Theorem, Tellegen's theorem for D.C and A.C. circuits.

Graph Theory: Network topology, graph, Tree, Branches, Chords, incidence, cut set and tie set matrix using network topology, Concept of duality & dual networks.

Unit 3: Transient Response Analysis in circuit

7 Hours

Initial and final condition of circuit, procedure for evaluating initial conditions, solution of first and Second order differential equations of series & parallel R-L, R-C, R-L-C circuits, Time constant, General & particular solutions, Particular integral & complimentary functions, Numerical

Unit 4: Application of Laplace's Transform

7 Hours

Standard test input signal- Unit step, Impulse & ramp functions and their Laplace transform, Solution of differential equation using Laplace transform, solve of R-L, R-C, R-L-C circuits using Laplace transform, Transient and steady state response of RL and RC circuit to various functions using Laplace transform.

Two port network: Terminals terminal pairs, Driving points & transfer admittance, Transfer functions, Concept of poles & zeroes, Two port networks, Z, Y & the transmission parameters relationship between parameter sets.

Unit 5: Sinusoidal Steady State A. C. Circuit

7 Hours

R-L-C series circuits, Series resonance Variation of Z with frequency, maximum value of VC & VL, Magnification, Bandwidth, Q factor. Parallel Resonance: Resonance frequency for tank circuit frequency, Locus diagram of series R-L, R-C with variable R & X.

Filter: Introduction classification, Low pass, High pass, Band pass & band reject filter, active & passive filters. Application of Fourier series, Expansion for periodic & non-sinusoidal waveforms.

Text/Reference Books:

1. N Balabanian and T.A. Bickart, "Linear Network Theory: Analysis, Properties, Design and Synthesis", Matrix Publishers, Inc. 1981.

2. L.O. Chua, C.A. Desoer, E.S. Kuh, "Linear and Nonlinear Circuits", McGraw HillInternational pus Edition 1987.

- 3. Van Valkenburg, "Network Analysis", Third Edition, 2009, Prentice Hall of India.
- 4. Sudhakar, A.Shyammohan, "Circuits and Network", Third Edition, 2006, Tata McGrawHill
- 5. D. Roy Choudhury, "Networks and systems". New Age International Publishers
- 6. Kelkar and Pandit, "Linear Network Theory", Pratibha Publication.
- 7. Mahmood Nahvi, Joseph AEdminister, "Schaum's Outline of Electric Circuits", 6th edition, Tata McGraw-Hill.



Unit 1: Electrical Power Generation

9 Hours

Evolution of Power Systems, Typical Layout of an Electrical Power System–Introduction to different sources of energy. Construction and working of thermal power plants, Hydro power station, Nuclear Power Plant with neat block diagram of main parts. Descriptive treatment of alternator exciter & excitation systems, major electrical equipments in generating stations.

Unit 2: Electrical Design of Overhead Transmission Lines

9 Hours

Line conductors, inductance and capacitance of single phase and three phase lines with symmetrical and unsymmetrical spacing, concept of GMD and GMR, Composite conductors-transposition, bundled conductors, and effect of earth on capacitance, skin effect, proximity effect, Ferranti Effect.

Corona: Introduction, Factors affecting corona loss and methods of reducing corona loss, Disadvantages of corona.

Unit 3: Mechanical Design of Transmission Lines

8 Hours

Types of conductors, Choice of conductor materials, Stranded copper & ACSR conductor, Insulation consideration, Different types of insulator, supports, distribution of voltage across the insulator string, String efficiency, Effect of wind & ice coating on transmission line, sag due to equal & unequal supports, with their derivation, Numericals.

Unit 4: Performance of Transmission Lines

8 Hours

Classification of overhead transmission lines, important terms, performance of single phase short transmission lines, three phase short transmission lines, effect of load power factor on regulation and efficiency, different types of medium transmission line, Analysis of long transmission lines, generalized constant of transmission line, determination of generalized constant of transmission lines, percentage regulation, Transmission efficiency, numerical based on above.

Unit 5: AC & DC Distribution

8 Hours

Classification of Distribution system, Requirement of distribution system, design consideration in distribution system. AC Distribution: Calculations, method of Solving AC Distribution problem, three phase unbalanced load, four wire unbalanced star connected load, ground detector, DC Distribution: types, DC distribution calculation, three wire DC system.

Text/References:

REFERENCES:

- 1. V.K Mehta & Rohit Mehta. "Principles of Power System" S Chand Publications
- 2. Gupta B. R. "Power Plant Engineering".(Eurasia publications)
- 3. Nag P. K. "Power Plant Engineering", (Tata McGraw Hill Publications)
- 4. Kothari Nagrath, "Electric Power System", (Tata McGraw Hill Publications)
- 5. Wadhva S. L., "Electric Power System", (Tata McGraw Hill Publications)
- 6. Stevension W. B., "Power System", (English Language Book Society publications)



(BTEEC403)ELECTRICAL MACHINE-II

04 Credits

Unit 1: Basic Concepts in A.C. Machines

5 Hours

Classification of A.C. Machines, principle of operation and constructional features of synchronous and induction machines, rotating mmf waves in A.C. Machines

Unit 2: Constructional Armature windings

5 Hours

Introduction, ac machine windings, winding factors, the emf equation, harmonics in generated emf, causes of harmonics and their suppressions

Unit 3: Synchronous Machines

9 Hours

Synchronous Machines: Construction, types, armature reaction, circuit model of synchronous machine, determination of synchronous reactance, phasor diagram, power angle characteristics, parallel operation of synchronous generators, synchronizing to infinite bus bars, two axis theory, synchronous motor operation, characteristic curves, synchronous condenser, dynamics.

Unit 4: Three phase Induction (Asynchronous) Motor

9 Hours

Types of induction motor, flux and mmf waves, development of circuit model, power across air gap, torque and power output, oc and sc tests, circle diagram, starting methods, cogging and crawling, speed control, deep bar/ double cage rotor, induction generator, induction machine dynamics, high efficiency induction motors

Unit 5: Fractional Kilowatt Motors

6 Hours

Introduction, single phase induction motors, double revolving field theory, circuit model of single phase induction motor, determination of circuit parameters

Unit 6: Special Machines

6 Hours

Single phase synchronous motors, permanent magnet ac motors, ac servomotors, linear induction motor

Text Books:

- 1. J. B. Gupta," Theory and Performance of Electrical Machines," S. K. Kataria& Sons, New Delhi
- 2. P. S .Bimbra," Electrical Machinery", Khanna Publishers
- 3. B. L. Theraja, A. K. Theraja," A text book of Electrical Technology," S. Chand Publishers
- 4. Asfaq Hussein," Electric Machines," Danpat Rai Publisher

Reference Books:

- 1. 1.Say M. G., "Design & performance of A.C. Machines", (Book Publications, 3rd edition)
- 2. 2..Bhimra P. S., "Electric Machines", (South Ex Publications, New Delhi)
- 3. D. P. Kothari, I. J. Nagrath,"Electric Machines ", Tata McGraw Hill Publication, Fourth edition, reprint 2012.
- 4. A. F. Puchstein, T.C. Lloyd, A.G. Conrad, "Alternating current machines", John Wiley and Sons, New York 1954.
- 5. A.E. Fitzgerald, Charles Kingsley Jr., Stephen D. Umans ,"Electric Machinery", Tata McGraw Hill Publication, sixth edition 2002 4. Fitzaralda, "Electrical Machines", (Tata McGraw Hill Publications))

Unit 1: Transistor as an Amplifier

5 Hours

Load line, Small signal low frequency analysis of single stage amplifier in different configuration, High frequency equivalent circuit of transistor (hybrid pi), Cascade amplifier, High input resistance circuits-C coupled amplifier Frequency response, Definition of 3 dB bandwidth, Effect of cascading on gain & BW, Classification of amplifiers

Unit 2: operational amplifier

6 Hours

Block diagram of operational amplifier, Properties of ideal operational amplifier, Explanation of different terms appearing in OP-Amp application (offset, bias, quantities, PSRR, CMRR, Ad, AC, Slew rate etc.), Operation of circuit diagram of OP-Amp using discrete components & I.C. diagram, Different types of current of current sources in I.C. technology, frequency response of OP-Amp, OP-Amp parameters & minimization technique of temperature effect, Inverting & Non-inverting operation of Op-Amp & analysis for AG, RI, RO, Linear & non-linear circuit application of OP-Amp

Unit 3: Number Systems

6 Hours

Basic Logic Gates & Boolean Algebra: Binary Arithmetic & Radix representation of different numbers. Sign & magnitude representation, fixed point representation, complement notation, various codes & arithmetic in different codes & their inter conversion. Features of logic algebra, postulates of Boolean algebra. Theorems of Boolean algebra. Boolean function. Derived logic gates: Exclusive-OR, NAND, NOR gates, their block diagrams and truth tables. Logic diagrams from Boolean expressions and Vicaversa. Converting logic diagrams to universal logic. Positive, negative and mixed logic. Logic gate conversion.

Unit 4: Digital Logic Gate Characteristics

6 Hours

TTL logic gate characteristics: Theory & operation of TTL NAND gate circuitry. Open collector TTL. Three state output logic. TTL subfamilies. MOS & CMOS logic families. Realization of logic gates in RTL, DTL, ECL, and C-MOS & MOSFET. Interfacing logic families to one another. Sequential Systems: Latches, flip-flops, R-S, D, J-K, Master Slave flip flops. Conversions of flip-flops Counters: Synchronous & asynchronous ripple and decade counters, Modulus counter, skipping state counter, counter design, state diagrams and state reduction techniques. Ring counter. Counter applications. Registers: buffer register, shift register

Unit 5: Minimization Techniques

7 Hours

Minterm, Maxterm, Karnaugh Map, K map upto 4 variables. Simplification of logic Conversion of truth tables in POS and SOP form Incomplete specified functions. Variable mapping Quinn-McKlusky minimization techniques c functions with K-map

Unit 6: Combinational Systems

6Hours

Combinational logic circuit design, half and full adder, subtractor. Binary serial and parallel adders BCD adder Binary multiplier Decoder: Binary to Gray decoder, BCD to decimal, BCD to 7- segment decoder' Multiplexer, DE multiplexer, encoder. Octal to binary, BCD to excess-3 encoder. Diode Switching matrix. Design of logic circuits by multiplexers, encoders, decoders and DE multiplexers.

Text/Reference Books:

Yashoda Technical Campus Satara

1. Mandal, Digital Electronics: Principles and Applications, TMH 2009

- 2. Leach, Digital Principles and Applications, ed. 7, TMH 2008
- 3. M. Morris Mano, Digital Logic and Computer Design, Pearson Edu. 2014



03credits Credits

(BTEEPE405A)ELECTROMAGNETIC FIELD THEORY

Unit 1: vector calculus 7 Hours

Scalars and vectors, Vector algebra, Vector components and unit vectors, Vector field Vector field Dot, cross products circular, cylindrical and spherical coordinate systems Coulomb's Law and electric field intensity Electric field due to a continuous Volume Charge Distribution field of a line charge field of a Sheet streamlines and sketches of fields charge

Unit 2: Electromagnetic field 1

8 Hours

Constructional Gauss's Law and its Applications: to some symmetrical charge distribution and differential volume element divergence Maxwell's first equation (electrostatics), the vector operator and the Divergence theorem Energy and Potential Energy expended in moving a point charge in an electric field line integral, potential difference potential, potential gradient, potential field of a point field charge and system of charges dipole, energy density in electrostatic

Unit 3: Electromagnetic field 2

6 Hours

Current and current density, continuity of current, metallic conductors conductor properties and boundary conditions method of images, semiconductors, nature of dielectric, boundary conditions for perfect dielectric capacitance, and capacitance of two-wire line. Poisson's and Laplace Equations Uniqueness theorem examples in rectangular, spherical and cylindrical coordinates, product solutions of Laplace equations, and solutions of Poisson's equations

Unit 4: Magneto statics 1

8 Hours

Biot-Savart's law Amperes circuital law curls strokes theorem magnetic flux and magnetic flux density scalar and vector magnetic potentials

Unit 5: Magneto statics 2

7 Hours

Force on moving charge, differential current element force between differential current element and torque on a closed circuit nature of magnetic materials, magnetization permeability, magnetic boundary conditions, magnetic circuit, potential energy and forces on magnetic materials, self and mutual inductance

Unit 6: Maxwell's equations

4 Hours

Faradays law, Maxwell's equations in point form, Maxwell's equations in integral form, Retarded potentials.

Text Books:

- 1) "William H. Hayt & John. A. Buck, "Engineering Electromagnetics" Mc. Graw-Hill Companies, 7th Editon.2006.
- 2) "Sadiku- "Electromagnetic Fields", Oxford Publications.

Reference:

- 3) D. J. Griffiths, _Introduction to Electrodynamics', Addison Wesley, 1999.
- 4) D. K. Cheng, _Field and Wave Electromagnetics', Addison Wesley, 1999.
- 5) N. N. Rao, _Elements of Engineering Electromagnetics', Pearson Education, Inc, 2004.

SATARA

- 6) Mathew N.O. Sadiku, Elements of Electromagnetics, Oxford Univ Press

Yashoda Technical Campus Satara

7) N.N. Rao, Basic electromagnetic and applications, McGraw Hill

BTEEPE405BSignals and System

03 Credits

Unit 1: Elements of Signal Space Theory

7 Hours

Objective and overview, signal and system types and classifications, Different types of signals; Linearity, time invariance and causality; Impulse sequence, impulse functions and other singularity functions

Unit 2: Classification of System

9 Hours

CT and DT system, basic properties of system – linear time invariant system and properties, LTI system: Causality, stability, step response, impulse response.

Unit 3: Convolution 7 Hours

Convolution sum, convolution integral and their evaluation; Time-domain representation and analysis of LTI systems based on convolution and differential equations. Convolution for CT & DT signals and systems; Necessity of representations of Signals & Systems in Time- and Transformed-domains

Unit 4: Transform domain considerations

7 Hours

Laplace transforms, inverse Laplace transforms and Z-transforms; Applications of transforms to discrete and continuous systems-analysis; Transfer function, block diagram representation.

Unit 5: Fourier series and Fourier Transform

7 Hours

Sampling theorem, Discrete Fourier transform (DFT), estimating Fourier transform using DFT Analysis of discrete time signal: sampling of CT signals and aliasing, DTFT and properties.

Reference Books:

- 1. Signals and Linear Systems, Gabel R.A. and Robert R.A, John Wiley and Sons, New York
- 2. Signals and Systems, Oppenheim, Wilsky and Nawab, Prentice Hall, New Delhi
- 3. Systems and Signal Analysis, C.T.Chen, Oxford University Press, New Delhi
- 4. Probabilistic Methods of Signals and System Analysis, Cooper G.R and McGillem C.D, Oxford University Press, Cambridge.
- 5. Signals and Systems, Ziemer R.E., Tranter W.H., and Fannin D.R., Pearson Education Asia, Singapore



Unit 1: Introduction 7 Hours

Renewable Sources of Energy- Introduction to renewable energy, various aspects of energy conversion, principle of renewable energy systems, Grid-Supplied Electricity-Distributed Generation-Renewable Energy Economics-Calculation of Electricity Generation Costs –Demand side Management Options –Supply side Management Options-Modern Electronic Controls of Power Systems.

Fuel Cells: The Fuel Cell-Low and High Temperature Fuel Cells-Commercial and Manufacturing Issues-Constructional Features of Proton Exchange-Membrane Fuel Cells –Reformers-Electrolyzer Systems and Related Precautions-Advantages and Disadvantages of Fuel Cells-Fuel Cell Equivalent Circuit-Practical Determination of the Equivalent Model Parameters -Aspects of Hydrogen as Fuel.

Unit 2: Wind Power Plants

7 Hours

Atmospheric circulations, classification, factors influencing wind, wind shear, turbulence, windspeed monitoring, Appropriate Location -Evaluation of Wind Intensity -Topography -Purpose of the Energy Generated -General Classification of Wind Turbines-Rotor Turbines-Multiple-BladeTurbines -Drag Turbines -Lifting Turbines-Generators and Speed Control used in Wind PowerEnergy -Analysis of Small Generating Systems. Aerodynamics of wind turbine rotor, site selection, wind resource assessment, wind energy conversion devices: classification, characteristics, and applications. Hybrid systems, safety and environmental aspects.

Unit 3: Photovoltaic Power Plants

7 Hours

Solar Energy-Generation of Electricity by Photovoltaic Effect -Dependence of a PV CellCharacteristic on Temperature-Solar cell Output Characteristics-Equivalent Models and Parameters for Photovoltaic Panels-Photovoltaic Systems-Applications of Photovoltaic Solar EnergyEconomical.

Analysis of Solar Energy. environment and social implications Solar Energy: Solarradiation its measurements and prediction, solar thermal flat plate collectors, concentrating collectors, applications, heating, cooling, desalination, power generation, drying, cooking etc,principle of photovoltaic conversion of solar energy, types of solar cells and fabrication.

Photovoltaic applications: battery charger, domestic lighting, street lighting, and water pumping, power generation schemes.

Unit 4: Bio-Energy 8 Hours

Biomass resources and their classification, chemical constituents and physicochemical characteristics of biomass, biomass conversion processes, thermo chemical conversion: direct combustion, gasification, pyrolysis and liquefaction. Biochemical conversion: anaerobic digestion, alcohol production from biomass. Chemical conversion process: hydrolysis and hydrogenation.

Biogas: generation, types of Biogas Plants, applications

Induction Generators: Principles of Operation-Representation of Steady-State Operation-Power and Losses Generated-Self-Excited Induction Generator-Magnetizing Curves and Self-Excitation Mathematical Description of the Self-Excitation Process-Interconnected and Stand-alone operation

Speed and Voltage Control-Economical Aspects.

DIRECTOR Yashoda Technical Campus Satara

Unit 5: Storage Systems

8 Hours

Energy Storage Parameters-Lead—Acid Batteries-Ultra Capacitors-Flywheels - SuperconductingMagnetic Storage System-Pumped Hydroelectric Energy Storage - Compressed Air Energy Storage-Storage Heat -Energy Storage as an Economic Resource.Integration of Alternative Sources of Energy: Principles of Power Injection-Instantaneous Active Reactive Power Control Approach-Integration of Multiple Renewable Energy SourcesIslandingandInterconnectionControl-DGControlandPowerInjection.

Interconnectionof Alternative Energy Sources with the Grid: Interconnection Technologies Standardsand Codes for Interconnection-Interconnection Considerations -InterconnectionExamples for Alternative Energy Sources.

Text/Reference Books:

- 1. Rao and Parulekar, Energy Technology, Khanna Publishers, New Delhi, Second reprint 2002
- 2. G.D Rai, Non-conventional Energy Sources, Khanna Publishers, New Delhi, tenth reprint 2002
- 3. C. S. Solanki, —Solar Photovoltaics Fundamentals, Technologies and Applications II, PHI, 2011
- 4. B. H. Khan,—Non-conventional Energy Resources, TataMcGrawhill Publishing Co.Ltd., 2006
- 5. S.P. Sukhatme, J.K. Nayak, —Solar Energy-Principals of Thermal Collection and Storage, Tata Mc Graw hill Publishing Co. Ltd., New Delhi 2008
- 6. J. Twidell and T. Weir, —Renewable Energy Resourcesl, E & F N Spon Ltd, London, 1999
- 7. Thomas Ackermann, —Wind Power in Power Systeml, John Willey &Sons.



Any Eight Experiments from the following list

Expt. No.	Title of Experiment
1	Verification of Kirchhoff's Laws
2	Verification of Superposition Theorem
3	Verification of Thevenin's Theorem
4	Verification of Norton's Theorem
5	Verification of Maximum Power Transfer Theorem
6	Verification of Reciprocity Theorem
7	Determination of transient response of RL & RC series circuits
8	To study Resonance in RLC series Circuit.
9	To study Resonance in parallel RLC Circuit.
10	Determination of driving point and transfer functions of a two port ladder network and verifywith theoretical values
11	To calculate and verify 'Z'Parameters of a Two-Port Network.
12	To calculate and verify 'Y' parameters of Two-Port Network.



Sr. No	Experiment Title
1	To study the layout of a Thermal Power Plant with its components.
2	To study the layout, classification and components of a Hydro Power Plant.
3	To study the alternator excitation system
4	To study the types and properties of various Overhead insulators
5	To study the types and properties of various Overhead Conductors.
6	To study the Power cable and its various components and types.
7	To study the layout of a substation along with its components
8	To determine the ABCD parameters of a medium and long transmission line.
9	To Visit a Thermal Power plant and write a technical report on the observations



Perform Any Eight experiment from given list as a part of practical submission

List of Experiment

- 1. Determination of sequence impedances of salient pole synchronous machine To perform
- 2. Determination of Xd and Xq of a salient pole synchronous machine from slip test.
- 3. V and inverted V curves of a3-phasesynchronous motor 1
- 4. Regulation of alternator by Direct loading method (R,L,C load)
- 5. Regulation of alternator by synchronous impedance method
- 6. Regulation of alternator by MMF method
- 7. Parallel operation of Synchronous generator
- 8. To study different types of starters for three phase Squirrel cage induction motor
- 9. Rotor resistance starter for slip ring induction motor.
- To conduct no load and blocked rotor test and to determine performance characteristics of three phase induction motor from circle diagram
- 11. Load and block rotor tests on squirrel cage induction motor
- 12. Brake test on slip ring induction motor
- 13. To control speed of wound rotor induction motor by rotor resistance control method
- 14. To control speed of induction motor by V/F
- 15. To control speed of induction motor by i) star-delta ii) autotransformer



(BTEEL409) ANALOG AND DIGITAL ELECTRONICS LAB

Perform Any Eight experiment from given list as a part of practical submission

List of Experiment

- 1. To plot input characteristics and Output characteristics of common emitter configuration.
- 2. To plot frequency response of RC coupled and Transformed coupled amplifier
- 3. To measurement of OP-AMP parameter
- 4. To verify the operation of op amp in Inverting & Non-inverting mode on AC input
- 5. Verify truth table of following basic and derived gates
 - a. AND, OR, AND
 - b. Ex-OR, NAND, NOR
- 6. Verification of truth table of flipflop
- 7. Design and implementation of 3-bit synchronous up/down counter
- 8. Design and implementation of half and full adder using logic gates
- Design and implementation of Multiplexer and De-multiplexer and study of IC74150 and IC 74154
- 10. Design and implementation of code converters
 - a. Binary to gray code converter
 - b. BCD to Excess 3



Dr. Babasaheb Ambedkar Technological University (Established as a University of Technology in the State of Maharashtra)

(underMaharashtra Act No. XXIX of 2014)

P.O. Lonere, Dist. Raigad, Pin 402 103, Maharashtra

Telephone and Fax.: 02140 -275142

www.dbatu.ac.in




COURSE STRUCTURE AND SYLLABUS

for

Third Year B. Tech. Electrical Engineering / Electrical Engineering (Electronics and Power)/ Electrical & Electronics Engg / Electrical & Power Engineering

With effect from the Academic Year2022-2023



6757

SATAR

DIRÉCTOR Yashoda Technical Campus Satara

B.Tech (Electrical Engineering / Electrical Engineering (Electronics and Power)/ Electrical & Electronics Engg / Electrical & Power Engineering)

Basic Sciences Courses(BSC)		
BTBS101	Engineering	(3-1-0)4
	Mathematics - I	
BTBS102	Engineering Physics	(3-1-0)4
BTBS107	Engineering Physics	(0-0-2)1
L	Lab	
BTBS201	Engineering	(3-1-0)4
	Mathematics - II	
BTBS202	Engineering	(3-1-0)4
	Chemistry	
BTBS207	Engineering	(0-0-2)1
L	Chemistry Lab	
BTBS301	Engineering	(3-1-0)4
	Mathematics-III	
BTBS404	Analog and Digital	(3-0-0)3
	Electronics	
BTBSL40	Analog and Digital	(0-0-2)1
9	Electronics Lab	

Engineering Sciences Courses(BSC)		
BTES103	Engineering Graphics	(2-0-0)2
BTES105	Energy and	(2-0-0)2
	Environment	
	Engineering	
BTES106	Basic Civil and	(2-0-0)
	Mechanical	
	Engineering	
BTES108L	Engineering Graphics	(0-0-4)2
	Lab	
BTES203	Engineering	(2-1-0)3
	Mechanics	
BTES204	Computer	(3-0-0)3
	Programming	
BTES205	Workshop Practice	(0-0-4)2
BTES206	Basic Electrical and	(2-0-0)
	Electronics	
	Engineering	
BTES208L	Engineering	(0-0-2)1
	Mechanics Lab	
BTES305	Engineering Material	(3-0-0)
	Science	

Humanities and Social Science Including			
Management Courses(HSSMC)			
BTHM104	Communication	(2-0-0)2	

	Skills	
BTHM109	Communication	(0-0-2)1
L	Skills Lab	
BTHM304	Basic Human Rights	Audit
BTHM506	Foreign Languages	Audit
	(A) Japanese	
	Language	
	(B) German	
	Language	
BTHM706	Engineering	Audit
	Operations and	
	Project Management	

Professional Core Course (PCC)		
BTEEC302	Electrical Machines-I	(3-1-0)4
BTEEC303	Electrical and	(3-1-0)4
	Electronics	
	Measurement	
BTEEL306	Electrical Machines	(0-0-2)1
	Lab	
BTEEL307	Electrical and	(0-0-2)1
	Electronics	
	Measurement Lab	
BTEEC401	Network Theory	(3-1-0)4
BTEEC402	Power System	(3-1-0)4
BTEEC403	Electrical Machines-II	(3-1-0)4
BTEEL406	Network Theory Lab	(0-0-2)1
BTEEL407	Power System Lab	(0-0-2)1
BTEEL408	Electrical Machines-II	(0-0-2)1
	Lab	
BTEEC501	Power System	(3-1-0)4
	Analysis	
BTEEC502	Microprocessor and	(3-0-0)3
	Microcontroller	
BTEEC503	Power Electronics	(3-1-0)4
BTEEL507	Power System	(0-0-2)1
	Analysis Lab	
BTEEL508	Microprocessor and	(0-0-2)1
	Microcontroller Lab	
BTEEL509	Power Electronics	(0-0-2)1
	Lab	
BTEEC601	Switchgear Protection	(3-0-0)3
BTEEC602	Electrical Machine	(3-1-0)4
	Design	09
BTEEC603	Control System	(3-1-0)4
#57	121	DECTOR

SATARA

Yashoda Technical Campus Satara

	Engineering	
BTEEL606	Switchgear Protection	(0-0-2)1
	Lab	
BTEEL607	Electrical Machine	(0-0-2)1
	Design Lab	
BTEEL608	Control System	(0-0-2)1
	Engineering Lab	
BTEEC701	High Voltage	(3-1-0)4
	Engineering	
BTEEC702	Power System	(3-1-0)4
	Operation and Control	
BTEEL707	High Voltage	(0-0-2)1
	Engineering Lab	

Professional	Elective Course (PEC)	
BTEEPE40	(A)Electromagnetic	(3-0-0)3
5	Field Theory	
	(B)Signals and	
	System	
	©Advance	
	Renewable Energy	
	Sources	
	(D)Electronic	
	Devices and Circuits	
BTEEPE50	(A)Industrial	(3-0-0)3
4	Automation	
	(B)Power Quality	
	Issues	
	©HVDC	
BTEEPE60	(A)Application of	(3-0-0)3
4	Power Electronics in	
	Power System	
	(B)Smart Grid	
	Technology	
	©Modeling,	
	Simulation and	
	Control of Electric	
	Drives	
BTEEPE70	(A)Energy Audit and	(3-0-0)3
3	Conservation	
	(B)Electrical System	
	Design for Building	
	©Flexible AC	
	Transmission System	
	(D)Electrical	
	Utilization	

Open Elective Course (OEC)			
BTEEOE50	(A)Embedded	(3-0-0)3	

5	System	
	(B)Electrical Safety	
	©Condition	
	Monitoring of	
	Electric Apparatus	
BTEEOE60	(A)E-waste	(3-0-0)3
5	Management	
	(B)Power Plant	
	Engineering	
	©Sensor Technology	
	(D)Lightning	
	Interaction with	
	Power System	
BTEEOE70	(A)Process Control	(3-0-0)3
4	Instrumentation	
	(B)Biomedical	
	Instrumentation	
	©Mechatronics	
BTEEOE70	(A)Testing,	(3-0-0)3
5	Maintenance and	
	Commissioning of	
	Electrical Equipment	
	(B)Electric and	
	Hybrid Electric	
	Vehicles	
	©Internet of Things	
	(IoT)	

Seminar / Mini Project / Internship		
BTES209S	Seminar	(0-0-2)1
BTES211P	(Internship – I)	1
	Field Training /	
	Internship/Industrial	
	Training (minimum	
	of 4 weeks which can	
	be completed	
	partially in first	
	semester and second	
	Semester or in at one	
	time).	
BTEEM308	Miniproject-I	(0-0-4)2
BTEEP410	(Internship – II)	1
BTEEM509	Miniproject-II	(0-0-2)1
BTEES609	Seminar	(0-0-4)2
BTEEP610	(Internship – III)	
BTEEM708	In house project-I /	(0-0-4)2
	Mini project-III	` ′



DIRECTOR Yashoda Technical Campus Satara

BTEEP802	In house project-I /	(0-0-26)
	Internship & Project	13
	in Industry	



B.Tech (Electrical Engineering / Electrical Engineering (Electronics and Power)/ Electrical & Electronics Engg / Electrical & Power Engineering)

Plan of Study:

No.of								
Cour								
ses								
1	I	II	III	IV	V	VI	VII	VIII
2	BTBS101	BTBS201	BTBS301	BTEEC401	BTEEC501	BTEEC601	BTEEC701	BTEEPE801
3	BTBS102	BTBS202	BTEEC302	BTEEC402	BTEEC502	BTEEC602	BTEEC702	BTEEP802
4	BTES103	BTES203	BTEEC303	BTEEC403	BTEEC503	BTEEC603	BTEEPE703	
5	BTHM104	BTES204	BTHM304	BTBS404	BTEEPLE504	BTEEPE604	BTEEOE704	
6	BTES105	BTES205	BTES305	BTEEPE405	BTEEOE505	BTEEOE605	BTEEOE705	
7	BTES106	BTES206	BTEEL306	BTEEL406	BTHM506	BTEEL606	BTHM706	
8	BTBS107L	BTBS207 L	BTEEL307	BTEEL407	BTEEL507	BTEEL607	BTEEL707	
9	BTES108L	BTES208 L	BTEEP308	BTEEL408	BTEEL508	BTEEM608	ВТЕЕМ708	
10	BTHM109 L	BTES209S	BTES211P	BTEEL409	ВТЕЕРЕ509	BTEEP609	ВТЕЕР609	
11		BTES211		BTEEP410	BTEEP409			



B.Tech (Electrical Engineering / Electrical Engineering (Electronics and Power)/ Electrical & Electronics Engg / Electrical & Power Engineering)

A. Program Educational Objectives (PEOs)

Graduates will able to-

- 1.To equip graduates with a strong foundation in engineering sciences and Electrical Engineering fundamentals to become effective collaborators, researchers and real-time problem solver with technical competencies.
- 2.Perceive the limitation and impact of engineering solutions in social, legal, environmental, economical and multidisciplinary contexts.
- 3.Excel in Industry/technical profession, higher studies, and entrepreneurship exhibiting global competitiveness.

B. Program Outcomes (POs)

Engineering Graduate will be able to –

- 1. **Engineering knowledge**: Apply the knowledge of mathematics, science, engineering fundamentals, and anengineering specialization to the solution of complex engineering problems.
- 2. **Problem analysis**:Identify, formulate, review research literature, and analyzecomplex engineering problems reaching substantiated conclusions using firstprinciples of mathematics, natural sciences, and engineering sciences.
- 3. **Design/development of solutions**:Design solutions for complex engineeringproblems and design systemcomponents or processes that meet the specifiedneeds with appropriate consideration for the public health and safety, and thecultural, societal, and environmental considerations.
- 4. **Conduct investigations of complex problems:**Use research-based knowledgeand research methods including design of experiments, analysis and interpretation of data, and synthesis of the information to provide valid conclusions.
- 5. **Modern tool usage:**Create, select, and apply appropriate techniques, resources,and modern engineering and IT tools including prediction and modeling to complexengineering activities with an understanding of the limitations.
- 6. **The engineer and society:**Apply reasoning informed by the contextualknowledge to assess societal, health, safety, legal and cultural issues and theconsequent responsibilities relevant to the professional engineering practice.
- 7. **Environment and sustainability:**Understand the impact of the professionalengineering solutions in societal and environmental contexts, and demonstrate theknowledge of, and need for sustainable development.
- 8. **Ethics:**Apply ethical principles and commit to professional ethics and responsibilities and norms of the engineering practice.
- 9. **Individual and team work:**Function effectively as an individual, and as a member or leader in diverse teams, and in multidisciplinary settings.

- 10. **Communication:** Communicate effectively oncomplex engineering activities with the engineering community and with society at large, such as, being able to comprehend and write effective reports anddesign documentation, make effective presentations, and give and receive clear instructions.
- 11. **Project management and finance:** Demonstrate knowledge and understanding of the engineering andmanagement principles and apply these to one's own work, as a member and leader in a team, to manageprojects and in multidisciplinary environments.
- 12. **Life-long learning:**Recognize the need for, and have the preparation and ability to engage in independent and life-long learning in the broadest context of technological change.



B.Tech (Electrical Engineering / Electrical Engineering (Electronics and Power)/ Electrical & Electronics Engg / Electrical & Power Engineering)

Curriculum for Semester V

Course Catego ry	Course Code	Course Title	Teaching Scheme		Evaluation Scheme				Credi t	
			L	Т	P	CA	MS E	ESE	Tota 1	
PCC4	BTEEC501	Power System Analysis	3	1	-	20	20	60	100	4
PCC5	BTEEC502	Microprocessor and Microcontroller	3	-	-	20	20	60	100	3
PCC6	BTEEC503	Power Electronics	3	1	-	20	20	60	100	4
PCC2	BTEEPLE504	Group B	3	-	-	20	20	60	100	3
OEC1	BTEEOE505	Group C	3	-	-	20	20	60	100	3
HSSM C	BTHM506	Foreign Language #	-	-	-	-	-	-	-	Audit
LC	BTEEL507	Power System Analysis Lab	-	-	2	60	-	40	100	1
LC	BTEEL508	Microprocessor and Microcontroller Lab	-	-	2	60	-	40	100	1
LC	BTEEL509	Power Electronics Lab	-	-	2	60	-	40	100	1
Project	BTEEPE510	Mini project-II	-	-	2	60	_	40	100	1
Internsh ip	BTEEP410	Internship-II Evaluation	-	-	-	-	-	50	50	1
		Total	15	2	10	340	100	510	950	22
		Semester	r VI							
PCC7	BTEEC601	Switchgear and Protection	3	-	-	20	20	60	100	3
PCC8	BTEEC602	Electrical Machine Design	3	1	-	20	20	60	100	4
PCC9	BTEEC603	Control System Engineering	3	1	-	20	20	60	100	4
PEC3	BTEEPE604	Group D	3	-	-	20	20	60	100	3
OEC2	BTEEOE605	Group E	3	-	-	20	20	60	100	3
LC	BTEEL606	Switchgear and Protection Lab	-	-	2	60		40	100	1
LC	BTEEL607	Electrical Machine Design Lab	-	-	2	60		40	100	1
LC	BTEEL608	Control System Engineering Lab	-	-	2	60		40	100	1
Seminar	BTEEM609	Seminar	-		4	60		40	100	2
Internsh ip	BTEEP610	Internship-III (minimum of 4 weeks which can be completed partially in third or fourth semester or in at one time)	-	-	-	-	-	-	-	Credit s to be evalua ted in VII sem.
		Total	15	2	10	340	100	460	900	22

BSC= Basic Science Course, ESC= Engineering Science Course, PCC= Professional Core Course, PEC= Professional Elective Course, OEC= Open Elective Course, LC= Laboratory Course, HSSMC= Humanities and Social Science including Management Course

Online NPTEL Course

DIRÉCTOR Yashoda Technical Campus Satara

Semester V

BTEEPE504 Professional Elective (Group B)	BTEEOE505 Open Elective (Group C)				
(A)HVDC	(A) Embedded System				
(B) Power Quality Issues	(B) Electrical Safety				
(C) Industrial Automation	(C) Condition Monitoring of Electric Apparatus				

BTHM506 Foreign Language	
(A) Japanese Language	
(B)German Language	

Semester VI

BTEEPE604 Professional Elective (Group D)	BTEEOE605 Open Elective (Group E)		
(A) Flexible AC Transmission System	(A) E-waste Management		
(B) Smart Grid Technology	(B) Power Plant Engineering		
(C) Modeling, Simulation and Control of Electric	(C) Sensor Technology		
Drives			
	(D) Lightning Interaction with Power System		



Semester V

BTEEC501 POWER SYSTEM ANALYSIS

4 Credits

Unit 1: Modeling of Power System

7 Hours

Complex power flow, balanced and reactance diagrams of a power system, per unit system per unit representation of transformers, synchronous machines, representation of loads. Graph theory and its applications for formation of primitive network and Z and Y matrices, incidence matrices, Y-bus and Z-bus matrices.

Unit 2: Load Flow Studies:

7 Hours

Introduction, network model formulation, formation of Y-bus by singular transformation, load flow problem, Iterative methods of load flow such as Gauss-Seidel, Newton-Raphson method, decoupled load flow and fast decoupled load flow, Automatic Generation control.

Unit 3: Symmetrical Fault Analysis:

7 Hours

Transients on a transmission line, short circuit of a synchronous machine on no load and on load. Short circuit current computation on no load and on load, selection of circuit breakers, Z-bus formulation, algorithm of short circuit studies.

Unit 4: Symmetrical Components:

7 Hours

Fundamentals of symmetrical components, sequence impedance and sequence network of star connected loads, transmission lines, synchronous machines and transformer sequence network of a loaded generator.

Unit 5: Unsymmetrical Faults Analysis

7 Hours

single line to ground (l-g), Line to line (L-L), double line to ground (L-L-G) faults analysis of above faults using bus impedance matrix, bus voltage and line current during faults. open conductor faults.

Unit 6: Security Analysis

7 Hours

Basic Concepts, Security analysis, Load Dispatch centre, Contingency Analysis, preventive and emergency control, Electrical Power Quality, causes, affects and mitigation methods.

Text books:

- 1. I.J. Nagrath& D.P. Kothari, "Modern System Analysis", Tata McGraw-Hill
- 2. Stevenson W.D "Elements of Power System Analysis", McGraw- Hill Wadhawa C.L "Elements Power System", John Wiley & sons.

Reference Books:

- 1. "Power System Analysis", T.K. Nagsarkar, M.S. Sukhiya. (OXFERD U. P.)
- 2. Stevenson W.D. and Grainger J.J. "Power System Analysis" McGraw-Hill
- 3. A.R. Bergen and Vijay Vittal, Power Systems Analysis, Pearson Education Asia, 2001.
- 4. Stagg W.D. & EI-AbiadA.H.,"Computer Method in Power System Analysis", McGraw-Hill
- 5. H.Saadat "Power System analysis", McGraw-Hill
- 6. Elgred O.I. electrical Energy System Theory", McGraw-Hill.

Yashoda Technical Campus

6757

Satara

7. J.D. Glover, M. Sarma and T.J. Overbye, Power System Analysis and Design, Fourth Edition, Thomson Engineering Press, 2008.

BTEEC502 MICROPROCESSOR AND MICROCONTROLLER

04 Credits

Unit 1: Microprocessor architecture

7 Hours

8085 architecture, functional block diagram, Arithmetic Logic Unit (ALU), Timing and control Unit, Registers, Data and Address bus, Interface unit, 8085 instructions, Instruction word size: one byte, two byte and three byte instructions, addressing modes of 8085, assembly language programming Timing and control signals, Fetch operations, Execution operations, Machine cycle and state, Instruction and data flow, System timing diagram—interrupts.

Unit 2: Memory interfacing

7 Hours

Types of main memories, Compatibility between memory and system BUS, Address space, Partitioning of address space, Special chips for address decoding, ROM and RAM interfacing, i/o interfacing: memory map i/o, i/o map i/o scheme. Programmable peripheral interface. Data transfer techniques and their implementation: Programmed data transfer, DMA mode of transfer, I/O port, Device polling in interrupt driven mode of data transfer, DMA controller and data transfer in DMA mode, Serial mode of data transfer

Unit 3: Applications of microprocessors

7Hours

Interfacing of A/D converters, interfacing of D/A converter, wave generator, multiplex seven segment LED display system, measurement of frequency, phase angle and power factor. Traffic light controller and stepper motor controller.

Unit 4: 8051 Microcontroller

8 Hours

Intel 8051 architecture, memory organization, flags, stack, and special function registers, I/O, ports - connecting external memory, counters and timers, serial data I/O, Interrupts. Microcontroller instructions - addressing modes, moving data, logical operations, arithmetic operations, jump and call instructions – subroutines - Interrupts and returns.

Unit 5: Microcontroller programming

8 Hours

Assembly Language Programming, timer and counter programming, connection to RS 232 and RS 485, Interrupt programming. Peripherals and interfacing - Serial and parallel I/O (8251 and 8255), Programmable DMA controller, Programmable interrupt controller, ADC/DAC interfacing.

Text/Reference Books:

- 1. Systems and Microprocessors, John P. Hayes, Digital McGraw-Hill I.E.
- 2. Microprocessor Architecture, Programming and Applications, R.S.Gaonkar, Wiley Eastern.
- 3. Microprocessor and Interfacing: Programming and Hardware, D.V. Hall, McGraw-Hill I.E.
- 4. Digital Systems and Microprocessors, John P. Hayes, McGraw-Hill I.E.

DIRECTOR Yashoda Technical Campus Satara

04 Credits

Unit 1: Introduction 7 Hours

Concept of Power Electronics, Different types of power electronics devices, converter systems, areas of application, recent developments. Device characteristics, protection and operation: Terminal characteristics of major power electronics devices(SCR, BJT, MOSFET, IGBT, GTO, TRIAC,), ratings, protection, heating, cooling and mounting, series and parallel operation, firing circuits, Snubber circuits

Unit 2: Phase controlled rectifiers

7 Hours

Analysis and design of diode rectifier circuits and controlled rectifier circuits (for R, RL, RLE load), Phase control, power factor, DC load voltage, Polyphase rectifiers, Current and voltage waveforms analysis, Applications for DC motor drives. Effect of source impedance on the performance of converters, dual converters.

Unit 3: Choppers 7 Hours

Principle of chopper operation, Control strategies, Types of chopper circuits and steady state analysis. Commutation in chopper circuits, buck, boost and buck-boost chopper, Discontinuous current analysis, Non-ideal effects and dynamic performance, Applications for DC motor drives. PWM control and operation

Unit 4: Inverters 7 Hours

Classification of inverters, Single-phase and three-phase Voltage source Inverters, Methods of controlling output voltage, frequency and phase, Reduction of harmonics in the inverter output voltage, Current source inverters and operations. Applications for AC motor drives, Pulse Width Modulation (PWM): Types of PWM.

Unit 5: AC Voltage Controller

10 Hours

Types of AC voltage controllers, Single phase voltage controllers, Sequence control of ac voltage controllers, 3-phase AC voltage controller operation Application of AC-AC Phase Control, Singlephase and poly phase control circuits, Applications for AC motor drives, Cycloconverters: Principles of cycloconverter operation, Methods of controlling output voltage and frequency in cases of: Single phase to single phase, three phases to single phase to three phase operation.

Applications: Power supply applications, few applications in residential and industrial systems, Electric utility.

Reference Books:

- 1. Power Electronics, P C Sen, TMH
- 2. Power Electronics, Dubey, TMH
- 3. Thyristorised Power Controllers, Dubey et. al., TMH
- 4. Power Electronics, Rashid Mohammed, PHI



DIRECTOR Yashoda Technical Campus Satara BTEEPE504A HVDC 03 Credits

Unit 1: Introduction to HVDC transmission

7 Hours

Development of HVDC Technology, DC versus AC Transmission, DC System components and their functions, Converter configuration, Selection of Converter Configuration, Firing angle, Current and extinction angle control, DC link power control, Reactive power control and VAR sources, MTDC system types

Unit 2: Bridge converters

7 Hours

Rectifier and inverter operation, equivalent circuit representation, power reversal, desired features of control and actual control characteristics.

Unit 3: Basic HVDC controllers

7 Hours

Converter faults, commutation failure, bypass action in bridges, protection issues in HVDC - DC reactors, voltage and current oscillations, DC circuit breakers and over voltage protection.

Unit 4: Harmonics in HVDC

7 Hours

Characteristics and uncharacteristic harmonics, troubles due to harmonics, harmonic filters – active and passive filters. Introduction to Hybrid HVDC and Off-shore wind power evacuation schemes.

Unit 5: Component models for analysis of AC DC system

7 Hours

Power flow analysis Of AC DC system, transient stability analysis, dynamic stability analysis, advances in HVDC Transmission, application in wind power generation.

Text/ Reference Books:

- 1. K. R. Padiyar, —HVDC power transmission system, Willey eastern limited, Second edition.
- 2. 2. E. W. Kimbark, —direct current transmission, Wiley- inter science, NewYork.



BTEEPE504B POWER QUALITY ISSUES

03 Credits

Unit 1: Introduction 7 Hours

Definition of Power quality, Power Quality –Voltage & Current Quality, Importance of Power Quality, Power quality Evaluation. General Classes of Power quality Problems, Transients, Long-Duration Voltage Variations, Short-Duration Voltage Variations, Voltage Imbalance, Waveform Distortion, Voltage fluctuation, Power Quality Terms, CBEMA and ITI Curves. Voltage Sags and Interruptions: Sources of Sags and Interruptions, estimating voltage Sag Performance, Fundamental Principles of Protection, Solution at the End-User Level, Motor –Starting Sags.

Unit 2: Transient over Voltages

7 Hours

Sources of Transient Over voltages, Principles of Over voltage Protection, Devices for over voltageProtection, Utility Capacitor-Switching transients, Utility System Lightning Protection, ManagingFerro-resonance, Switching Transient Problems with Loads, Computer Tools for TransientsAnalysis.

Unit 3: Fundamentals of Harmonics

7 Hours

Harmonic Distortion, Voltage versus Current Distortion, Harmonics versus Transients, HarmonicIndexes, Harmonic Sources from Commercial Loads, Harmonic Sources from Industrial Loads, Locating Harmonic Sources, Effects of Harmonic distortion, interharmonics, Harmonic distortionEvaluations, Principles for Controlling Harmonics, Harmonic Filter design: A Case Study, Standards of Harmonics.

Unit 4: Long-Duration Voltage Variations

7 Hours

Principles of Regulating the Voltage, Devices for Voltage Regulation, Utility Voltage Regulatorapplication, Capacitors for Voltage Regulation, End-Users Capacitors Application, and RegulatingUtility Voltage with distributed Resources Flicker.

Unit 5: Power Quality Monitoring

7 Hours

Monitoring considerations, Historical Perspective of Power quality Measuring Instruments, PowerQuality Measurement Equipment, Assessment of Power Quality Measurement Data, Application of intelligent Systems, Power Quality Monitoring Standards, Monitoring considerations.

References/Books:

- 1. Chattopadhyay, Surajit, Mitra, Electric Power Quality, Springer.
- 2. Haytt G. T., —Electric Power Quality, Stars In Circle Publication.
- 3. NPTEL courses



BTEEP504C INDUSTRIAL AUTOMATION

03 Credits

Unit 1: Introduction to Industrial Automation

6 Hours

Architecture of Industrial Automation Systems, Elements of an Automated System, Functional hierarchy of an Industrial Automation system, Levels of Automation.

Unit 2: Programmable Logic Controllers

8 Hours

Introduction, Architecture of PLC, PLC Operation, **PLC Hardware Components-** Input-Output module (Discrete and Analog), **PLC Programming -** Ladder Logic, Functional Block Diagram (FBD), Ladder Logic Programming (NO-NC, Timer and Counter), PLC Communication, Application of PLCs.

Unit 3: Industrial Drives Control

7 Hours

Classification of Industrial Drives, DC Motor Drives, Induction Motor Drives, Variable Speed Drives, Servo Motor Drives, Step Motor Drives, BLDC Motor Drives, Control of Drives, Industrial Application of Drives.

Unit 4: SCADA 8 Hours

SCADA system Architecture, Elements of SCADA System, Human Machine Interface, Master Terminal Unit, Remote Terminal Unit. Alarm Handling and Trending, Access Control, Automation Logging, Archiving, Report Generation. Types of interfaces, SCADACommunication.SCADA Applications: Operation and control of interconnected power system, Automatic substation control, Electric Power Generation, Transmission and Distribution sector operation.

Unit 5: Distributed Control System

7 Hours

Introduction and Overview, System Architecture, System Elements, Difference between Centralized and Distributed Control System. Displays: Group Display, Overview Display, Detail Display, Data Highways, Field Buses, Multiplexers and Remote Sensing Terminal Units, I/O Hardware, Case study of any one DCS.

Text Books/ Reference Books:

- 1. C. D. Johnson, "Process Control Instrumentation Technology", Prentice Hall of India.
- 2. B. G. Liptak, Instrument Engineer's Handbook, Process Control, Chilton Book Company.
- 3. W. Bolton, "Programmable Logic Controllers", Elsevier.
- 4 Hughes, "Programmable Controllers", ISA Publications.
- 5 Frank D. Petruzella, "Programmable Logic Controllers", McGraw-Hill Book Company.
- 6 John W. Webb and Ronald A. Reis, "Programmable Logic Controllers", PHI.
- 7 Stuart A. Boyer "Supervisors Control and Data Acquisition", ISA.



BTEEOE505A EMBEDDED SYSTEM

03 Credits

Unit 1: Embedded System Architectures

7 Hours

Introduction, Components of Embedded Systems ARM processor - architectural design -memory organization -data operation-bus configurations. System on-chip, scalable bus architectures, Design example: Alarm clock, hybrid architectures.

Unit 2: Sensor and Actuator I/O 7 Hours

ADC, DAC, timers, Servos, Relays, stepper motors, H-Bridge, port.

Unit 3: Real time operating systems (RTOS)

7 Hours

real time kernel – OS tasks – task states – task scheduling –interrupt processing – clocking communication and synchronization – control blocks – memory requirements and control – kernel services.

Unit 4: Embedded Networks

7 Hours

Distributed Embedded Architecture – Hardware and Software Architectures, Networks for embedded systems– I2C, CAN Bus, Ethernet, Internet, Network-based design–Communication Analysis, system performance Analysis, Hardware platform design, Allocation and scheduling, Design Example: Elevator Controller.

Unit 5: System Design

7 Hours

Specification, Requirements and Architectural design of PBX systems, Set-top box, Ink-jet printer, Laser printer, Personal digital Assistants.

Embedded Hardware: memory map, i/o map, interrupt map, processor family, external peripherals, memory-RAM, ROM, types of RAM and ROM, memory Testing, CRC, Flash memory.

Text/ References Books:

- 1. Sloss Andrew N, Symes Dominic, Wright Chris, —ARM System Developer's Guide: Designing and Optimizing, Morgan Kaufman Publication, 2004.
- 2. Raj Kamal,—Embedded Systems Architecture: Programming and Designl, Tata McGraw-Hill Education, 3rded.,2003.



BTEEOE505B ELECTRICAL SAFETY

03 Credits

Unit 1: Primary and secondary hazards arc

7 Hours

blast, shocks-causes and effects-safety equipment- flash and thermal protection, head and eyeprotection-rubber insulating equipment, hot sticks, insulated tools, barriersandsigns,safety tags,locking devices- voltage measuring instruments- proximity and contact testers-safety electricalone-line diagram- electrician 's safety kit.

Unit 2: General requirements for grounding and bonding

9 Hours

definitions-grounding of electrical equipment bonding of electrically conducting materials and other equipment-connection of grounding and bonding equipment- system grounding- purpose of system grounding- grounding electrode system grounding conductor connection to electrodes-use of grounded circuit conductor for grounding equipment- grounding of low voltage and highvoltage systems

The six step safety methods- pre job briefings - hot-work decision tree-safe switching of power system-lockout-tag out- flash hazard calculation and approach distances- calculating there required level of arc protection-safetyequipment, procedure for low, medium and high voltagesystems- the one-minute safety audit.

Unit 3: Electrical safety programmer structure

7 Hours

development- company safety team- safety policy programme implementation- employee electrical safety teams-safety meetings- safety audit accident prevention- first aid- rescuetechniquesaccident investigation.

Unit 4: Safety related case for electrical maintenance

6 Hours

reliability cantered maintenance (RCM) -eight step maintenance programme- frequency of maintenance- maintenance requirement for specific equipment and location.

Unit 5: Regulatory bodies

6 Hours

National electrical safety code- standard for electrical safety in work place- occupational safety and health administration standards, Indian Electricity Acts related to Electrical Safety.

Text / Reference Books:

- 1. John Cadick, Mary Capelli-Schellpfeffer, Dennis Neitzel, Al Winfield, =Electrical SafetyHandbook ', McGraw-Hill Education, 4th Edition, 2012.
- 2. Maxwell Adams.J, =Electrical Safety- a guide to the causes and prevention of electrichazards ', The Institution of Electric Engineers, IET 1994.
- 3. Ray A. Jones, Jane G. Jones, =Electrical Safety in the Workplace ', Jones & BartlettLearning, 2000



Course Outcomes:

By the end of the course, students will be able to

- 1. Understand the necessity of condition monitoring and reliability.
- 2. Have knowledge about the conventional and modern methodologies/techniques.
- 3. Develop basic functional models for condition monitoring system to different kind of power apparatus.
- 4. Determine life expectancy of the equipment

Unit 1: Basic Considerations and Maintenance

07 Hours

Basic definitions, terminologies, symbolic representation, Necessity from technical social, financial aspect, types of faults in electrical equipments {Electrical equipments such as transformer, CT/PT and rotating electrical machines, CBs, etc.}, maintenance strategies, breakdown maintenance, planned, preventative and condition based maintenance

Unit 2: Testing of Electrical Equipments

6 Hours

Cables, Transformers, Induction motor, Capacitor banks, conventional methods, Measurement of insulation resistance, Diagnostic Testing: Routine tests, type tests, special tests, offline tests, Causes of failure and remedies.

Unit 3: Analysis tools 6 Hours

Recent methods (offline), Dissolved Gas Analysis (DGA), Dissipation Factor ($\tan \delta$), Sweep Frequency Response Analysis (SFRA), Partial Discharge (PD), Time Domain Dielectric Response (TDDR), Frequency Domain Spectroscopy (FDS), Chemical analysis. Image processing techniques

Unit 4: Online condition monitoring and instrumentation

6 Hours

Recent methods (online), vibration, chemical and temperature monitoring, sensor and data acquisition system, Modern algorithms, GA, and signal processing techniques. Application to various equipments such as transformer, induction motor, synchronous generator and motor, DC motor, CT and PT, case studies.

Unit 5: Current, Flux and Power Analysis

6 Hours

Discrete time Fourier series and its convergence, discrete time Fourier Transform, its properties, frequency response. Introduction to DFT in time domain and frequency domain, Derivation of DFT from DTFT, Inverse DFT, Convolution using DFT, Computational Complexity of the DFT, Decimation-in-time FFT Algorithm, Decimation In Frequency FFT Algorithm, Wavelet transform, Lab view platform.

Unit 6: Reliability and failure rate Assessment

8 Hours

Comparison of DIT AND DIF algorithms. Introduction to FIR and IIR Filter Design. Calculation of Power Equipment Reliability for Condition-based Maintenance Decision-making, Optimum pus

SATARA

Satara

Reliability- Centered Maintenance, Cost Related Reliability Measures for Power System Equipment, Reliability based replacement refurbishment/planning

Text Books:

- P. Vas, "Parameter estimation, condition monitoring and diagnosis of electrical machines", Clarendon Press Oxford, 1993.
- 2. P. Tavner, Li Ran, J. Penman and H. Sedding, "Condition monitoring of rotating electrical machines", IET press, 2008.

Reference Books:

- Xose M Lo'pez, Ferna'ndez, H Bu"lentErtan, J Turowski, "Transformers analysis, design, and measurement", CRC Press, 2012
- 2. S.V. Kulkarni and S. A. Khaparde, "Transformer Engineering: Design, Technology and Diagnostics", Second edition, CRC Press, 2013
- 3. R. Billinton and R. N. Allan, "Reliability Evaluation of Power Systems, 2nd ed. New York", NY, USA: Plenum, 1996.
- 4. Videos on Transformer condition evaluation with ABBs Mature Transformer Management Program
- 5. Induction motor condition monitoring with ABBs, Siemens, General Electricals (source You Tube



BTEEL507 POWER SYSTEM ANALYSIS LAB

1 Credit

Any Eight Experiments from the following list.(Any Experiment from the following list can be performed either SCILAB/MATLAB/Any Other Software.)

- 1. Write a program to draw the per unit reactance diagram of a given power system.
- 2. Solution of building the Bus Admittance matrix for given power system network.
- 3. Solution of power flow problem of a given power system using Gauss-Siedel method.
- 4. Solution of power flow problem of a given power system using Newton Raphson Method.
- 5. Solution of power flow problem of a given power system using Fast Decoupled method.
- 6. Single Line to Ground Fault (L-G) analysis of a Three Phase Transmission Line at no load and light load conditions.
- 7. Line to Line Fault (L-L) analysis of Three Phase Transmission Line at No load and Light load conditions.
- 8. Double Line to Ground Fault (LLG) analysis of Three Phase Transmission Line at No load and Light load conditions.
- 9. Symmetrical L-L-L Fault analysis of Three Phase Transmission Line at No load and Light load conditions.



BTEEL508 MICROPROCESSOR AND MICROCONTROLLER LAB

01 Credit

- 1 Study of Architecture of 8085
- 2 Assembly language program for addition and subtraction of 8 bit &16 bit numbers based on 8085 microprocessor
- 3 Assembly language program for multiplication of two numbers based on 8085 microprocessor
- 4 Assembly language program for Multiplication and division of two numbers based on 8085 microprocessor
- 5 Assembly language program for determination of smaller and larger no based on 8085 microprocessor
- 6 Assembly language program for ascending and descending order based on 8085 microprocessor
- Assembly language program for rolling/flash LED based on 8085 microprocessor
- 8 Interfacing of 7 segment LED to 8085 microprocessor
- 9 Interfacing of Stepper motor with microprocessor
- Programs based on arithmetic instructions for 8051 microcontroller
- 1 Interfacing of stepper motor to 8051 microcontroller
- 1 Interfacing of DC motor to 8051 microcontroller 2

3

4

- 1 Interfacing of converters ADC 0808/0809 and DAC 0808
- 1 Generate Delay using Timer section of 8051 microcontroller.

Conduct any 4 practicals fro 1 to 7 and 4 practicals from 8 to 14.



BTEEL509 POWER ELECTRONICS LAB

01 CREDIT

1.V-I characteristics of various power electronics devices.(At least two devices SCR/MOSFET/IGBT/TRIAC/GTO)

Group A (minimum four)

- 2.Experimental analysis of single phase uncontrolled converter
- 3. Experimental analysis of single phase Half controlled converter
- 4.Experimental analysis of single phase fully controlled converter
- 5.Experimental analysis of three phase bridge inverter.
- 6.Experimental analysis of BUCK /BOOST/BUCK -BOOST converter Group B
- 7. Simulation of Single phase Semi controlled converter
- 8. Simulation of Single phase Fully controlled converter
- 9. Simulation of Single phase inverter



BTEEPE510 MINI PROJECT II

01 Credits

Guidelines:

Stage	Work to be carried
I	 Selection of a project (Hardware or Software Based) on recent trends in Electrical Engineering. Planning the outcome of the project and listing out the expected outcome of the project. Literature Survey
II	 Development of Project Idea in the form of working model (Hardware based projects) or production of appropriate simulation results of the proposed idea (Software based projects).
III	 Verification of the results obtained of the working model or the simulation results. Comparing if the outcomes as defined in Phase I are met and taking corrective action.
IV	 Completion of project by developing the Project Report and submitting the report to the concerned to receive the final credits.



Semester VI

BTEEC601 SWITCHGEAR AND PROTECTION

04 Credits

Unit 1: Introduction to Switchgear and Protection

7 Hours

Introduction, Need for power system protection, effects of faults, Requirement of Relays, Relays Terminology, basic circuit, relay connection with trip circuit and circuit breaker, types of relay, Protective Devices: Philosophy of protection, zones of protection, primary and backup protection, Methods of earthing and their effect on fault conditions. Different types of relays: attracted armature type, balanced beam type, induction type.

Unit 2: Static and Numerical Relays

7 Hours

Amplitude and phase comparator techniques, Differential relays, directional relay, impedance relay, admittance relay, MHO relay, description of numerical relays, relaying algorithms, use of numerical relays as fault locator and disturbance recorder. Microprocessor Based Relays: Advantages, over current relays, directional relays, distance relays.

Unit 3: Circuit Breakers and Fuses

7 Hours

Introduction, arcing in circuit breakers, arc interruption, re-striking and recovery voltage, current chopping, resistance switch, Air blast circuit breakers, minimum and bulk oil circuit breakers, SF6 and Vacuum Circuit breakers, circuit breakers rating, testing of CB, point on wave switching, Definitions of terms in fuses, HRC fuses. Introduction, fuse characteristics, types of fuses, application of HRC fuses. Selection of circuit breakers, high voltage d.c. breakers.

Unit 4: Protection of Transmission Lines

7 Hours

Over current protection, construction and operation of instantaneous over current relay. Directional Over current relay, distance protection, unit protection schemes, carrier aided distance protection, protection of feeders, protection of ring main and parallel feeders, protection of radial feeders by over current relays, distance relays and carrier current protection scheme. Protection of induction motor's against overload, short-circuits, thermal release, miniature circuit breaker

Unit 5: Protection of Alternators & Transformers

7 Hours

Differential protection of alternator, protection of stator against phases to ground fault, phase to phase faults, inter turn fault, protection against unbalanced loading, protection of rotor against ground fault, field failure, reverse power, back up protection, field suppression, protection of bus bars, frame leakage protection. Differential protection of transformer for different winding configurations, difficulties encountered in differential protection and their remedies. Standards and specifications related to switch gear and protection

Text/References Books:

1. Power system protection and switchgear, Ravindranath and Chander, TMH Yashoda Technical Campus

Yashoda Technical Campus Satara

- 2. Fundamentals of power system protection, Paithankar and Bhide, PHI
- 3. J. L. Blackburn and T. J. Domin, Protective Relaying: Principles & Applications, CRC Press, 2006.
- 4. Electrical power system, Wadhwa, New Age. 2. —Power system protection, Badri Ram, TMH.

BTEEC602 ELECTRICAL MACHINE DESIGN

04 Credits

Unit I: Principles of Electrical Machine Design:

6 Hours

Principles of design, design factors, limitations, Ratings, Specifications, Standards, Performance and other criteria to be considered, Brief study of magnetic, electric, dielectric and other materials, Introduction and advantages of various approaches of Computer Aided Designing.

Unit II: Design of Simple Electrical Apparatus& AC and DC Windings:

6 Hours

Detailed design of heating coils, starters, chokes and lifting magnets, Numerical examples.

AC & DC Windings: Constructional features, types of ac windings, Choice and design of simple/ duplex lap and wave winding, Concept of multiplex windings and reasons for choosing them, Single and double layer three phase AC winding (mush) with integral slots

Unit III: Design of Induction Motor (Stator):

10 Hours

Calculation of Ampere-Turns for flux distribution in rotating machines, Calculation of Ampere-Turns for flux distribution in rotating machines, output equation of three phase IM, specific electrical and magnetic loadings, ranges of specific loadings, turns per phase, number of stator slots, calculations for main dimensions, stator design parameters, Numerical examples.

Unit IV: Design of Induction Motor (Rotor):

6 Hours

Selection of length of air gap, factors affecting length of air gap, design of rotor, Unbalanced magnetic pull and its estimation, harmonic field effect on the performance of 3-phase induction motor, Design of squirrel cage and wound rotor

Unit V: Heating and Ventilation of Electrical Machines:

6 Hours

Study of different modes of heat generation, Temperature rise and heat dissipation, Heating and Cooling cycles, heating and cooling time constants, their estimation, dependence and applications, Methods of cooling / ventilation of electrical apparatus, Thermal resistance, radiated heat quantity of cooling medium (Coolant) Numerical examples.

Unit VI: Design of Transformer:

10 Hours

Design of Transformer: Design of distribution and power transformers, Types, Classification and specifications, Design and main dimensions of core, yoke, winding, tank (with and without cooling tubes), Estimation of leakage reactance, resistance of winding, No load current, Losses, Mechanical force developed during short circuits, their estimation and measures to reduce them, Numerical examples.

Textbooks:

1. Sawhaney. A. K- A Course in Electrical Machine Design (DhanpatRai).

Reference Books:

1. .Deshpande. M. V- A Course in Electrical Machine Design (Prentice Hall Of India).

2. Siskind – Electrical Machine Design (Mcgraw Hill).

BTEEC603 CONTROL SYSTEM ENGINEERING

04 Credits

Unit 1: Introduction 10 Hours

Concept of open & closed loop control system, Transfer Function: Concept of system: Physical system, Physical model, Linear and Nonlinear systems, Time variant and Time invariant system. Equations of physical systems (Mass-Spring-Dashpot system, R-L-C series & parallel circuit) Transfer Function, Procedure of obtaining transfer function.

Block diagrams and Signal flow graphs: a) Block diagram, Block Diagram reduction, and Numerical examples. b) Signal flow graph; Masons gain formula for deriving overall transfer function of systems. Feedback characteristics of control system: Concept of Negative and Positive feedback, Sensitivity of the system to parameter variation and with negative and positive feedback.

Unit 2: Time Domain Analysis

7 Hours

Typical test signals, Time domain specifications, Steady state response, Types of system, Steady State Error constants and Steady State Error, Transient Response, Concept of stability, Determination of stability by Routh - Hurwitz criterion.

Unit 3: Frequency Domain Analysis

10 Hours

Introduction to Frequency Domain Analysis, Polar plots, Bode plots, Nyquist criterion, Relative stability from Nyquistcriterion. Root Locus, Construction of Root Locus, and Stability from Root Locus plots, Effect of addition of poles & zeros on Root Locus plots, Compensation network: Lag, Lead & Lag-Lead.

Unit 4: PID Controllers 4 Hours

Introduction to Proportional (P), Integral (I) & Derivative (D) controller, individual effect on overall system performance, P-PI & PID control and effect on overall system performance.

Unit 5: State Variable Technique

8 Hours

Concept of State, State Variable & State Vector, State Variable Analysis: Different forms of state variable representations (Phase, Physical & Canonical form), Concept of Diagonalization, Obtaining StateEquations from Transfer Function representation and vice versa, Solution of State Equations, StateTransition Matrix (STM), Methods of finding STM, Power Series Method, Laplace Transform Method, Calay Hamilton Method, Controllability & Observability of linear system, Kalman's test.

Text Books/ReferenceBooks:

- 1. Ogata K., "Modem Control Engineering", Prentice Hall of India.
- 2. Kuo B. C., "Automatic Control System", Prentice Hall of India.
- 3. Nagarath I. J. and Gopal M., "Control System Engineering", Willey Eastern.
- 4. Norman S. Nice, "Control System Engineering", Wiley.

Yashoda

- 5. Smarajit Ghosh, "Control Systems Theory & Applications", Pearson.
- 6. Gopal M., "Control System", Prentice Hall of India.

BTEEPE604A FLEXIBLE AC TRANSMISSION SYSTEM

3 Credits

Unit 1: Transmission Interconnection

7 Hours

Flow of power in the AC system, factors affecting loading capability, power flow and dynamicstability consideration of a Transmission interconnection, Description and application of HVDCtransmission, DC System components and their functions, Converter configuration, Principles of DC Link control and Converter control characteristics, Firing angle, Current and extinction anglecontrol, DC link power control

Unit 2: Flexible AC Transmission

7 Hours

Benefits of FACTS, Basic Realities & Roles, Types of FACTS Controller, Principles of Series and Shunt Compensation. Introduction to Voltage source and Current source converter. Shunt compensation (SVC): Objectives of shunt compensation, Midpoint voltage regulation for long transmission line, voltage instability prevention, improvement of transient stability

Unit 3: Reactive power control and VAR sources

7 Hours

Reactive power control and VAR sources Methods of controllable VAR generation, Description of Static VAR Compensators (SVC), Variable impedance type VAR generators. Thyristor controlledreactor (TCR), Thyristor Switched Capacitor (TSC), TSC-TCR, Fixed capacitor TCR (FC-TCR). Shunt compensation

Unit 4: Variable impedance type series compensator

7 Hours

Thyristor Switches Series Capacitor (TSSC), Thyristor Controlled Series Compensators (TCSC). Switching Converter type Series Compensator. Introduction to interline power flow controller, Special purpose FACTS controllers, Thyristor controlled voltage limiter and voltage regulator, Thyristor controlled braking resistor and current limiter.

Unit 5: (STATCOM) 7 Hours

Switching type VAR generator, Static Synchronous Compensator (STATCOM), Basic operatingprinciple, Configuration. Basic control approach, Comparison between SVC and STATCOM.Series Compensator: Objectives of series compensation, improvement of transient stabilitySynchronous Series Compensator: (SSSC) and Controller for SSSC, Basic configuration andworking of Unified Power Flow Controller (UPFC). Unified Power Flow Controller, CircuitArrangement, Basic Principle of P and Q Control, independent real and reactive power flow control, Applications GCSC, TSSC, TCSC & SSSC

Text Books/Reference Books:

- 1. N.G Hingorani, L. Gyugyi, —Understanding FACTS: Concepts and Technology of FlexibleAC Transmission Systems, IEEEPress Book, Standard Publishers and Distributors, Delhi,2001.
- 2. Padiyar K.R., —HVDC Power Transmission System, Wiely Eastern PVT Limited.

- 3. Thyristor Based FACTS Controllers for Electrical Transmission System, R.M. Mathur, and R. K.Verma
- 4. FACTS: Controller in Power Transmission & Distribution, K. R. Padiyar, New AgeInternational.
- 5. HVDC and F ACTS controllers, Application of Static converter in Power System, V.K. Sood
- 6. E.W. Kimbark —Direct Current transmission!, Vol.1, John Wielly, New York
- 7. T,J.E Miller, —Reactive Power Control in Electric Systems, John Wiley & Sons.

BTEEPE604B SMART GRID TECHNOLOGY

03 Credits

Unit 1: Introduction to Smart Grid

9 Hours

Introduction, working definitions of Smart Grid, Need of Smart Grid, Present development & International policies in Smart Grid. Introduction to Smart Meters, Real Time Pricing, Smart Appliances, Automatic Meter Reading(AMR), Outage Management System(OMS), Vehicle to Grid, Smart Sensors, Home & Building Automation Smart Substations, Substation Automation, Feeder Automation. Geographic Information System(GIS), Intelligent Electronic Devices(IED) & their application for monitoring & protection, Smart storage like Battery, SMES, Pumped Hydro, Compressed Air Energy Storage, Indian Smart Grid – Key Challenges for Smart Grid. Application and standards, Impacts of Smart Grid on reliability, Impacts of Smart Grid on air pollutant emissions reduction.

Unit 2: Smart Grid Architecture

6 Hours

Components and Architecture of Smart Grid Design –Review of the proposed architectures for Smart Grid. The fundamental components of Smart Grid designs –Transmission Automation – Distribution Automation –Renewable Integration Tools and Techniques for Smart Grid: Computational Techniques –Static and Dynamic Optimization Techniques –Computational Intelligence Techniques –Evolutionary Algorithms – Artificial Intelligence techniques

Unit 3: Distribution Generation Technologies

6 Hours

Introduction to Renewable Energy Technologies –Micro grids –Electric Vehicles and plug–in hybrids –Environmental impact and Climate Change –Economic Issues

Unit 4: Communication Technologies and Smart Grid

7 Hours

Introduction to Communication Technology – Advanced Metering Infrastructure (AMI), Home Area Network (HAN), Neighborhood Area Network (NAN), Wide Area Network (WAN). Bluetooth, ZigBee, GPS, Wi-Fi, Wi-Max based communication, Synchro Phasor Measurement Units (PMUs) –Wide Area Measurement Systems (WAMS). Two-way Digital Communications Paradigm, Network Architectures, IP- based Systems Power Line Communications.

Unit 5: Control of Smart Power Grid System

7 Hours

Load Frequency Control (LFC) in Micro Grid System –Voltage Control in Micro Grid System – Reactive Power Control in Smart Grid. Case Studies and Test beds for the Smart Grids. Security and Privacy: Cyber Security Challenges in Smart Grid, Load Altering Attacks, False Data Injection Attacks, Defense Mechanisms, Privacy Challenges.

Reference Books:

1. James Momoh, —Smart Grid Fundamentals of Design and Analysis, Wiley, 2012 tara

- 2. Keyhani, —Smart Power Grid Renewable Energy Systems, Wiley 2011
- 3. Janaka Ekanayake, Nick Jenkins, Kithsiri Liyanage, —Smart Grid: Technology and Applications, Wiley 2012.
- 4. Jean Claude Sabonnadiere, NouredineHadjsaid, —Smart Gridsl, Wiley ISTE 2012.

BTEEPE604C MODELING, SIMULATION AND CONTROL OF ELCTRICAL DRIVES 3 Credits

Unit 1: Introduction 7 Hours

Introduction to Electric drives: Advantages of Electrical Drives, Parts of Electrical drive. Choice of Electric drives. Dynamics of Electrical drives: fundamental torque equations, multiquadrant operation Classes of motor duty & criteria for selection of motor. Load equalization, stability of electrical drives, sensors in drive systems.

Unit 2: DC motor drives: 6 Hours

Review of basic characteristics of DC motors, Single phase and Three phase rectifier controlled drives. DC-DC converter drives: Principle of Rheostatic and regenerative braking control, combined control, two and four quadrant DC-DC converter fed drives.

Unit 3: AC Drives: 8 Hours

Speed control of three phase induction motors, Stator voltage control, Rotor voltage control, frequency control, Voltage and frequency control. Principle of Scalar and Vector control of Induction motor, Static rotor resistance control method, static slip power recovery control. Direct torque control of Induction motor, direct torque control of PM synchronous motor drives

Unit 4: Sensor less control of IM drives

7 Hours

Sensor less control of PMSM drives, Predictive torque control of induction motor drive, Multiphase machine drives, Fractional-slot concentrated winding machines and drives.

Unit 5:Machine Modeling

7 Hours

DC, induction motor and synchronous machines; simulation of transients; simulation tools: SABER, PSPICE, and MATLAB-SIMULINK; Simulations of converters, inverters and cyclo-converters etc.

Text/References Books:

- 1. Dubey G. K., "Fundamentals of Electrical Drives", Narosa Publishing house
- 2. De N. K., Sen P. K., "Electric Drives", Prentice Hall of India
- 3. VedamSubramanyam, "Electrical Drives and Control", TMH Publications
- 4. Mohammed Fazlur Rahman, —Modeling, Simulation And Control Of Electrical Drives, Institution of Engineering And Technology Publication



03 Credits

Unit 1: Sources 7 Hours

Composition and characteristic of hazardous waste, Hazardous Waste (Management and Handling) Rules, 1989 and amendments, Federal Hazardous Waste Regulations under RCRA, Superfund, CERCLA and SARA. Toxicology, public health impact, Protocols, issues and challenges in transportation of hazardous waste.

Unit 2: E-waste 7 Hours

Introduction, toxicity due to hazardous substances in e-waste and their impacts, domestic e-waste disposal, e-waste management, technologies for recovery of resource from electronic waste.

Unit 3: Guidelines for environmentally sound management of e-waste

7 Hours

Occupational perspectives of recycling e-waste in India, Environmental health perspectives of recycling e-waste.

Unit 4: Hazardous substances waste Electrical and Electronic Equipment

7 Hours

Characteristics of pollutants, batteries, electrical and electronic components, plastic and flame retardants, circuit boards, pollutants in waste electrical and electronic equipment.

Unit 5: E-Waste Recycling

7 Hours

Technologies for recovery of resources from electronic waste, resource recovery potential of e-waste, steps in recycling and recovery of materials-mechanical processing, technologies for recovery of materials.

Text/References Books:

- 1. New Delhi. Johri R., —E-waste: implications, regulations, and management in India and current global best practices, TERI Press, New Delhi.
- 2. E-Waste Managing the Digital Dump Yard, Edited by Vishakha Munshi, ICFAI University Press
- 3. E-Waste Managing the Digital Dump Yard, Edited by Vishakha Munshi, ICFAI University Press
- 4. Tchobanoglous G., Theisen H., Viquel S.A., —Integrated Solid Waste Management: Engineering, Principles and Management issues, Tata McGraw Hill Publishing Company Ltd



BTEEOE605B POWER PLANT ENGINEERING

3 Credits

Unit 1: Power Generation from conventional sources

7 Hours

Introduction to conventional energy sources, Thermal, hydro, nuclear and gas power plants - their functions and control; types of prime movers, generators and excitation systems;

Alternate sources of power generation - solar, wind, geo-thermal, ocean-thermal, tidal, wave and MHD. Economic considerations in power systems-Load and Energy survey, load duration curve, plant factor and plant economics,

Unit 2: Thermal and Hydro Power Plants

7 Hours

Thermal Steam and Hydro Power Plants: Selection of site, elements and operational circuits of the power plant, turbo-alternators, plant layout, steam turbines, controls and auxiliaries.

Hydro-electric Power Plants – selection of site, elements of power plant, classification, water turbines, governor action, hydro-electric generator, plant layout, pumped storage plants.

Unit 3: Nuclear Power Plants

7 Hours

selection of site, nuclear reaction – fission process and chain reaction, constituents of power plant and layout, nuclear reactor – working, classification, control, shielding and waste disposal.

Diesel and Gas Power Plants: Advantage and limitations, types of diesel plants, general layout, and applications. Components of gas power plant, gas turbine, fuels, materials, working and applications.

Unit 4: Renewable power plants

7 Hours

Solar power generation – Photo-voltaic and solar thermal generation – solar concentrators,

Wind power generation – types of wind mills, wind generators, tidal, biomass, geothermal and magneto hydro dynamic power generation, micro-hydel power plants, fuel cells

5: Combined operation of power plants

7 Hours

Plant selection, choice of size and number of generator units, Concept of parallel operation of various generating sources and load sharing, interconnected systems, concept of

Grid, real and reactive power exchange among interconnected systems. Major electrical equipment in power plants, DC systems in power plants, station control - switch yard and control room. Economic considerations – types of costs, tariff and consumers.

Text/Reference Books:

- 1. Wadhwa, C.L.,"Generation Distribution and Utilisation of Electrical Energy", New Age International Publishers, 3rd Edition, 2010.
- 2. J.B.Gupta, "A Course in Power Systems", S.K.Kataria and Sons, Reprint 2010-2011.
- 3. M. M. El-Wakil, "Power Plant Technology", Mcgraw Hill, Digitized on Dec 2000
- 4. B. G. A. Skrotzki& W. A. Vopat, "Power Station Engineering & Economy", McGraw Hill, Digitized on Dec 2007.

- 5. Chakrabarti A., Soni M.L., Gupta P.V., and Bhatnagar U.S., "A Text Book on Power Systems Engg", DhanpatRai and Sons, New Delhi, 2nd Revised Edition, 2010.
- 6. Nag P. K., "Power Plant Engineering", Tata McGraw Hill Publications
- 7. R. K. Rajput, "Power Plant Engineering", Shree Laxmi Publications

BTEEOE605C SENSOR TECHNOLOGY

03 Credits

Unit 1: Measurement and Characteristics

7 Hours

Elements of a Measurement System; Classification of Instruments; Static Performance Parameters; Loading and Impedance Matching; Errors and Uncertainties in Measurement; Process and Standards of Calibration; Dynamic Characteristics Transfer Function Representation of a Measurement System, Impulse and Step Responses of First and Second Order Systems, Frequency Response of First and Second Order Systems.

Unit 2: Mechanical Transducers

7 Hours

Temperature- Bimetallic Element and Fluid Expansion type Thermometers; Pressure- Manometers and Bourdon Gauges; Force- Balances, Helical Spiral Springs, Load Cells and Elastic Force Devices; Torque- Torsion Bars and Flat Spiral Springs; Liquid Level- Float Systems and Level to Pressure Converters; Flow- Pitot Static Tubes and Turbine type Flow Meters. Hot Wire Anemometer. Proximity Sensors- Reed Sensors, Inductive proximity sensor, capacitive proximity sensor, Optical sensor with through beam, Ultrasonic sensors.

Unit 3: Electrical Transducers

7 Hours

Resistance Thermometers; Interfacing Resistive Transducers to Electronic Circuits; Thermistors-Measurement of Temperature and Thermal Conductivity, Temperature Control; Resistance Strain Gauges- Gauge Factor, Bonded and Unbonded Strain Gauges; Self Generating and Non Self Generating Inductive Transducers; Linear Variable Differential Transformers; Capacitive Transducers – Potentiometric Transducers; Thermoelectric Transducers and Sources of Errors in Thermocouples; Piezoelectric Transducers

Unit 4: Basic Signal Conditioning Elements

7 Hours

Amplifiers- Non Electrical and Electrical types; Op Amps Inverting, Non Inverting, Summing, Differential, and Charge Amplifiers; Differentiating and Integrating Elements; Filters;

Data Transmission Elements- Electrical, Pneumatic, Position and Radio Frequency Transmission types; Compensation Elements for First and Second Order Systems – Basic Indicating, Recording, and Display Elements.

Unit 5: Feedback in Instruments

7 Hours

Principles of Feedback and Advantages & Disadvantages of Feedback; Digital Voltmeters-Ramp and Dual Slope types; Servo type Potentiometric and Magnetic Tape Recorders; Digital Recorders of Memory type; Data Displays-Analog and Digital types.

Text/References Books:

1. Electronic Measurements and Instrumentation, K. Lal Kishore, Pearson Education Publications at Campus

SATARA

2. Electronic Instrumentation, H. S. Kalsi-TMH Publications

Satara

- 3. Albert D Helfrick and William D Cooper; Modern Electronic Instrumentation and Measurement Techniques; 2004, PHI
- 4. BC Nakra, and Chaudhry; Instrumentation, Measurement and Analysis; 2004, Tata McGrawHill.
- 5. DVS Murthy; Transducers and Instrumentation; 2003, PHI.
- 6. CS Rangan, GR Sarma, and VSV Mani; Instrumentation Devices and Systems; Tata McGraw-Hill
- 7. Doeblin and Ernest; Measurement Systems Application and Design; 2004, Tata McGraw-Hill.
- 8. Tilak Thakur Mechatronics | Oxford University Press 2016



Unit 1: Lightning and Climate Change

7 Hours

Lightning Phenomenon and Parameters for Engineering Applications, Lightning Return stroke models for electromagnetic field calculations, Lightning Interaction with Power Substations, Lightning Interaction with Power Transmission Lines

Unit 2: Lightning Interaction with Medium

7 Hours

Voltage Overhead Power Distribution Systems, Flash collection rate, Effects of various parameters on lightning overvoltage, Lightning protection of MV systems, Lightning performance of overhead distribution lines, Lightning Interaction with Low-Voltage Overhead Power Distribution Networks, Typical configurations of LV networks, Lightning surges on LV power systems, Lightning protection of LV networks,

Unit 3: Lightning Protection of Structures and system inside of buildings

7 Hours

Lightning currents, Lightning protection of buildings, Volume protected against direct lightning strike, Air-termination and down-conductor system, Earth-termination system, Lightning equipotential bonding, Separation distance, Currents and voltages on lines, Grid-like spatial shield, Smart Grid functions and technologies, Lightning and digital recording technology, Lightning protection of Smart Grid sensors..

Unit 4: Impact on Renewable Energy Systems

7 Hours

Wind turbine components and overview of the lightning protection system, Lightning phenomenology and wind turbines, Lightning damage to wind turbines due to direct impacts, Lightning protection of wind turbine components, Overvoltages in wind farms, Solar energy: solar radiation, parameters, hourly and daily parameters, PV systems: off-grid and grid-connected, considerations of the grid connection, Internal and overvoltage lightning protection, External lightning protection

Unit 5: Measurement of Lightning Currents and Voltages

7 Hours

Lightning current measurements, Measurement method of lightning voltage, Application of various lightning overvoltage sensors in power systems, Application of the FDTD Method to Lightning Studies, Fundamentals, Representations of lightning source, Applications, Software Tools for the Lightning Performance Assessment, FLASH program, Lightning-induced overvoltages—electromagnetic transients program.

Text/References Books:

1. Alexandre Piantini, —Lightning Interaction with Power Systems- volume 1, Institution of

Engineering and Technology

2. Alexandre Piantini, —Lightning Interaction with Power Systems- volume 2, Institution of Eton Engineering and Technology

3. Vernan Cooray. "Lightning Protection". Power and Energy services, IET.

BTEEL606 SWITCHGEAR AND PROTECTION LAB

01 CREDITS

Conduct any 8practicals from given list

- 1. To verify characteristics of Static Overcurrent Relay.
- 2. To verify the characteristics Static over Voltage Relay.
- 3. To verify the characteristics of IDMT Relay.
- 4. To verify the characteristics of Reverse Power Overcurrent Relay/ Negative Sequence Relay.
- 5. To demonstrate working of Distance Protection Scheme for long transmission line.
- 6. To demonstrate working of Differential Protection of Transformer and sketch the schematic diagram for protection scheme.
- 7. To demonstrate working of Differential Protection of Alternator and sketch the schematic diagram for protection scheme.
- 8. Identify the components of different types of circuit breakers with their specifications (through visits/ videos/models)
- 9. To verify the characteristics of MCB, ELCB and HRC fuses.



Conduct any eight practical from given list

- 1 Symbols used in Electrical Engineering
- 2 Design and assembly of Choke with design report.
- 3 Design and assembly of Starter with design report.
- 4 Design and layout of simplex lap winding (Detailed Drawing Sheet)
- 5 Design and layout of wave winding (Detailed Drawing Sheet)
- 6 Design and layout of ac lap winding (Detailed Drawing Sheet)
- 7 Design and assembly of transformer with design report. (Detailed Sheet for General Assembly of transformer)
- 8 Design and assembly of three phase induction Motor with design report.(Detailed Sheet for General Assembly of Induction Motor)
- 9 Complete any two drawings sheets with the help of Computer Aided Design Software like AUTOCAD)



BTEEL608 CONTROL SYSTEM ENGINEERING LAB

01 Credit

Any Eight Experiments from the following list.

- 1. Write a program to obtain: i) pole, zero and gain values from a given transfer functionii)Transfer function model from pole, zero, gain values.
- 2. Write a program to determine of step & impulse response for a first order unity feedback system
- 3. Write a program to generate various standard test signals.
- 4. Write a program to plot the root locus for a given transfer function of the system using MATLAB.
- 5. Write a program to plot the Bode Plot for a given system using MATLAB.
- 6. Write a program to plot the Nyquist Plot for a given system using MATLAB.
- 7. Write a program to design Proportional, Proportional + Integral, Proportional + Derivative and P-I-D Controller for second order system.
- 8. Write a program to determine of step & impulse response for a second order unity feedback system
- 9. Write a program to determine state space model from transfer function model & vice versa.
- 10. Write a program to determine state space model from transfer function model & vice versa



BTEEM609 SEMINAR

02 credit

mmmm



DIRECTOR Yashoda Technical Campus Satara

Dr. Babasaheb Ambedkar Technological University, Lonere.

Dr. Babasaheb Ambedkar Technological University
(Established as a University of Technology in the State of Maharashtra)
(under Maharashtra Act No. XXIX of 2014)
P.O. Lonere, Dist. Raigad, Pin 402 103, Maharashtra

Telephone and Fax.: 02140 -275142 www.dbatu.ac.in



COURSE STRUCTURE AND SYLLABUS

For

Final Year B. Tech. Electrical Engineering / Electrical Engineering (Electronics and Power)/ Electrical & Electronics Engg / Electrical & Power Engineering

With effect from the Academic Year 2020-2021(Final Year)



Dr. Babasaheb Ambedkar Technological University, Lonere.

B.Tech (Electrical Engineering / Electrical Engineering (Electronics and Power)/ Electrical & Electronics Engg / Electrical & Power Engineering)

Curriculum for Semester VII [Final Year]

Sr. No.	Course Code	Type of	Course Title		Hours per week		Evaluation Scheme		Total Marks	Credits	
		Course		L	T	P	MSE	CA	ESE		
1	BTEEC701	PCC1	Power System	3	0	0	20	20	60	100	3
			Operation & Control								
2	BTEEC702	PCC2	High Voltage	3	0	0	20	20	60	100	3
			Engineering								
3	BTEEC703	PCC3	Electrical Drives	3	0	0	20	20	60	100	3
4	BTEEE704	PEC1	Elective-IX	3	0	0	20	20	60	100	3
5	BTEEE705	PEC2	Elective-X	3	0	0	20	20	60	100	3
6	BTEEL706	Lab	Power System	0	0	2		30	20	50	1
			Operation & Control								
			Lab								
7	BTEEL707	Lab	High Voltage	0	0	2		30	20	50	1
			Engineering Lab								
8	BTEEL708	Lab	Electrical Drives	0	0	2		30	20	50	1
			Lab								
9	BTEES709	Seminar	Seminar	0	0	2		30	20	50	1
10	BTEEP710	Project	Project Part-I	0	0	6		30	20	50	3
11	BTEEF711		Field Training						50	50	1
			/Internship/Industrial								
			Training III								
			Total	15	0	14	100	250	450	800	23

Elective-IX	Elective-X
A) Special Purpose Electrical Machines	A) Digital Signal Processing
B) Electrical Traction and Utilization	B) Energy Audit and Conservation
C) Engineering System Design and Optimization	C) Electrical Power Quality
D) Financial Management	D) HVDC Transmission and FACTS



Dr. Babasaheb Ambedkar Technological University, Lonere.

B.Tech (Electrical Engineering / Electrical Engineering (Electronics and Power)/ Electrical & Electronics Engg / Electrical & Power Engineering)

Curriculum for Semester VIII [Final Year]

Sr.	Course	Course Title	Hours per week		Evaluation Scheme			Total	Credits	
No.	Code		L	T	P	MSE	CA	ESE	Marks	
	1.Power Management Integrated Circuits 2.DC Power Transmission Systems 3.High Power Multilevel Converters 4.Fuzzy Sets, Logic and Systems & Applications 5.The Joy of Computing using Python 6.Introduction to Industry 4.0 and		3	0	0	20*	20*	60*	100	3
	Industrial Intern 7.Entrepreneurs # Student to op from above list	hip Essentials ot any two subjects	3	0	0	20*	20*	60*	100	3
6	BTEEP803	Project - II	0	0	30		100	150	250	15
		Total	6	0	30	40	240	270	450	21

^{*} Six months of Internship in the industry

- # These subjects are to be studied on self –study mode using SWAYAM/NPTEL/Any other source
- # Teacher who work as a facilitator for the course should be allotted 3 hrs/week load.
- # Project Load: 2hrs/week/project.

Mapping of Courses with MOOCs Platform SWYAM / NPTEL

S.N.	Course Name	Duration	Name of Professor	Institute offering
				Course
1	Power Management Integrated	12 Weeks	Prof. Qadeer Ahmad Khan	IITM
	Circuits			
2	DC Power Transmission Systems	12 Weeks	Prof. Krishna S	IITM
3	High Power Multilevel	12 Weeks	Prof. Anandarup Das	IITD
	Converters			
4	Fuzzy Sets, Logic and Systems &	12 Weeks	Prof. Nishchal Kumar	IITK
	Applications		Verma	
5	The Joy of Computing using	12 Weeks	Prof. Sudarshan Iyengar	IIT Ropar
	Python		Prof. Yayati Gupta	
6	Introduction to Industry 4.0 and	12 Weeks	Prof. Sudip Misra	IIT KGP
	Industrial Internet of Things			
7	Entrepreneurship Essentials	12 Weeks	Prof. Manoj Kumar Mondal	IIT KGP



DIRECTOR Yashoda Technical Campus Satara

^{*}Students doing project at institute will have to appear for CA/MSE/ESE

^{*} Student doing project at Industry will give NPTEL examination / Examination conducted by university i.e. CA/MSE/ESE

BTEEC701: POWER SYSTEM OPERATION AND CONTROL		
Teaching Scheme:	Examination Scheme:	
Theory: 3hr	Mid-term Test: 20 Marks	
Tutorial: 0	Internal Assessment: 20 Marks	
Total Credits: 3	End Term Exam: 60 Marks	

Prerequisite:

1. Power System-II

Course Objectives:

- 1. To understand the fundamental concepts of power system.
- 2. To obtain mathematical model of Synchronous machine, excitation and speed governing system.
- 3. To analyze the transient stability of power system.
- 4. To understand the economic operation of power system.
- 5. To explain various techniques of reactive power and voltage Control

Course Outcome:

- 1. Explain the fundamental concept of power system.
- 2. Design the mathematical model of synchronous machine.
- 3. Design the mathematical model Excitation system and speed governing system.
- 4. Analyze the transient stability of power system using swing equation and equal area criteria.
- 5. Analyze the economic operation of power system.
- 6. Explain the methods of Voltage control.

UNIT I. FUNDAMENTALS OF POWER SYSTEM:

(6hr)

Concepts of real and reactive powers, complex power, per-unit representation of power system, Transmission capacity, load characteristics, real power balance and its effect on system frequency, load frequency mechanism, reactive power, balance and its effect, on-load tap changing transformer and regulating transformer

UNIT II. SYNCHRONOUS MACHINE MODELLING

(8hr)

Schematic diagram, Physical description: armature and field structure, machines with multiple pole pairs, MMF waveforms, direct and quadrature axes, Mathematical Description of a Synchronous Machine: Basic equations of a synchronous machine: stator circuit equations, stator self, stator mutual and stator to rotor mutual inductances, dq0 Transformation: flux linkage and voltage equations for stator and rotor in dq0 coordinates, electrical power and torque, physical interpretation of dq0 transformation

UNIT III. MODELLING OF EXCITATION AND SPEED GOVERNING SYSTEM (8hr)



Elements of an Excitation System; Types of Excitation System; Control and protective functions; Functional Block Diagram of Power Generation and Control, Schematic of a hydroelectric plant, classical transfer function of a hydraulic turbine, special characteristic of hydraulic turbine, electrical analogue of hydraulic turbine, Governor for Hydraulic Turbine: Requirement for a transient droop, Block diagram of governor with transient droop compensation, Steam turbine modelling: Single reheat tandem compounded type and cross compound type.

UNIT IV. TRANSIENT STABILITY:

(6hr)

Solution of Swing equation using classical model, application of equal area creation on point by point solution

UNIT V. ECONOMIC OPERATION OF POWER SYSTEM:

(6hr)

Distribution of load between units within a plant, transmission loss as function of plant generation, calculation of loss-coefficient, distribution of loads between plants with special reference to steam and hydro plants, automatic load dispatching, Unit commitment, constraints on unit commitment – spinning reserve, thermal and hydro constraints, methods of unit commitment – priority list and dynamic programming.

UNIT VI. REACTIVE POWER AND VOLTAGE CONTROL:

(6hr)

Production and absorption of reactive power- Methods of Voltage Control – Shunt reactors – Shunt Capacitors – Series Capacitors – Synchronous condensers – Static Var systems – Principles of Transmission system compensation – Modeling of reactive compensating devices

Reference Books:

- 1. P. Kundur, "Power System Stability and Control", McGraw-Hill, 1993.
- 2. Gross C. A., 'Power System Analysis' McGraw Hill
- 3. Arrilaga J., 'Computerised Power system Analysis' McGraw Hill
- 4. Foud Anderson, 'Power system control dynamics' McGraw Hill
- 5. Kaushik, 'Computerised Power system Analysis' McGraw Hill
- 6. Padiyar K. R., 'Power system dynamics, 'New Age International



BTEEC702: HIGH VOLTAGE ENGINEERING		
Teaching Scheme:	Examination Scheme:	
Theory: 3hr	Mid-term Test: 20 Marks	
Tutorial: 0	Internal Assessment: 20 Marks	
Total Credits: 3	End Term Exam: 60 Marks	

Pre-requisite: Electrical Engineering Materials, Power systems I, Power Systems II

Course Objectives:

- 1. To study conduction and breakdown in gases, liquids and solids.
- 2. To understand the methods and measurement of high voltage generation and measurement
- 3. To explain the lightening phenomenon and insulation co-ordination.
- 4. To know different non-destructive testing and standards in HV.

Course Outcomes:

- 1. Illustrate the concept of electric field stresses, applications of insulating materials and methods for Non-destructive testing of equipment like transformers, insulators, isolators, bushings, lightning arrestors, cables, circuit breakers and surge diverters.
- 2. Explain the breakdown process in solid, liquid, and gaseous materials
- 3. Analyze methods for generation and measurement of High Voltages and Currents (both ac and dc)
- 4. Describe the phenomenon of over-voltage and choose appropriate insulation coordination levels based on IS & IEC Standards.

UNIT I: INTRODUCTION TO HIGH VOLTAGE ENGINEERING (2hr)

Electric Field Stresses, Poisson's equation, Estimation and Control of Electric Stress, Surge Voltages, their distribution and control.

UNIT II:CONDUCTION & BREAKDOWN IN GASES: (6hr)

Gases as insulation media, ionization processes, Townsend's current growth equation, current growth in presence of secondary processes, Townsend's criterion for breakdown in electronegative gases, time lags for breakdown, Streamers theory, Paschen's law, breakdown in non-uniform fields and corona discharge, corona under positive & negative polarities, glow & arc discharge, considerations in using gases for insulation purpose.

UNIT III: BREAKDOWN IN DIELECTRIC MATERIALS: (8hr)

Conduction & breakdown in liquid dielectrics: Pure and commercial liquids, breakdown in pure and commercial liquids, theories of breakdown in liquids. Breakdown in solid dielectrics: Intrinsic, electromechanical& thermal breakdown, chemical, electrochemical deterioration, treeing, tracking, internal discharges, breakdown in composite insulation, properties of solid insulators & other materials used in practice. Insulating materials: In power transformers, rotating machines, circuit breakers, cables, power capacitors & other equipment.



UNIT IV: OVER VOLTAGE DUE TO LIGHTENING PHENOMENON: (8hr)

Natural causes for over voltages – Lightning phenomenon, Overvoltage due to switching surges, system faults and other abnormal conditions, propagation of lightning voltage & current waves on transmission lines, reflection & transmission of traveling wave at junction, system control of over voltage due to switching protection of transmission lines against over voltage. Insulation coordination, surge diverters, equipment insulation level & co-ordination of substations.

UNIT V:GENERATION & MEASUREMENT OF HIGH VOLTAGES & CURRENTS: (10hr)

Generation of a) high d. c voltage b) power frequency high alternating voltage c) high frequency a. c. d) impulse voltages Standard impulse waves shapes and it's equation, multistage impulse generator, matrix circuit, generation of switching surges, tripping & control of impulse generators, generation of impulse currents.

Measurement of High Direct Current voltages, Abraham Voltmeter Measurement of High Voltages alternating and impulse, Measurement of High Currents-direct, alternating and Impulse, Oscilloscope for impulse voltage and current measurements

UNIT VI:NON DESTRUCTIVE TESTING:

(6hr)

I.E.C. & IS codes for high voltage tests on electrical appliances & power apparatus & electrical motors, non- destructive testing, testing of insulators, bushings, isolators, circuit breakers, cables, transformers, surge diverter, layout of high voltage laboratories & test facilities.

Reference Books:

- 1) High Voltage Engineering: Fundamentals by E.Kuffel, W.S.Zaengl, J.Kuffel by Elsevier, 2nd Edition
- 2) High Voltage Insulation Engineering by Ravindra Arora, Wolfgang Mosch, New Age International (P) Limited, 1995.
- 3) High Voltage Engineering, Theory and Practice by Mazen Abdel Salam, Hussein Anis, Ahdan El-Morshedy, RoshdyRadwan, Marcel Dekker

Text Books:

- 1. Kamaraju V. & Naidu M. S., 'High Voltage Engineering', Tata-McGraw Hill
- 2. C. L. Wadhwa, "High Voltage Engineering", New Age International Pvt. Ltd



BTEEC703: ELECTRICAL DRIVES		
Teaching Scheme:	Examination Scheme:	
Theory: 3hr	Mid-term Test: 20 Marks	
Tutorial: 0	Internal Assessment: 20 Marks	
Total Credits: 3	End Term Exam: 60 Marks	

Pre requisite :Electrical machine-II, Power Electronics

Course objective:

Students will be able to understand the dynamics of drive system.

Students will be able to use various methods of speed control of AC and DC Drive.

Students will be have the ability to analyze the drive system

Students will be able to select proficiently and the proper drive system for particular application.

Students will be able to have basic knowledge of recent advancement in Electric Drive.

Course outcomes:

Analyze the dynamics of Electrical Drives system.

Use various control techniques for controlling the speed of AC and DC motors.

Analyze the AC and DC drives.

To Select/recommend the appropriate Drive according to the particular applications.

State the recent technology of AC and DC drive

UNIT I:.INTRODUCTION

(8hr)

Advantages of Electrical Drives, Parts of Electrical drive, Choice of Electric drives Dynamics of Electrical drives: fundamental torque equations, multiquadrant operation, nature and classification of load torques, steady state stability, concept of load equalization in drives

UNIT II. .CONTROL OF ELECTRICAL DRIVES

(6hr)

Modes of operation: Steady state, Acceleration, Deceleration, Drive classification. Closed loop control of drives: Current limit control, torque control, speed control, position control, Control of multi motor drives, speed sensing, current sensing, Classes of motor duty & criteria for selection of motor.

UNIT III. DC MOTOR DRIVES

(7hr)

Review of basic characteristics of DC motors, Single phase drives: Single phase half wave converter drives, semi converter drives, Full converter drives, Dual converter drives. Three phase drives: Three phase half wave drives, semi-converter drives, full converter drives, dual-converter drives,



DC-DC converter drives: Principle of Rheostatic and regenerative braking control, combined control, two and four quadrant DC-DC converter fed drives. Introduction to closed loop control of DC drives.

UNIT IV: INDUCTION MOTOR DRIVES

(7hr)

Review of starting, braking and speed control of three phase induction motors, Stator voltage control, Rotor voltage control, frequency control, Voltage and frequency control, Current control, Closed loop control of Induction motors, Principle of Scalar and Vector control of Induction motor, Multiquadrant operation of induction motor drives fed from Voltage Source Inverters. Static rotor resistance control method, static slip power recovery control-Static Scherbius drive and StaticKramer drive.

UNIT V: SYNCHRONOUS MOTOR DRIVES

(6hr)

Review of starting, pull in and braking of Synchronous motor, Static variable frequency control for Synchronous motors, Load commutated inverter fed Synchronous motor drive, Introduction to closed loop control of Load commutated inverter fed Synchronous motor drive.

UNIT VI: DRIVES FOR SPECIFIC APPLICATIONS

(6hr)

Textile Mill: various stages and drive requirements control of ac motors for controlling torque. Steel Rolling Mill: reversing and continuous hot and cold rolling mills, Drive requirements, motors for mill drive. Cement mill: Stages in cement production, requirements of mill motors, Kiln drives, crusher drives, fan/blower drives, compressor drive. Sugar Mill: Requirements for various drive motors, selection of motors for various processes

Ref Books:

- 1. Dubey G. K., "Fundamentals of Electrical Drives", Narosa Publishing house
- 2. De N. K., Sen P. K., "Electric Drives", Prentice Hall of India
- 3. VedamSubramanyam, "Electrical Drives and Control", TMH Publications



BTEEE704A: SPECIAL PURPOSE ELECTRICAL MACHINES		
Teaching Scheme:	Examination Scheme:	
Theory: 3hr	Mid-term Test: 20 Marks	
Tutorial: 0	Internal Assessment: 20 Marks	
Total Credits: 3	End Term Exam: 60 Marks	

Prerequisite:

AC Machines and DC Machines

Course Objectives:

To impart knowledge on Construction, principle of operation and performance of synchronous reluctance motors, stepping motors, switched reluctance motors, Permanent magnet brushless D.C. motors, Permanent magnet synchronous motors.

Course Outcome:

After Completion of this Course, student will be able

- 1. Demonstrate construction, working principle, and application of various types of special purpose electrical machines
- 2. Select a special Machine for a particular application
- 3. Demonstrate behaviour of induction generator and induction machine.

UNIT I. SYNCHRONOUS RELUCTANCE MOTORS

(6hr)

Constructional features , Types – Axial and radial air gap motors – Operating principle – Reluctance – Phasor diagram - Characteristics – Vernier motor.

UNIT II. STEPPING MOTORS

(6hr)

Constructional features – Principle of operation – Variable reluctance motor – Hybrid motor – Single and multi stack configurations – Theory of torque predictions – Linear and non-linear analysis – Characteristics – Drive circuits.

UNIT III. SWITCHED RELUCTANCE MOTORS

(6hr)

Constructional features – Principle of operation – Torque prediction – Power controllers – Nonlinear analysis – Microprocessor based control - Characteristics – Computer control.

UNIT IV. PERMANENT MAGNET BRUSHLESS D.C. MOTORS

(8hr)

Principle of operation – Types – Magnetic circuit analysis – EMF and torque equations – Power controllers – Motor characteristics and control.

UNIT V. PERMANENT MAGNET SYNCHRONOUS MOTORS

(8hr)



Principle of operation – EMF and torque equations – Reactance – Phasor diagram – Power controllers - Converter - Volt-ampere requirements – Torque speed characteristics - Microprocessor based control.

UNIT VI. INDUCTION MACHINES

(6hr)

Induction generator-self excitation requirement – voltage regulation – different methods of voltage control –doubly fed induction machine – generation operating mode– linear Induction Motor

Text Books:

- 1. K.Venkataratnam, Special Electrical Machines, Universities Press (India) Private Limited, 2008.
- 2. T. Kenjo, Stepping Motors and Their Microprocessor Controls, Clarendon Press London, 1984
- 3. E.G. Janardanan, Special electrical machines, PHI learning Private Limited, Delhi, 2014.

References:

- 1. R.Krishnan, Switched Reluctance Motor Drives Modeling, Simulation, Analysis, Design and Application, CRC Press, New York, 2001.
- 2. T. Kenjo and S. Nagamori, Permanent Magnet and Brushless DC Motors, Clarendon Press, London, 1988.
- 3. T.J.E.Miller,Brushless Permanent-Magnet and Reluctance Motor Drives, Oxford University Press, 1989.
- 4. R.Srinivasan, Special Electrical Machines, Lakshmi Publications, 2013.



BTEEE704B: ELECTRIC TRACTION & UTILIZATION		
Teaching Scheme:	Examination Scheme:	
Theory: 3hr	Mid-term Test: 20 Marks	
Tutorial:	Internal Assessment: 20 Marks	
Total Credits:3	End Term Exam: 60 Marks	

Prerequisite:

➤ Basics of Electrical Engineering and Electrical Machine-II.

Course Objectives:

- 1. To possess knowledge of advanced and emerging topics in traction mechanism and illumination engineering and their applications in the field.
- 2. An ability to design a traction system, a component, to meet desired needs of locomotive industry within realistic constraints and confirms manufacturability, and sustainability.
- 3. To mold students professionally to possess in-depth and advanced knowledge by course contents along with emerging topics.

Course Outcomes:

After Completion of this Course, student will be able to

- 1. Identify types of Traction System.
- 2. Interprete Various Power supply in Electric Traction.
- 3. Analyze Various Traction Motors.
- 4. Define methods of Traction motor Control.
- 5. Elobrate Train movement & Breaking in Traction system.
- 6. Classify the indoor and outdoor Illumination system.

UNIT I: ELECTRIC TRACTION SYSTEM:

(8hr)

Electrical transmission: Electrical transmission system employing D.C. generator D.C. series motor, Electrical transmission system employing 3 phase alternator supplying D.C. traction motors, electrical transmission employing 3 phase alternator supplying induction motors, Choice of traction system-battery drive, hybrid drive, flywheel drive, tramways, trolley bus. Track electrification: D.C. System, single phase low frequency A.C. system, single phase high frequency A.C. system, 3 phase A.C. system and composite system.

UNIT II: POWER SUPPLY FOR ELECTRIC TRACTION:

(6hr)

Current collection system, current collectors for Over Head Systems, Overhead construction for Tramways and trolley buses and railways, Sag and Tension calculation for a trolley wire, Traction substations, location of substations, feeding and distributing system, substation



equipment's. Block Diagram of AC Electric locomotive, Signaling interference in tele-communication circuits.

UNIT III: TRACTION MOTORS:

(6hr)

Characteristics of traction motors, straight D.C. series motor, suitability of series motor for traction duty, constructional details of D.C. Traction Motors, Series motor using undulating D.C, suitability of shunt motor for traction duty, single phase series motors, Repulsion motor, compensated repulsion motor, Induction motor with variable frequency with SCR, Linear Induction motor.

UNIT IV: TRACTION CONTROL:

(6hr)

Traction control: Duty cycle, Methods of traction motor control, series-Parallel and other types of controllers, use of interlocks, run back prevented, multiple unit control, Master controllers, Reverses, Dead man's handle, use of Metaldyne and Megavolt.

UNIT V: TRAIN MOVEMENT AND BRAKING:

(8hr)

Speed time curve, its analysis and construction, schedule speed and factors affecting it, train resistance and its components. Tractive effort calculations, average acceleration and speed, energy output and consumption.

Braking: Mechanical versus electric breaking, rheostatic braking, Regenerative braking, method and energy saved in the process, Magnetic track brakes.

UNIT VI: ILLUMINATION:

(6hr)

Requirement of good lighting, Classification of light fitting & luminaries, factors to be considered for design of indoor & outdoor lighting scheme, Design Procedure for factory lighting, street lighting.

Reference Books:

- 1) Utilization of Electrical Power and Electic Traction by J.B. Gupta. (Katson Book publisher)
- 2) H. Partab: Modern Electric Traction, Dhanpat Rai & sons.
- 3) Upadhayay J. & Mahindra S.N., Electric Traction, Allied Publishers Ltd., 1st Ed.
- 4) Rao P.S., Principle of 25 KV Overhead Equipments. R. (Nasik) Printpack Pvt Ltd., 1st Ed.
- 5) Electric Traction for Railway Trains, by Edward P. Burch. McGraw Hill Book Co. Inc.
- 6) C.L.Wadhwa, "Generation, Distribution and Utilization of Electrical Energy", New Age International Publishers.



BTEEE704C: ENGINEERING SYSTEM DESIGN OPTIMIZATION		
Teaching Scheme:	Examination Scheme:	
Theory: 3hr	Mid-term Test: 20 Marks	
Tutorial:	Internal Assessment: 20 Marks	
Total Credits: 3	End Term Exam: 60 Marks	

Pre requisite: Linear Algebra, Non-linear Problems

Course Outcome:

- 1. To understand different level optimization problem formulation.
- 2. To study novel methods in optimization.
- 3. To understand and develop genetic algorithm for engineering problems.

UNIT I: INTRODUCTION

(8hr)

Introduction to Optimization problem formulation, optimization algorithms, applications and examples, different optimization methods available

UNIT II: SINGLE VARIABLE OPTIMIZATION

(6hr)

Optimization criteria, bracketing methods— Exhaustive search method, bound phase method, Region Elimination methods— Fibonacci search method, Golden search method, Gradient based methods— Newton Raphson method, Bisection method, Root finding using optimization technique

UNIT III: MULTI OBJECTIVE OPTIMIZATION

(6hr)

Optimization criteria, Different search methods, Unidirectional search, Direct search method – Evolutionary optimization method, Powell's conjugate direction method, Gradient based methods— Newton's method and Variable metric method.

UNIT IV: SPECIALIZED METHODS

(6hr)

Integer programming, Geometric programming, simulated annealing, Global optimization using - steep descent method, simulated annealing.

UNIT V: GENETIC ALGORITHMS AND EVOLUTIONARY APPROACHES (6hr)

Differences and similarities between genetic algorithms and traditional techniques, operators of GA's, Computer program for simulated annealing, Newton Raphson method, Evolutionary optimization method.

References

- 1. Kalyanmoy Deb, "Optimization for Engineering design", Prentice Hall, India, 2005.
- 2. Kalyanmoy Deb, "Multi objective optimization using Evolutionaryalgorithms", John Wiley, 2001



BTEEE704D: FINANCIAL MANAGEMENT		
Teaching Scheme:	Examination Scheme:	
Theory: 3hr	Mid-term Test: 20 Marks	
Tutorial:	Internal Assessment: 20 Marks	
Total Credits:3	End Term Exam: 60 Marks	

Course Objectives:

- To help the students to develop cognizance of the importance of Financial Management in corporate valuation
- To enable students to describe how people analyze the corporate leverage under different conditions and understand why people valuate different corporates in different manner.
- To provide the students to analyze specific characteristics of Supply Chain Industry and their future action for cash flow
- To enable students to synthesize related information and evaluate options for most logical and optimal solution such that they would be able to predict and control Debt Equity incurrence and improve results.

Course Outcomes: At the end of this course students will demonstrate the ability to

- 1. The students would be able to understand and define basic terminology used in finance and accounts
- 2. The students would be able to prepare appraise Financial Statements and evaluate a company in the light of different measurement systems.
- 3. The students would be able to analyze the risk and return of alternative sources of financing.
- 4. Estimate cash flows from a project, including operating, net working capital, and capital spending.
- 5. To estimate the required return on projects of differing risk ,to estimate the cash flows from an investment project, calculate the appropriate discount rate, determine the value added from the project, and make a recommendation to accept or reject the project
- 6. To describe and illustrate the important elements in project finance Using financial calculator and Excel in a variety of problems.

UNIT I: INTRODUCTION

Introduction to Financial Accounting, Book keeping & Recording: Meaning, Scope and importance of Financial Accounting. Financial Accounting - concepts and conventions, classification of accounts, Rules and principles governing Double Entry Book-keeping system, Meaning, Preparation of Journal, Ledger, Cash book & Trial balance.

UNIT II: FINANCIAL STATEMENT PREPARATION, ANALYSIS & INTERPRETATION

Preparation of financial statement and Profit & Loss Account, Balance Sheet., Ratio Analysis - classification of various ratios.



UNIT III: INTRODUCTION TO FINANCIAL MANAGEMENT

Concept of business finance, Goals & objectives of financial management, Sources of financing, Long Term financing- shares, debentures, term loans, lease & hire purchase, retained earnings, public deposits, bonds (Types, features & utility). Short Term Financing- bank finance, commercial paper, trade credit

UNIT IV: WORKING CAPITAL MANAGEMENT

Concept of working Capital, significance, types. Adequacy of working capital, Factors affecting working capital needs, financing approaches for working capital, Methods of forecasting working capital requirements, Methods of Forecasting.

UNIT V: TIME VALUE OF MONEY & CAPITAL BUDGETING

Concept of time value of money, Compounding & discounting; Future value of single amount & annuity, present value of single amount & annuity; Practical application of time value technique. Capital budgeting - Nature and significance, techniques of capital budgeting - Pay Back Method, Accounting rate of return, Internal Rate of Return, DCF, Net Present Value and profitability index.

UNIT VI: PROJECT FINANCING

Details of the company, its promoters and project finances required, profitability etc., Loan documentation-Appraisal of terms loans by financial institutions. Basic components of project finance.

TEXT & REFERENCE BOOKS:

- 1. Financial Management by Khan & Jain, Text, Problem & Cases, Tata McGraw Hill Publication 5th Edition.
- 2. Tulsian Financial Management by Dr. P.C. Tulsian, S Chand Publication 5th Edition.
- 3. Taxman's Financial Management by Ravi M. Kishore, Taxmann 2017 Edition.
- 4. A Textbook of Financial , Cost & Management Accounting by Dr.P.Pariasamy, Himalaya Publishing House
- 5. Fundamentals of financial Management by Bhabhtosh Banerjee, PHI publication, 2nd Edition.



BTEEE705A: DIGITAL SIGNAL PROCESSING		
Teaching Scheme:	Examination Scheme:	
Theory: 3hr	Mid-term Test: 20 Marks	
Tutorial:	Internal Assessment: 20 Marks	
Total Credits:3	End Term Exam: 60 Marks	

Prerequisite:

Digital Systems, Interfacing, Z-Transform, Fourier Transform

Course Objectives:

To understand the design and implementation of digital Signal processing systems

Course Outcomes:

After Completion of this Course, student will be able to

- 1. Represent signals, systems and digital processing of analog signals.
- 2. Represent discrete time signals, systems and analysis of Discrete-Time Linear Time-Invariant Systems.
- 3. Apply digital signal processing techniques to analyze discrete time signals in time domain
- 4. Apply digital signal processing techniques to analyze discrete time signals in frequency domain.
- 5. Design different filter structure
- 6. Validate system functionality and evaluate results.

UNIT I: INTRODUCTION TO DIGITAL SIGNAL PROCESSING (8 hr)

Signals, Systems and Signal Processing: Basic Elements of a Digital Signal Processing System, Advantages of Digital over Analog Signal Processing.

Classification of Signals: Multichannel and Multidimensional Signals, Continuous-Time versus Discrete-Time Signals, Continuous-Valued Versus Discrete-Valued Signals, Deterministic Versus Random Signals.

The Concept of Frequency in Continuous-Time and Discrete-Time Signals: Continuous-Time Sinusoidal Signals, Discrete-Time Sinusoidal Signals, Harmonically Related Complex Exponentials.

Analog-to-Digital and Digital-to-Analog Conversion: Sampling of Analog Signals, the Sampling Theorem, Quantization of Continuous-Amplitude Signals, Quantization of Sinusoidal Signals, Coding of Quantized Samples, Digital-to-Analog Conversion, Analysis of Digital Signals and Systems versus Discrete-Time Signals and Systems.



UNIT II: DISCRETE-TIME SIGNALS AND SYSTEMS

(8 hr)

Discrete-Time Signals: Some Elementary Discrete-Time Signals, Classification of Discrete-Time Signals, Simple Manipulations of Discrete-Time Signals.

Discrete-Time Systems: Input-Output Description of Systems, Block Diagram Representation of Discrete-Time Systems, Classification of Discrete-Time Systems, Interconnection of Discrete-Time Systems.

Analysis of Discrete-Time Linear Time-Invariant Systems: Techniques for the Analysis of Linear Systems, Resolution of a Discrete-Time Signal into Impulses, Response of LTI Systems to Arbitrary Inputs: The Convolution Sum, Properties of Convolution and the Interconnection of LTI Systems, Causal Linear Time-Invariant Systems, Stability of Linear Time-Invariant Systems, Systems with Finite-Duration and infinite-Duration Impulse Response.

Discrete-Time Systems Described by Difference Equations: Recursive and Nonrecursive Discrete-Time Systems, Linear Time-Invariant Systems Characterized by Constant-Coefficient Difference Equations, Solution of Linear Constant-Coefficient Difference Equations, The Impulse Response of a Linear Time-Invariant Recursive System

UNIT III: Z-TRANSFORM AND ITS APPLICATION TO THE ANALYSIS OF LTI SYSTEMS (6 hr)

Z-Transform: Direct z-Transform, Inverse z-Transform. Properties of z-transform. Rational z-Transforms: Poles and Zeros. Pole Location and Time-Domain Behavior for Causal Signals, System Function of a Linear Time-Invariant System. Inversion of the z-Transform: Inverse z-Transform by Contour Integration, Inverse z-Transform by Power Series Expansion, Inverse z-Transform by Partial-Fraction Expansion, Decomposition of Rational z-Transforms, One-sided z-Transform: Definition and Properties, Solution of Difference Equations.

UNIT IV: FREQUENCY ANALYSIS OF SIGNALS AND SYSTEMS (4 hr)

Properties of the Fourier Transform for Discrete-Time Signals: Symmetry Properties of the Fourier Transform, Fourier Transform Theorems and Properties.

UNITV:DISCRETE FOURIER TRANSFORM: PROPERTIES AND APPLICATIONS (8 hr)

Frequency Domain Sampling: The Discrete Fourier Transform: Frequency-Domain Sampling and Reconstruction of Discrete-Time Signals, Discrete Fourier Transform (DFT), DFT as a Linear Transformation, Relationship of the DFT to Other Transforms. Properties of the DIT: Periodicity. Linearity and Symmetry Properties, Multiplication of Two DFTs and Circular Convolution, Additional DFT Properties.

UNIT VI: IMPLEMENTATION OF DISCRETE- TIME SYSTEMS

(6 hr)

Structures for the Realization of Discrete-Time Systems. Structures for FIR Systems: Direct-Form Structure, Cascade-Form Structures, Frequency-Sampling Structures, Lattice Structure.



Structures for IIR Systems: Direct-Form Structures, Signal Flow Graphs and Transposed Structures, Cascade-Form Structures, Parallel-Form Structures, Lattice and Lattice-Ladder Structures for IIR Systems.

Reference Book:

- 1) John G. Proakis, Dimitris G.Manolakis, "Digital Signal Processing".
- 2) Shalivahanan, Vallavaraj and Gnanapriya, "Digital Signal Processing"

Text Book:

- 1) N.G.Palan, "Digital Signal Processing"
- 2) Ramesh Babu, "Digital Signal Processing"
- 3) Alon V. Oppenhelm, "Digitsl Signal Processing", PHI Pub.
- 4) S.K.Mitra, "Digital Signal Processing", TMH Pub.



BTEEE705B: ENERGY AUDIT AND CONSERVATION	
Teaching Scheme:	Examination Scheme:
Theory: 3hr	Mid-term Test: 20 Marks
Tutorial:	Internal Assessment: 20 Marks
Total Credits:3	End Term Exam: 60 Marks

Pre Requisite:

Basics of Electrical Machines, Power Plant Engineering

Course Objectives:

- 1. To understand the basic process involved in the energy audit and the terminologies associated in the process.
- 2. To be able to develop audit reports of any firm including large and small scale industries, residential and commercial establishments.
- **3.** To select and comment on the appropriate method for the planning and monitoring of any energy conservation project.

Course Outcomes:

After Completion of this Course, student will be able

- 1. To recognize Global Environmental Issues and Role of Renewable & non-conventional energy sources
- 2. To estimate Energy efficiency opportunities in Thermal- Mechanical Systems and Electrical System.
- 3. To analyze Energy Conservation Proposals economically and prepare audit reports.

UNIT I: SOURCES OF ENERGY:

(6hr)

Energy resources, Stored & running resources, Environmental Concerns – Global Warning , Depletion of Ozone layer, Kyoto Protocol, UNFCCC, CDM, Carbon Emissions, Role of Renewable Energy Sources

UNIT II: (7hr)

Energy Conservation Act 2001, Designated Consumers, Energy Policy, BEE and its role in Energy Conservation, Energy Audit – Need, Types , Methodology, Steps involved in Energy Audit, Energy Costs and Benchmarking , Measurements for Energy Audit, Energy Management Duties and Responsibilities.

UNIT III: THERMAL MECHANICAL SYSTEMS

(8hr)

Boiler Efficiency by direct and indirect methods, Energy efficiency opportunities in boilers, HVAC, and refrigeration systems, compressed air systems, pumps, cooling towers, fans and blowers, Cogeneration – Need and Principle, Prime movers for cogeneration, Waste heat recovery systems – Recuperators, economizer heat recovery boilers.



UNIT IV: ELECTRICAL SYSTEMS

(7hr)

Utilities: Energy conservation in generation, transmission, distribution & utilization, Electrical billing, load management, maximum demand control, APFC Panel, PF improvement and benefits, Energy Efficient motors and starter, lightning systems, Electronic Ballast

UNIT V: (6hr)

Planning, Implementation & monitoring of energy conservation project, Time Value of money, Financial Investment – Simple payback period, ROI (Return on Investment), Net Present value, Internal rate of return, profitability index. All calculations and numerical interpretation.

UNIT VI: (6hr)

Case studies on various industrial sectors like Steel Plant, Thermal Plant, Industries Building and Commercial Establishments and preparing audit reports

Text Books:

- 1. "Industrial Energy Conservation" Charles M Gottschalk ,John Willey and Sons
- 2. "Energy Management" Paul O Callagham, Tata Mc Grawhill
- 3. "Energy Technology" S Rao and B Parulekar, Khanna Publisher

References:

1. "Energy Management Handbook" – Wayne C Turner



DIRECTOR Yashoda Technical Campus Satara

BTEEE705C: ELECTRICAL POWER QUALITY	
Teaching Scheme: Examination Scheme:	
Theory: 3hr	Mid-term Test: 20 Marks
Tutorial:	Internal Assessment: 20 Marks
Total Credits:3	End Term Exam: 60 Marks

Prerequisite:

- 1. Basic Electrical concepts
- 2. Power Electronics concepts
- 3. Power system concepts

Course Objectives:

- 1. To study the various power quality issues, their production, monitoring and mitigation.
- 2. To study the various power quality standards.
- 3. To study various power quality monitoring methods.
- 4. To apply appropriate solution techniques for power quality Problems.

Course Outcome:

After Completion of this Course....

- 1. Student will be able to get the in-depth understanding of power quality issues & standards.
- 2. Students will be able to understand working of power quality improving Equipment's.

UNIT I: INTRODUCTION

(7hr)

Understanding Power quality, definitions, growing concerns to Power Quality, Evaluation Procedure, General Classes of Power Quality disturbances, causes and effects of Power Quality disturbances

UNIT II: TRANSIENT OVER VOLTAGES

(7hr)

Sources, causes and effects, Principle of Overvoltage protection and solutions. VoltageSag and Interruptions: causes and effects, estimation of voltage sag performance, principle ofprotection and solutions.

UNIT III: LONG-DURATION VOLTAGE VARIATIONS

(7hr)

Long Duration Voltage variations, principles of regulating voltage Devices for voltage regulation, flickers, flicker sources and mitigation, quantifying flicker.



UNIT IV: FUNDAMENTALS OF HARMONICS

(7hr)

Harmonic distortion, sources of harmonics, effects of harmonic distortion, Voltage Vs Current Harmonics, Active, Reactive, Volt-Amp power under non sinusoidal conditions, Harmonic Indices (THD and TDD), principles of harmonic control, mitigating devices, interharmonics, IEEE standard 519.

UNIT V: WIRING AND GROUNDING

(4hr)

Reasons for Grounding, wiring and grounding problems and solutions

UNIT VI: POWER QUALITY MONITORING

(7hr)

Monitoring Considerations, site survey, Monitoring Quality, monitoring location, PQ measuring instruments, assessment of power quality measurement data, IEEE 1159 Standard. Impact of poor power quality on Reliability Indices.

References/Books:

- 1. Chattopadhyay, Surajit, Mitra, Electric Power Quality, Springer.
- 2. Haytt G. T., —Electric Power Quality, Stars In Circle Publication.
- 3. NPTEL courses
 - a) NOC:Power Quality Improvement Technique, IIT Roorkee by Avik Bhattacharyya.
 - b) Power Quality in Power Distribution Systems, IIT Madras by Dr. Mahesh Kumar.



DIRECTOR Yashoda Technical Campus Satara

BTEEE705D: HVDC TRANSMISSION AND FACTS		
Teaching Scheme: Examination Scheme:		
Theory: 3hr	Mid-term Test: 20 Marks	
Tutorial:	Internal Assessment: 20 Marks	
Total Credits: 3	End Term Exam: 60 Marks	

Pre requisite: Power System-II, Power Electronics

Course Outcome:

- 1. To understand importance, configuration and types of HVDC transmission.
- 2. To analyst the operation of HVDC converter, system control and protection.
- 3. To understand the concept of FACTS, their role, type and functionality.
- 4. To analyze the operation of static series and shunt compensator.

UNIT I: DC POWER TRANSMISSION FUNDAMENTALS

(8hr)

Introduction, Economics of Dc Power transmission, comparison with AC system, Types of DC links, major components of converter station, planning of HVDC system.

UNIT II: HVDC CONVERTER

(6hr)

Choice of converter configuration, analysis of Gratz circuit with and without overlap, working of converter as rectifier and inverter, equivalent circuit for HVDC link

UNIT III: HVDC SYSTEM CONTROL

(6hr)

HVDC System Control: Principles of DC link control, converter control characteristics, firing angle control, current and extinction angle control, Starting and stopping of HVDC link

UNIT IV: CONVERTER FAULTS AND PROTECTION

(6hr)

Converter Faults and Protection: Types of faults-commutation failure, Arc through, Misfire, short circuit in bridge, Over current and over voltage protection, Detection of line faults, Principle of DC circuit interruption, DC breakers, Types and characteristics of DC breakers, effects of proximity of AC and DC transmission lines.

UNIT V: FACTS CONCEPT AND GENERAL SYSTEM CONSIDERATIONS (6hr)

Transmission Interconnections, Flow of Power in an AC System, Loading Capability limits, Power Flow and Dynamic Stability Considerations of a Transmission Interconnection, Relative Importance of Controllable Parameters, Basic types of FACTS Controllers, Description and Definitions of FACTS Controllers, Benefits from FACTS Technology, Comparison between HVDC & FACTS.

UNIT VI: STATIC SHUNT COMPENSATORS

(6hr)

Static Shunt Compensators: Objective of shunt compensation, Methods of Controllable VAR Generation, Static VAR Compensators: SVC and STATCOM, Comparison of SVC and



STATCOM, Static VAR Systems (SVS)Static Series Compensation: Objective of series compensation, Variable Impedance Type Series Compensators, Switching Converter Type Series Compensators

References

- 1. Padiyar K. R., "HVDC Power Transmission Systems", New Age International.
- 2. Kimbark, "HVDC Transmission", John Willey AndSons.
- 3. Hingorani N. G., "Understanding FACTS", IEEE Press2001
- 4. Yong Hua Song, 'Flexible AC transmission systems(FACTS)'IEEE



BTEEL706: POWER SYSTEM OPERATION AND CONTROL LAB	
Teaching Scheme:	Examination Scheme:
Practical: 2hr	Continuous Assessment: 30 Marks
Total Credits: 1	End Term Exam: 20 Marks

Sr. No.	List of the Experiment
1	Write a program for economic dispatch in power systems using
2	Simulation of Automatic voltage regulator using MATLAB.
3	Write a program to compute the voltage and power factor for a given system using
	MATLAB.
4	Write a program to solve Swing Equation by Classical Method.
5	Write a program to plot power angle curve of synchronous machine using MATLAB.
6	Write a program to solve the given Equal Area Criteria problem using MATLAB.
7	To demonstrate the Excitation System for Synchronous machine using MATLAB
8	Simulation of single area load frequency control using MATLAB.



BTEEL707: HIGH VOLTAGE ENGINEERING LAB	
Teaching Scheme: Examination Scheme:	
Practical: 2hr	Continuous Assessment: 30 Marks
Total Credits: 1	End Term Exam: 20 Marks

Sr. No.	List of Experiment
1	Study of Faraday Cage for HV labs.
2	Study of Standard HV Laboratory layouts.
3	One min. (1-min.) DC high voltage withstand test on Equipment. (Max. up to 10 KV).
4	Effect of gap length on liquid insulating material.
5	Breakdown Strength of composite dielectric material.
6	Study of impulse generator.
7	High voltage withstand test on cables/safety gloves/shoes, as per IS. (Max. 2.25 KV DC)
8	Horn gap arrangement as surge diverter.
9	Measurement audible and visible corona inception and extinction voltage
10	Development of tracks and trees on polymeric insulation.
11	Study of Effect of EHV field on Human, Animals & Plants.



BTEEL708: ELECTRICAL DRIVES LAB	
Teaching Scheme:	Examination Scheme:
Practical: 2hr	Continuous Assessment: 30 Marks
Total Credits: 1	End Term Exam: 20 Marks

Pre	Basic electronics engineering, basic electronics engineering
requisite	Course
Course	Efficiently use various AC and DC drive.
Outcome	Simulate various drive system
Sr.No	List of Experiments
1	Study the ramp comparator firing circuit.
2	Study of single phase half wave converter and semi converter DC Drive.
3	Study of single phase full controlled converter (Bridge converter) DC Drive.
4	Speed control of DC motor using chopper.
5	Simulation of single phase half wave and semiconductor controlled DC drive.
6	Simulation of chopper fed DC Drive .
7	Study of AC Drive .
8	Study of V/f control of AC drive
9	Study the inverter fed induction motor drive.
10	Simulation of AC drive .



BTEES709: SEMINAR	
Teaching Scheme:	Examination Scheme:
Practical: 2hr	Continuous Assessment: 30 Marks
Total Credits: 1	End Term Exam: 20 Marks

Student shall choose a topic of his/her interest in consultation with faculty in the department. The topic for seminar may be related to Recent Developments in Instrumentation Engineering area and/or interdisciplinary area. Student shall attempt to collect necessary information and present a summary indicating comprehension of the topic and acquired depth of knowledge. A brief report on topic of seminar shall be submitted. Evaluation shall be based on report and power point presentation.

BTEEP710: PROJECT PART-I	
Teaching Scheme:	Examination Scheme:
Practical: 6hr	Continuous Assessment: 30 Marks
Total Credits: 3	End Term Exam: 20 Marks

Term work shall consist of detailed report for chosen topic and output of final working proposed. Report shall summarize the literature survey, spell out the scope of work, methodology and results. Viva-voce Examination shall be based on work carried out by the student. In case of students opting for Internship in the eighth semester, the Project may be industry-based.

BTEEF711: FIELD TRAINING/INTERNSHIP/INDUSTRIAL TRAINING III	
Teaching Scheme: Examination Scheme:	
Practical:	Continuous Assessment:
Total Credits: 1	End Term Exam: 50 Marks

Students are expected to undergo industrial training for at least four weeks at factory / design offices or in combination of these after VI semester. Training session shall be guided and certified by qualified engineer / industry expert. A neat detailed report on activities carried out during training is expected. Students should undergo training in Summer Vacation after Semester VI and appear at examination in Semester VII. A brief report of industrial training shall be submitted. Evaluation shall be based on report and power point presentation.



POWER MANAGEMENT INTEGRATED CIRCUITS	
Teaching Scheme: Examination Scheme:	
Theory: 3hr	Mid-term Test: 20* Marks
Total Credits: 3	Internal Assessment: 20* Marks
	End Term Exam: 60* Marks

Prof. Qadeer Ahmad Khan | **IIT Madras**

Course Duration: 12 weeks

CourseOutline:

This course is intended to develop understanding of why power management circuits are needed in a VLSI system, what are the different components of a power management system with focus on voltage regulators. By the end of this course, students should be able to understand the concept behind power management circuits and design a linear (LDO) and switching regulator (dc-dc converter) for a given specifications using behavioral and circuit level simulators.

Course Plan:

Week 1: Introduction to Power Management - Application, Need, Discrete vs. Integrated PMIC; DC-DC Converters, Types of DC-DC Converters, Linear versus Switching Regulator, Choosing between Linear and Switching Regulators, Choosing the Type of Regulator in a Multi-Chip System; Performance Parameters - Efficiency, Accuracy, Line and Load Regulation, Line and Load Transient, PSRR; Remote versus Local Feedback, Point-of-Load Regulator, Kelvin Sensing, Droop Compensation; Current Regulators and their Applications; Bandgap Voltage Reference - Designing a Bandgap Reference using PTAT and CTAT Voltage References, Brokaw Bandgap Circuit.

Week 2:Sub-1-volt Bandgap Reference; Introduction to Linear Regulator, Applications of Linear Regulator; Review of Feedback Systems and Bode Plots, Loop Gain AC Analysis, Stability Criterion and Phase Margin, Review of First-Order and Second-Order Systems, Relationship between Damping Factor and Phase Margin; Parasitic Capacitances in a MOS transistor, Finding the Poles of the Error Amplifier; Stabilising a Linear Regulator - Frequency Compensation Techniques, Dominant Pole Compensation.

Week 3: Miller Compensation, R.H.P. zero due to Miller Compensation, Intuitive Methods of Determining Poles and Zeros after Miller Compensation, Pole Splitting due to Miller Compensation, Reducing the Effect of R.H.P. zero; LDO with NMOS Pass Element; Load Regulation and Output Impedance of LDO; Line Regulation and PSRR of LDO; Sources of Error in a Regulator, Static Offset Correction, Dynamic Offset Cancellation.

Week 4: Digital LDO, Avoidance of Limit-Cycle Oscillations in a Digital LDO, Hybrid LDO; Short-Circuit Protection and Foldback Current Limit in an LDO; Basic Concept of a Switching Regulator, Inductor volt-second Balance, Power Stage of a Buck Converter and Calculation of Duty Cycle; Transformer Model of a Buck Converter, Resistive Losses, Efficiency of a Switching Regulator, Efficiency considering only Conduction Losses; Synchronous and Non-Synchronous Switching Converters; PWM Control Techniques (Voltage-Mode and Current-



Mode Control); Losses in Switching DC-DC Converter- Conduction Loss, Gate-Driver Switching Loss, Segmented Power FETs, Dead-Time Switching Loss.

- Week 5: Hard Switching Loss, Magnetic Loss, Relative Significance of Losses as a Function of the Load Current; Inductor Current Ripple and Output Voltage Ripple in a DC-DC Converter, Ripple Voltage versus Duty Cycle, Ripple Voltage versus Input Supply Voltage; Choosing the Inductor and Capacitor of a Buck Converter; Continuous and Discontinuous Conduction Modes Boundary Condition, Voltage Conversion Ratio in DCM; Concept of Pulse Frequency Modulation (PFM); Classification of Pulse Width Modulators -- Trailing, Leading and Dual-Edge PW Modulators; Control Techniques for DC-DC Converters; Voltage Mode Control, Small-Signal Modeling of a DC-DC Converter, Loop Gain and Stability Analysis using Continuous-Time Model.
- **Week 6 :** Compensating a Voltage-Mode-Controlled Buck Converter; Designing Type-I (Integral), Type-II (PI) and Type-III (PID) Compensators; Implementation of Compensators using Op Amp-RC and Gm-C Architectures, Finding Compensation Parameters; Design Examples with Simulation Demonstrations.
- **Week 7:** Designing Type-III Compensator using Gm-C Architecture and Design Example; Ramp Generator with Feed-Forward Line Compensation, Loop Gain Compensation via Gm-modulation; Designing a Buck Converter Power Loss Budgeting, Sizing of Power FETs, Estimation of Switching Losses and Choice of Switching Frequency, Choosing the External Passive Components (L and C); Choice of C in Relation to Factors that Limit the Load Transient Response; Inductor and Capacitor Characteristics, Reducing the Effect of Capacitor ESL.
- **Week 8 :** Designing the Gate-Driver (Gate Buffer and Non-Overlap Clock Generator), Designing the Ramp Generator in a Pulse-Width Modulator, Design Considerations of the Error Amplifier; Delays Associated with Pulse-Width Modulators; PFM/PSM for Light Load, Using PSM in CCM to Avoid Duty Cycle Saturation; DCM Operation using an NFET; Designing a Zero-Cross Detector/Comparator; Introduction to Current Mode Control; Peak, Valley and Average CMC; Sub-Harmonic Oscillations, Avoiding Current Loop Instability via Slope Compensation in a Current-Mode-Controlled Buck Converter.
- Week 9: Non-Linear Control Techniques for DC-DC Converters; Hysteretic Control Stability Issues due to Phase Shift between Inductor Current and Capacitor Voltage; Voltage-Mode versus Current-Mode Hysteretic Control, Stabilising a Voltage-Mode-Controlled Hysteretic Converter using R_esr, Relation between Hysteresis Window and Switching Frequency, Using R-C Circuit as Ripple Generator in a Current-Mode-Controlled Hysteretic Converter, Hybrid Voltage-Mode and Current-Mode Hysteretic Control, Fixed-Frequency Hysteretic Control, Effect of Loop Delay, Frequency-Regulation and Voltage-Regulation Loops in a Fixed-Frequency Hysteretic Converter; Constant ON/OFF-Time Control; Basic Concept of a Boost Converter, RHP zero in a Boost Converter.
- **Week 10 :** Introduction to the Buck-Boost Converter, Tri-Mode Buck-Boost Converter, Boundary Conditions for Mode Transition in a Tri-Mode Buck-Boost Converter, Generation of Buck and Boost Duty Cycles; Introduction to Switched-Capacitor DC-DC Converters,



Applications of SC DC-DC Converters in Open-Loop, Output Regulation in SC DC-DC Converters using Feedback Control, H-Bridge SC DC-DC Converter, Multiple Gain Settings in SC DC-DC Converters; Current-Sensing Techniques in DC-DC converters.

Week 11: Selecting the Process Node for a PMIC, Chip-Level Layout and Placement Guidelines, Board-Level Layout Guidelines, EMI Considerations; Introduction to Advanced Topics in Power Management --- Digitally-Controlled DC-DC Converters, Adaptive Compensation Techniques, Limitations of Analogue and Digital Controllers, Time-Based Control Techniques and their Drawbacks, Multi-Phase DC-DC Converters; Dynamic Voltage and Frequency Scaling (DVFS); Single-Inductor Multiple-Output (SIMO) DC-DC Converters.

Week 12: Introduction to Advanced Topics in Power Management (continued) - DC-DC Converters for LED Lighting, LCD/AMOLED Display Drivers, LED Drivers for Camera Flash, Lithium-ion Battery and its Charging Phases, Battery Charger ICs.



DC POWER TRANSMISSION SYSTEM	
Teaching Scheme:	Examination Scheme:
Theory: 03	Mid-term Test: 20* Marks
Tutorial: 00	Internal Assessment: 20* Marks
Total Credits: 3	End Term Exam: 60* Marks

Prof. Krishna S, IIT Madras Course Duration: 12 weeks

CourseOutline:

This course gives an introduction to the DC power transmission system using the conventional line commutated converters. The topics covered include a detailed analysis of the 6 pulse line commutated converter (LCC), 12 pulse LCC, capacitor commutated converter, DC link control, and design of single tuned filter.

Course Plan:

Week 1: Introduction, choice of converter configuration

Week 2: Converter configuration for pulse number equal to 6, analysis of 6 pulse LCC neglecting overlap

Week 3: Fourier series, analysis of 6 pulse LCC neglecting overlap

Week 4: 2 and 3 valve conduction mode of 6 pulse LCC

Week 5: Extinction angle, 3 and 4 valve conduction mode and 3 valve conduction mode of 6 pulse LCC

Week 6: Commutation margin angle, normalization, characteristics of 6 pulse LCC, steady state analysis of a general LCC

Week 7: 6 pulse LCC with other circuits on the AC and DC sides

Week 8: Capacitor commutated converter, 12 pulse LCC

Week 9: Mode of operation of 12 pulse LCC, purposes of transformer, applications of DC transmission, types of DC link, DC link control

Week 10: Converter control characteristics, MTDC systems, non-characteristic harmonics

Week 11: Design of single tuned filter

Week 12: Double tuned and damped filters, reactive power requirement, comparison of AC and DC transmission



HIGH POWER MULTILEVEL CONVERTERS	
Teaching Scheme:	Examination Scheme:
Theory: 3hr	Mid-term Test: 20* Marks
Tutorial:	Internal Assessment: 20* Marks
Total Credits: 3	End Term Exam: 60* Marks

Prof. Anandarup Das, IIT Delhi Course Duration: 12 weeks

CourseOutline:

The course covers different types of high power converters used in the industry for applications in HVDC, FACTS, Motor Drives, Power quality improvement. Traditional converters like NPC and emerging converters like modular multilevel converters will be covered. Operational issues and design considerations for these medium/high voltage high power converters will be covered. The course will discuss many practical issues faced in the industry while designing and operation of these converters.

Course Plan:

Week 1: (a) Half bridge, Full bridge and three phase converters, sinusoidal PWM

Week 2: (a) 3rd harmonic addition, space vector PWM

Week 3: (a) Different types of multilevel converters

(b) Cascaded H-Bridge converter – Basic operation

Week 4: (a)PWM Techniques for CHB converter

(b) Fault tolerant operation of CHB converter

Week 5: (a) Modular Multilevel converter- Topology, operation and PWM

Week 6: (a) Capacitor voltage balancing in MMC

(b) Design of components of MMC

Week 7: (a) NPC converter – Basic operation

(b) NPC (3 level) Space vector diagram

Week 8: NPC - PWM technique and midpoint balancing

Week 9: (a) Case study of High Power converters for Motor drive and HVDC application

Week 10: (a) Multi –pulse transformers

Week 11: (a) Gate Drive circuit designing, protection and condition monitoring in high power

converters

Week 12: (a) Other topologies: conclusion



FUZZY SETS, LOGIC AND SYSTEMS & APPLICATIONS	
Teaching Scheme:	Examination Scheme:
Theory: 3hr	Mid-term Test: 20* Marks
Tutorial:	Internal Assessment: 20* Marks
Total Credits: 3	End Term Exam: 60* Marks

Prof. Nishchal Kumar Verma, IIT Kanpur

Course Duration: 12 weeks

CourseOutline:

The course is designed to give a solid grounding of fundamental concepts of fuzzy logic and its applications. The level of the course is chosen to be such that all students aspiring to be a part of computational intelligence directly or indirectly in near future should get these concepts.

Course Plan:

Week 1: Introduction and Fuzzy Sets Theory

Week 2: Membership Functions

Week 3: Set Theoretic Operations

Week 4: Fuzzy Arithmetic

Week 5: Fuzzy Relations

Week 6: Fuzzy Inference Systems I

Week 7: Fuzzy Inference Systems II

Week 8: Wang and Mendel Model

Week 9: TSK Model

Week 10: Fuzzifiers and Defuzzifiers

Week 11: ANFIS Architecture

Week 12: Fuzzy Systems and Machine Learning



THE JOY OF COMPUTING USING PYTHON	
Teaching Scheme:	Examination Scheme:
Theory: 3hr	Mid-term Test: 20* Marks
Tutorial: 1hr	Internal Assessment: 20* Marks
Total Credits: 3	End Term Exam: 60* Marks

Prof.Sudarshan Iyengar, Department of Computer Science and Engineering, IIT Ropar Course Duration: 12 weeks

CourseOutline:

ThisisamostfundamentalDigitalCircuitDesigncourseforpursingamajorinVLSI. We do not deal with any Verilog coding during this course and instead discuss transistor level circuit design concepts in greatdetail.

Learning objectives of this course are:

- Characterize the key delay quantities of a standardcell
- Evaluate power dissipated in a circuit (dynamic andleakage)
- Design a circuit to perform a certain functionality with specifiedspeed
- Identify the critical path of a combinational circuit
- Convert the combinational block to pipelinedcircuit
- Calculate the maximum (worst case) operating frequency of the designed circuit

Course Plan:

Motivation for Computing

Variables and Expressions: Design your own calculator

Loops and Conditionals: Hopscotch once again Lists, Tuples and Conditionals: Let's go on a trip Abstraction Everywhere: Apps in your phone Counting Candies: Crowd to the rescue

Birthday Paradox: Find your twin

Google Translate: Speak in any Language

Currency Converter: Count your foreign trip expenses

Monte Hall: 3 doors and a twist Sorting: Arrange the books Searching: Find in seconds

Substitution Cipher: What's the secret !!

Sentiment Analysis: Analyse your Facebook data

20 questions game: I can read your mind

Permutations: Jumbled Words Spot the similarities: Dobble game

Count the words: Hundreds, Thousands or Millions. Rock, Paper and Scissor: Cheating not allowed!!

Lie detector: No lies, only TRUTH



Calculation of the Area: Don't measure.

Six degrees of separation: Meet your favourites

Image Processing: Fun with images
Tic tac toe: Let's play
Snakes and Ladders: Down the memory lane.

Recursion: Tower of Hanoi

Page Rank: How Google Works!!



Yashoda Technical Campus Satara

INTRODUCTION TO INDUSTRY 4.0 AND INDUSTRIAL INTERNET OF THINGS	
Teaching Scheme:	Examination Scheme:
Theory: 3hr	Mid-term Test: 20* Marks
Tutorial:	Internal Assessment: 20* Marks
Total Credits: 3	End Term Exam: 60* Marks

Prof. SudipMisra, IIT Kharagpur

Course Duration: 12 weeks

CourseOutline:

Industry 4.0 concerns the transformation of industrial processes through the integration of modern technologies such as sensors, communication, and computational processing. Technologies such as Cyber Physical Systems (CPS), Internet of Things (IoT), Cloud Computing, Machine Learning, and Data Analytics are considered to be the different drivers necessary for the transformation. Industrial Internet of Things (IIoT) is an application of IoT in industries to modify the various existing industrial systems. IIoT links the automation system with enterprise, planning and product lifecycle.

Course Plan:

Week 1 :Introduction: Sensing & actuation, Communication-Part I, Part II, Networking-Part I, Part II

Week 2: Industry 4.0: Globalization and Emerging Issues, The Fourth Revolution, LEAN Production Systems, Smart and Connected Business Perspective, Smart Factories

Week 3: Industry 4.0: Cyber Physical Systems and Next Generation Sensors, Collaborative Platform and Product Lifecycle Management, Augmented Reality and Virtual Reality, Artifical Intelligence, Big Data and Advanced Analysis

Week 4: Cybersecurity in Industry 4.0, Basics of Industrial IoT: Industrial Processes-Part I, Part II, Industrial Sensing & Actuation, Industrial Internet Systems.

Week 5 : IIoT-Introduction, Industrial IoT: Business Model and RefereceArchiterture: IIoT-Business Models-Part I, Part II, IIoT Reference Architecture-Part I, Part II.

Week 6: Industrial IoT- Layers: IIoT Sensing-Part I, Part II, IIoT Processing-Part I, Part II, IIoT Communication-Part I.

Week 7: Industrial IoT- Layers: IIoT Communication-Part II, Part III, IIoT Networking-Part I, Part III, Part III.

Week 8: Industrial IoT: Big Data Analytics and Software Defined Networks: IIoT Analytics - Introduction, Machine Learning and Data Science - Part I, Part II, R and Julia Programming, Data Management with Hadoop.

Week 9: Industrial IoT: Big Data Analytics and Software Defined Networks: SDN in IIoT-Part I, Part II, Data Center Networks, Industrial IoT: Security and Fog Computing: Cloud Computing in IIoT-Part I, Part II.

Week 10: Industrial IoT: Security and Fog Computing - Fog Computing in IIoT, Security in IIoT-Part I, Part II, Industrial IoT- Application Domains: Factories and Assembly Line, Food Industry.

Week 11: Industrial IoT- Application Domains: Healthcare, Power Plants, Inventory



Management & Quality Control, Plant Safety and Security (Including AR and VR safety applications), Facility Management.

Week 12: Industrial IoT- Application Domains: Oil, chemical and pharmaceutical industry, Applications of UAVs in Industries, Real case studies:

Case study - I : Milk Processing and Packaging Industries

Case study - II: Manufacturing Industries - Part I
Case study - III: Manufacturing Industries - Part II

Case study - IV : Student Projects - Part I Case study - V : Student Projects - Part II Case study - VI : Virtual Reality Lab Case study - VII : Steel Technology Lab



ENTREPRENEURSHIP ESSENTIALS	
Teaching Scheme:	Examination Scheme:
Theory: 3hr	Mid-term Test: 20* Marks
	Internal Assessment: 20* Marks
Total Credits: 3	End Term Exam: 60* Marks

Prof. Manoj Kumar Mondal, IITKharagpur

Course Duration: 12 weeks

CourseOutline:

The course provides foundational knowledge on various aspects of entrepreneurial venture creation and management during its life-cycle. It has been designed to address multidisciplinary audiences. The objective of the course is to teach key issues faced by entrepreneurs and managers at different stages of the life-cycle of an enterprise and is relevant both for aspiring entrepreneurs and for decision makers in established enterprises. Topics can be classified in some major themes such as: Making a choice to create an entrepreneurial venture, current trend of technology entrepreneurship, how to start a start-up, identifying opportunities, factors driving competitive advantages, organizational structure, basic knowledge of financial statements and project report, introductory knowledge on marketing management, human resource management, & strategic management, risk analysis, legal aspect of business, how to raise fund during life-cycle of a new ventures.

Course Plan:

Week 1: Introduction

Dhirubhai Ambani & Sofia

Myths & Realities about entrepreneurship

entrepreneurial qualities

Why start-ups fail?

Week 2: Mission, vision, entrepreneurial qualities – I

Mission, vision, entrepreneurial qualities – II

Value proposition

Business Model canvas

Business model generation

Week 3: Competitive advantage

Lean start-up -1

 $Lean\ start\text{-up}-2$

Team and early recruit

Legal forms of business

Week 4: Marketing management 1

Marketing management 2

Market research -I

Market research -II

Market research –Example

Week 5: Introduction to financial statements

Profit & Loss statement

Balance sheet



Cash flow

Example - 1

Example - 2

Cost-volume-profit & Bread-Even analysis

Capital budgeting

Week 6: Business plan-I

Business plan-II

Pitching

Go-to-market strategies

Does & Don'ts

Week 7: How to innovate

Design Thinking

Design-Driven Innovation, Systems thinking

Open innovation, TRIZ How to start a start-up?

Week 8: Government incentives for entrepreneurship (1 lecture)

Incubation, acceleration

Funding new ventures – bootstrapping, crowd sourcing, angel investors, VCs, debt financing (3), due diligence Legal aspects of business (IPR, GST, Labour law)

Week 9: Cost, volume, profit and break-even analysis

Margin of safety and degree of operating leverage

Capital budgeting for comparing projects or opportunities

Product costing Product pricing

Week 10: Funding new ventures – bootstrapping, crowd sourcing,

Angel investors, VCs, debt financing (3), and due diligence

Incubation and acceleration

Government incentives for entrepreneurship

Project cost and Financial Closure

Week 11: Dos & Donts in entrepreneurship

Growth Hacking

Growth Strategy

Legal aspects of business (IPR, GST, Labor law)

Negotiation skill

Week 12: Human Resource management in startups

Pivoting

Entrepreneurial cases

Risk assessment and analysis

Strategy management for entrepreneurial ventures

Factors driving success and failure of ventures

Concluding remarks



BTEEP803: PROJECT-II	
Teaching Scheme:	Examination Scheme:
Practical: 30hr	Continuous Assessment: 100 Marks
Total Credits: 15	End Term Exam: 150 Marks

Since Project Stage II is in continuation to Project Stage I, the students are expected to complete the total project by the end of semester VIII. After completion of project work, they are expected to submit the consolidated report including the work done in stage I and stage II.

The report shall be comprehensive and presented typed on A4 size sheets and bound. The number of copies to be submitted is number of students plus two. The assessment would be carried out by the panel of examiners for both, term work and oral examinations.



DIRECTOR Yashoda Technical Campus Satara